
UP





Ines Fiedler
Sam Hellmuth
Anne Schwarz
Ruben Stoel
Gisbert Fanselow
Caroline Féry
Manfred Krifka

Questionnaire on Information Structure (QUIS):

Reference Manual

Bibliografische Information Der Deutschen Bibliothek

Die Deutsche Bibliothek verzeichnet diese Publikation in der Deutschen Nationalbibliografie; detaillierte bibliografische Daten sind im Internet über http://dnb.ddb.de abrufbar.

ISIS issues do not appear according to strict schedule.

© Copyrights of articles remain with the authors.

Vol. 4 (2006)

Volume Authors: Stavros Skopeteas¹, Ines Fiedler²

Samantha Hellmuth¹, Anne Schwarz², Ruben Stoel¹ Gisbert Fanselow¹, Caroline Féry¹, Manfred Krifka²

¹Universität Potsdam, SFB 632

Am Neuen Palais 10, D-14469 Potsdam ²Humboldt-Universität zu Berlin, SFB 632

Sitz: Mohrenstr. 40-41

Unter den Linden 6, D-10099 Berlin

Series Editors: Shinichiro Ishihara, Michaela Schmitz

Universität Potsdam, SFB 632

Am Neuen Palais 10, 14469 Potsdam

ishihara@uni-potsdam.de

mschmitz@ling.uni-potsdam.de

Anne Schwarz

Humboldt-Universität zu Berlin, SFB 632

Sitz: Mohrenstr. 40-41

Unter den Linden 6, D-10099 Berlin

anne.schwarz@rz.hu-berlin.de

Published by Universitätsverlag Potsdam

Am Neuen Palais 10, 14469 Potsdam

Fon +49 (0) 331 977 4517 Fax +49 (0) 331 977 4625 e-mail: ubpub@uni-potsdam.de

http://info.ub.uni-potsdam.de/verlag.htm

Printed by Audiovisuelles Zentrum der Universität Potsdam

und sd:k Satz Druck GmbH Potsdam

Published 2006

ISSN 1614-4708 ISBN 3-939469-14-9 ISBN 978-3-939469-14-8

Contents

Con	ntents	iii
Mer	mbers of project D2 "Typology of information structure"	v
Cha	apter 1. Introduction	1
1	Information Structure	1
2	Grammatical Correlates of Information Structure	4
3	Structure of the Questionnaire	
4	Experimental Tasks	
5	Technicalities	11
6	Archiving	11
7	Acknowledgments	12
Cha	apter 2. General Questions	13
1	General Information	13
2	Phonology	14
3	Morphology and Syntax	
Cha	apter 3. Experimental tasks	31
1	Changes (Given/New in Intransitives and Transitives)	31
2	Giving (Given/New in Ditransitives)	36
3	Visibility (Given/New, Animacy and Type/Token Reference)	39
4	Locations (Given/New in Locative Expressions)	73
5	Sequences (Given/New/Contrast in Transitives)	77
6	Dynamic Localization (Given/New in Dynamic Loc. Descriptions)	82
7	Birthday Party (Weight and Discourse Status)	85
8	Static Localization (Macro-Planning and Given/New in Locatives).	93
9	Guiding (Presentational Utterances)	95
10	Event Cards (All New)	98
11	Anima (Focus types and Animacy)	99
12	Contrast (Contrast in pairing events)	107
13	Animal Game (Broad/Narrow Focus in NP)	111
14	Properties (Focus on Property and Possessor)	117

15	Eventives (Thetic and Categorical Utterances)	122
16	Tell a Story (Contrast in Text)	126
17	Focus Cards (Selective, Restrictive, Additive, Rejective Focus).	137
18	Who does What (Answers to Multiple Constituent Questions)	142
19	Fairy Tale (Topic and Focus in Coherent Discourse)	149
20	Map Task (Contrastive and Selective Focus in Spontaneous Dia	logue) 155
21	Drama (Contrastive Focus in Argumentation)	159
22	Events in Places (Spatial, Temporal and Complex Topics)	161
23	Path Descriptions (Topic Change in Narrative)	167
24	Groups (Partial Topic)	169
25	Connections (Bridging Topic)	174
26	Indirect (Implicational Topic)	185
27	Surprises (Subject-Topic Interrelation)	194
28	Doing (Action Given, Action Topic)	196
29	Influences (Question Priming)	201
Cha	npter 4. Translation tasks	205
1	Basic Intonational Properties	205
2	Focus Translation	209
3	Topic Translation	225
4	Quantifiers	228
Cha	npter 5. Information structure summary survey	231
1	Preliminaries	231
2	Syntax	232
3	Morphology	
4	Prosody	
5	Summary: Information structure	
Cha	npter 6. Performance of Experimental Tasks in the Field	249
1	Field sessions	249
2	Field Session Metadata	
3	Informants' Agreement	
Ref	erences	257

Members of project D2 "Typology of information structure"

Staff

Gisbert Fanselow <u>fanselow@rz.uni-potsdam.de</u>

Caroline Féry <u>caroline.fery@gmail.com</u>

Manfred Krifka <u>krifka@rz.hu-berlin.de</u>

Ines Fiedler <u>ines.fiedler@staff.hu-berlin.de</u>

Sam Hellmuth (since April 2006) <u>sam.hellmuth@rz.uni-potsdam.de</u>

Anne Schwarz <u>anne.schwarz@rz.hu-berlin.de</u>

Stavros Skopeteas <u>stavros.skopeteas@rz.uni-potsdam.de</u>

Ruben Stoel (until December 2005) r.b.stoel@let.leidenuniv.nl

Technical and scientific assistance

Anja Arnhold (until August 2005) <u>arnhold@ling.uni-potsdam.de</u>

Elizabeth Medvedovsky (until April 2006) <u>elizabeth@ling.uni-potsdam.de</u>

Katharina Moczko (since September 2005) <u>kmoczko@web.de</u>

Andreas Pankau pankau@ling.uni-potsdam.de

Fabian Schubö (since October 2005) fabian.schuboe@web.de

Bei Wang@rz.uni-potsdam.de

Sponsored by the *German Research Foundation* (DFG) as part of the SFB 632 "Information Structure" (University of Potsdam/Humboldt University Berlin).

Chapter 1. Introduction

This bulky manual contains a questionnaire for the investigation of information structure from a typological perspective. It provides a tool for the collection of natural linguistic data, both spoken and written, and, secondly, for the elaboration of grammars of information structure in genetically diverse languages.

1 Information Structure

Information structure is concerned both with 'mental states' of speakers and hearers and with linguistic means used to convey these mental states. In other words, the linguist interested in information structure (IS), deals simultaneously with formal and communicative aspects of language. The main contrasts concern 'new', 'accessible' and 'given', as well as 'topic', focus,' and 'background', though finer divisions are also used below. A focus for instance can be wide or narrow, it can be 'out of the blue', informational, contrastive, selective or corrective, etc. For Clark & Haviland (1977:3), given is "information [the speaker] believes the listener already knows and accepts as true", and *new* is "information [the speaker] believes the listener does not yet know". In a similar line of thought, Chafe (1976) speaks about 'information packaging' and considers hypotheses about the receiver's assumptions as crucial to discourse structure. These are hypotheses about the status of the referent of each linguistic expression, as represented in the mind of the receiver at the moment of utterance. Thus it is the way the information is transmitted that is crucial, rather than the lexical or propositional content of a sentence, around which grammar usually centers. Prince (1981:224) defines information structure (packaging of information) in the following way:

"The tailoring of an utterance by a sender to meet the particular assumed needs of the intended receiver. That is, information packaging in natural language reflects the sender's hypotheses about the receiver's assumptions and beliefs and strategies."

'Givenness' has been attributed a formal status by Schwarzschild (1999) who claims that a given constituent is one which is entailed by the preceding discourse. This use of givenness is of course restricted to text-givenness, as opposed to context-givenness.

'Topic' or 'given' are often used interchangeably. The reason for this interchangeability is that many authors, like Kuno (1972), Lambrecht (1994) and others, comprehend topic as a phenomenon of consciousness and saliency, in addition to acknowledging the individual function of each concept as linguistic categories. For example, the following scale of 'activation' has been widely used in the literature: an active concept is given (it is then a topic), and an inactive one is new.

Activation: knowledge vs. consciousness (Lambrecht 1994, Chafe 1976):

- active concept: one that is currently lit up, a concept in a person's focus of consciousness at a particular moment.
- semi-active (accessible) concept: one that is in a person's peripheral consciousness, background consciousness
- inactive concept: one that is in a person's long-term memory, neither focally nor peripherally active.

In the questionnaire, we regard a 'topic' as a referent which the remainder of the sentence is about (cf. Gundel 1988), possibly contrasting with other referents under dispute, and crucially followed by comment, typically containing a focus element. The topic has often been previously introduced into the discourse, but does not have to have been. We keep the notions of 'topic' and 'given' apart. We also use the notion of 'accessibility', although we are aware of the

Chapter 1 3

difficulties attached to this notion when it comes to cultural peculiarities, since what is accessible or inferable in one culture may be inaccessible in another.

'New' may be understood as the complement of 'given' and 'accessible', whereas 'focus' is the complement of 'background' and 'topic' that of 'comment'. These concepts are not excluding each other, because a given element may be focused, and a new element can appear as the topic of a sentence.

According to Rooth's alternative semantics (1985, 1992), a focused constituent is expressed with a 'focus semantic value', which is an additional semantic value, $[Mary]^f$, besides the ordinary semantic value $[Mary]^o$. The alternatives to the focus play a central role in interpreting focus semantically. In the case of a contrast, as in (1b), it is the contrasting element *Anna* from the set of possible values of x in 'x likes Sue'.

- (1) a. [Mary]_F likes Sue
 - b. No, $[ANNA]_F$ likes Sue.

(Who likes Sue?: {Bill likes Sue, Mary likes Sue, Anna likes Sue})

The focus semantic value of a sentence is a set of alternatives from which the ordinary semantic value is drawn, or a set of propositions which potentially contrast with the ordinary semantic value. It is important to note that the ordinary semantic value is always an element of the focus semantic value.

Summing up, for the sake of the present questionnaire, it is important to distinguish between the status of referents in the mental states of interlocutors, which can be new (inactive at the point of their introduction into the discourse) or given (active), and the linguistic means which serve to distinguish between focused elements (designated expression in a set of alternatives), and backgrounded elements (like anaphoric or phonetically repeated expressions), as well as between topics (serving as the main referent for the remainder of the sentence) and their comment including focal information.

2 Grammatical Correlates of Information Structure

This section reviews the grammatical means for the expression of the main information structural concepts. These means are varied: they can involve the prosody, or even the segmental phonology, the morphology and the syntax. In the case of prosody, pitch accents are used to express focus and topic, especially in intonation languages; other changes in F₀, such as boundary tones, register and tone scaling are widely used in different types of languages. In syntax, it is word order and changes in the grammatical functions of the arguments which are often used: cleft-sentences, topicalization and the like are syntactic strategies, motivated only by special information structural requirements. In morphology, particles for special kinds of focus are found in all languages. Some non-intonational languages identify narrow focus by means of special inflectional markers on the arguments themselves or on the verb. In some languages such particles have been shown to be the result of grammaticalization of auxiliaries.

The primary indicator of focus in intonation languages like English and German has repeatedly been claimed to be a falling accent, with topics being realized with a rising accent (Büring 1997, Steedman 2000, Jackendoff 1972, Selkirk 1995). A backgrounded element, that is an element which is neither a topic nor a focus, is generally deaccented (Schwarzschild 1999, Ladd 1980). Also crucial as a grammatical marker of newness vs. givenness is the use of articles: a new referent is introduced with an indefinite article and a given one with a definite article. The third factor which is often said to play a role for the marking of information structure in Germanic languages is word order. Several researchers find that the most common order is new after given (Hawkins 1994, Arnold et al. 2000, Clark & Haviland 1977).

Chapter 1 5

Jacobs (2001) identifies German constructions which usually, and prototypically, express 'topic-comment' (left dislocation, hanging topic left dislocation, free topic, I-topicalization) and identifies grammatical devices widely used in expressing this distinction. In addition, he distinguishes properties of these prototypical topic-comment constructions: separation and predication are easier to classify as grammatical devices than addressation and frame-setting; a rising accent is an important component of a topic construction, as exemplified by the notion of 'I-topicalization', where 'I' stands for intonation. Büring (1997) goes a step further, and identifies a rising tone on the topic in German (see also Jackendoff 1972 and Steedman 2000 who also associate information structural elements with their prototypical intonation for English). Frey (2000), following Rizzi (1997) and many others, relates a topic with a syntactic position. For Frey, a topic is always located in a syntactically specific position that he calls 'Topic-Phrase' and which is situated above the I-Phrase. Büring (1997) and Krifka (1999) have a semantic approach to this notion: a topic is that referent which provides a partial and disputable answer to a question. Lambrecht (1994) insists on the referentiality of 'topics' and shows that discourse referents may be either entities or (less commonly) propositions.

3 Structure of the Questionnaire

The publication of the questionnaire is divided into six chapters. After an introductory chapter, chapter 2 provides an instrument to deal with the grammar of languages to be investigated. A set of questions bearing on the phonological, morphological, syntactic and semantic structure have to be filled in by the

¹ There have been preliminary versions of this questionnaire: a first version in 2003, and a second one was released in June 2004. Both versions have circulated and served as basis for research in several languages.

researcher, who is in the ideal case a native speaker of the language. These questions lean on a long tradition of typological questionnaires such as Comrie & Smith (1977), and recent archives of typological features (Bickel & Nichols 2000, Brown et al. 2006, Corbett et al. 2006, König et al. 2006, to cite just a few). The aim of these questionnaires is to allow for cross-linguistic comparisons in terms of more or less standardized sets of grammatical properties.

Chapter 3 contains experimental tasks that are described in detail. Since they make up the main part of the research agenda, they are addressed further in the next section of this introduction. The manual contains descriptions of tests aimed at eliciting spontaneous sentences or short dialogues with specific information structural content. Different kinds of material accompany the experimental tasks: pictures, playing cards, and short films. The tasks have different forms and different functions. Some of them elicit just one sentence, while others trigger a whole dialogue.

Chapter 4 of the questionnaire contains translational tasks, i.e. sets of sentences to be translated both orally and in written form, completing the experimental tasks. The aim of this part is to provide a complete list of the different ways of expressing information structure, and in particular any strategies which may not have been used spontaneously by the informants while performing the experimental tasks. It thus provides a systematic control of the range of linguistic means used to express different information structural notions, and complements the results obtained from spontaneous production.

Elicitation through translation has largely been used in language typology, from the beginning of language comparative studies (see for instance the translation tasks of Bouquiaux & Thomas, 1987, for languages without literary tradition) up to recent typological studies (see Dahl 2000). Several viewpoints about the validity of data collected through translation in Newman & Ratcliff

Chapter 1 7

(2001) highlight the potential priming effects of the contact language on the resulting data, as well as the qualitative differences between data elicited in this way and real spontaneous communication. Nevertheless, translation remains a valuable method of eliciting data for comparative purposes, and proposals have also been made about means to restrict the methodological disadvantages (especially with respect to priming effects, see Dahl 2000).

Chapter 5 is devoted to the interpretation of the data set collected through the QUIS. It provides some hints which grammatical forms can be expected to express certain information structural categories.

The questionnaire ends with chapter 6 containing information concerning the performance of the tasks in the field, and forms for documentation of field sessions (field session metadata; informant's agreement).

4 Experimental Tasks²

The experimental tasks listed in Chapter 3 of this manual are very much inspired by psycholinguistic and sociolinguistic research, as well as by tools for linguistic fieldwork such as those developed by the Cognitive Anthropology Research Group at the MPI in Nijmegen. The tasks use non-verbal stimuli for the collection of comparable data across languages.³ Of particular importance for our aim is the absence of priming as to which module(s) of grammar (prosody, word order, morphological markers) are to be used in a particular situation.

A summary table of the experimental tasks is provided in Table 1 below.

Although not included in our questionnaire, we acknowledge the *pear stories* (Chafe 1980) that have been used for the study of information flow in narratives, as well as the *fish film* (Tomlin 1997) designed to investigate passive sentences.

The main types of tasks are:

- *Description of single situations*. This type of task is especially used for the elicitation of all new sentences through the description of pictures (see experimental task 10).
- Description of sequences of situations. A first picture, introducing a context situation, is presented to the informant, and then, in a second step, a picture showing the target situation. The informant's task is to give a short oral account of the sequence. In this setting, the discourse status of the referents in the target situation is manipulated through the choice of context situations (see experimental tasks 7, 3, 4, etc.). Similar manipulations are performed with short films instead of pictures (see experimental tasks 2, 23) and power point presentations (see experimental task 6).
- Narration (of sequential events). The informant narrates a story according
 to a picture series (in realis as well as in irrealis, see experimental tasks 1,
 16, 19).
- *Picture discrimination game*. This is a collaborative task with two informants, one person in the role of the leader and a second person in the role of the matcher. The leader describes a situation and the matcher has to choose among alternative situations presented in different stimuli following the description of the leader (see experimental task 26).
- *Questions/answers*. The informant has to answer a question about a visual stimulus (picture or short film). Context conditions are established through different types of question: *wh* questions, truth value questions, questions inducing correction, alternative questions, multiple constituent questions, etc. (see experimental tasks 1, 16, 17, 18, 16, 19, etc.).

Chapter 1 9

• *Stimuli-matching games*. In an interactive game, two informants see slightly different stimuli and perform tasks targeting the differences. Experimental task 16 uses short films and picture series which differ in one or more crucial details. Experimental task 20 is a traditional map task.

- *Instructing games*. In another type of interactive game, one informant (= leader) plays the role of an instructor, and another person (= matcher) performs a collaborative task. E.g., in experimental task 8, the leader describes a spatial configuration. The matcher is instructed to configure her/his cards according to the description.
- *Role-playing games*. In this type of task, the informants are instructed to play the role of an individual in a story presented either through pictures (see experimental tasks 1, 9, 21, 19) or through films (see experimental tasks 16, 21) and to perform some conversational task.

The design of the experimental tasks follows current standards in the factorial organization of experimental items. Each experimental task is based on a number of *conditions*, which correspond to the discourse situations that are empirically compared. These conditions are implemented in an equal number of items, such as different pictures presenting different situations, in order to reduce the possibility of the resulting generalizations being influenced by situation-specific or stimulus-specific effects.

The experimental tasks of Chapter 3 are divided into four field sessions. In this way, each informant is confronted with each experimental item only once.

Table 1: Experimental tasks (by type of task and information structure category).

		information status	focus	topic
	single situations		10 Event Cards	
	sequences	1 Changes	11 Anima	22 Events in
		2 Giving	12 Contrast	Places (C)
		3 Visibility	13 Animal Game	23 Path
		4 Locations	14 Properties	Descriptions
ons		5 Sequences		24 Groups
ripti		6 Dynamic		25 Connections
descriptions		Localization		26 Indirect
			15 Eventives (C)	19 Fairy Tale
narration			16 Tell a Story (A/B)	(A/D)
narı				
		7 Birthday Party	15 Eventives	22 Events in
			(A/B/D)	Places (A)
			16 Tell a Story (D)	27 Surprises
er			17 Focus Cards	28 Doing
question & answer			18 Who does what?	
& a			19 Fairy Tale	
stion			(A/B/C)	
dnes				
	picture			(26 Indirect)
	discrimination			
	stimuli-matching		16 Tell a Story (C)	
	instruction-giving	8 Static Localization		
	role-playing	9 Guiding	15 Eventives (A)	
			19 Fairy Tale	
sə			(B/C)20 Map Task	
games			21 Drama	

Chapter 1

5 Technicalities

• *Equipment*. All tasks are conducted orally using a good quality recorder (DAT, Minidisc, MP3).

- *Preparing the field sessions*. Questions or context sentences are provided online by the interviewer if she/he is a native speaker, or recorded before the performance of the session.
- *Duration of field sessions*. A field session takes about one hour. Obviously, the actual duration of the session depends on the individual performance and the situation (for instance, the need to translate online increases the time it takes to perform the tasks).
- *Documenting the session*. A form called "field session metadata" gives information about time, place, and informants (see Chapter 6).

6 Archiving

All collected data are gathered in a database. Part of the data are to be transcribed and annotated according to a separate annotation manual (http://www.ling.uni-potsdam.de/~goetze/sfb/guidelines.html). Annotated data is saved in XML format using the editor EXMARaLDA (see Schmidt 2004) and together with the audio files it is accessible in the database ANNIS (see http://www.sfb632.uni-potsdam.de/annis/; see Dipper et al. 2004). In ANNIS, a large (and expandable) number of annotation layers are available: information structure is the crucial part, but phonological features with special emphasis on intonation, morphological transcription, part-of-speech tagging, constituent structure, and semantic properties like animacy or quantification, are also annotated. Current typological conventions have been consulted, such as the guidelines for morphosyntactic glossing in Eurotyp (see König 1993) and LGR (see Bickel et. al. 2004) and current standards for the annotation of corpora such

as EAGLES. The results are available for the linguistic community under certain conditions of best practice, with citation and intellectual property being the main issues.

7 Acknowledgments

We have collaborated with a number of experts in the development of the various components of this manual. For the elaboration of the general questions (Chapter 2), we would like to mention Joanna Blaszczak and Stefan Hinterwimmer, and for the development of the experimental tasks (Chapter 3), Cornelia Endriss, Robin Hörnig, and Thomas Weskott. Special thanks are due to Rainer Dietrich for his suggestions concerning the design of production experiments for the investigation of information structure.

The following associate researchers to our project have contributed to the development of the questionnaire with helpful comments and practical issues from the field as well as methodological problems in specific cultures and object languages: Alain Thériault (Can. French), Bei Wang (Chinese), Caroline Menezes (Konkani), J. Diego Quesada (Teribe), Yukiko Morimoto (Japanese), Kriszian Tronka (Hungarian), Ruth Singer (Mawng), Hanneke Van Hoof (Dutch), Wolfgang Sperlich (Niue), Teng Shi Chi (Prinmi), Rusudan Asatiani (Georgian), Yannis Kostopoulos, Thanasis Georgakopoulos, and George Markopoulos (Greek), Elizabeth Medvedovsky (Amer. English).

Following artists have contributed to the development of stimuli for QUIS: Pär Wrestling (pictures in task 1: items 1-2; task 9: item 1; task 19: item 1; task 28), Paul Starzmann (pictures in task 9: items 2-4; task 16: items 5-8), Annelies Schwarz (pictures in task 15: items 3-4; task 19: item 2), Stephane Leonard & Claudio Pfeiffer (movie 'The broken vase' in task 21: item 2). All other pictures have been made with the software *Poser* (Version 5.0).

Chapter 2. General Questions

Chapter 2 contains questions about the grammatical structure of the object language. It captures the most important typological properties in phonology, morphology and syntax that may have an interaction with the ways of encoding information structure. This part of the questionnaire is filled in on the basis of the available knowledge about the grammar of the object language.

1 General Information

1.1 Language name

(1)	The language name is:	
(2)	The language code according to Ethnologue is:	
1.2	Population	
(1)	The number of native speakers is:	
	• less than 10,000	
	• between 10,000 and a million	
	• more than 1 million	
1.3	Language use	
(1)	Is the language used in schools?	yes □ no □
(2)	Is the language used in administrative communication?	yes □ no □

Questionnaire on Informa	ation Stru	ucture
Please add any relevant information as to the situations in	L	
which the language is used (e.g., if the language has a written	L	
form, if writing is broadly used by the community, etc.).		
onology		
honeme inventory		
Does the language have long consonants?	yes □	no 🗆
Does the language have long vowels?	yes □	no 🗆
Does the language have diphthongs?	yes □	no 🗆
honotactics		
Is there a distinction between major and minor syllables	yes □	no 🗆
(e.g., major syllables can have any vowel, while minor	•	
syllables only have schwa)?		
Can consonant clusters occur in the onset?	yes □	no 🗆
Can consonant clusters occur in the coda in non-word-final	yes □	no 🗆
position?		
Can consonant clusters occur in word-final position?	yes □	no 🗆
Does the language have vowel harmony?	yes □	no 🗆
Does the language have consonant harmony?	yes □	no 🗆

2.3 **Stress**

14

(3)

(1)

(2)

(3)

(1)

(2)

(3)

(4)

(5)

(6)

Phonology

2.2 Phonotactics

2.1 Phoneme inventory

yes \square no \square (1) Does the language have word stress? (If not, go to section 2.4.)

Chapter 2 15

(2)	If so, what is the stress domain, i.e., which syllable(s) can get	
	the stress?	
	initial	
	• second	
	 antepenultimate 	
	penultimate	
	ultimate	
(3)	Is stress assignment dependent on weight, i.e., if there is a	yes □ no □
	heavy syllable in the stress domain, does it get the stress?	
	(If not, go to question (6))	
(4)	If there are two heavy syllables in the stress domain, which	
	one gets the stress?	
	• first	
	• last	
(5)	If there is no heavy syllable in the stress domain, which	
	syllable gets the stress?	
	• first	
	• last	
(6)	If stress assignment is not dependent on weight, which	
	syllable is stressed by default?	
	initial	
	• second	
	antepenultimate	
	penultimate	
	ultimate	
	irregular	
(7)	Does stress change under affixation?	yes □ no □

2.4	Register		
(1)	Does the language have a (phonological) register system	yes □	no 🗆
	(e.g., two registers with different voice quality, vowel quality		
	and/or pitch)?		
(2)	If so, describe the system:		
2.5	Tone		
(1)	Does the language have lexical pitch accent (as in Japanese)?	yes □	no 🗆
(2)	Does the language have lexical tone?	yes □	no 🗆
(3)	If so, which (surface) tones occur?		
			-
(4)	What is the Tone Bearing Unit?		
	• segment	[
	• mora	[
	 syllable 	[
	• word	[
(5)	Are contour tones analyzed as combinations of level tones?	yes □	no 🗆
(6)	Does the language have toneless syllables?	yes □	no 🗆
(7)	Does the language have floating tones?	yes □	no 🗆
(8)	Does the language have downstep?	yes □	no 🗆
(9)	Does the language have tone sandhi?	ves □	no 🗆

Chapter 2 17

2.6	Intonation		
(1)	How is phonological phrasing primarily marked?		
	• break		
	 boundary tone 		
	• segmental phenomena		
	• tonal phenomena		
(2)	Does the language have intonational pitch accents?	yes □	no 🗆
(3)	If so, which pitch accents occur?		
			-
(4)	Can pitch accents occur in non-phrase-final position?	yes □	no 🗆
(5)	What is the intonation pattern of statements?		
(6)	What is the intonation pattern of yes-no questions?		
(7)	What is the intonation pattern of <i>wh</i> -questions?		
2.7	Morphophonology		
(1)	Are there any assimilation processes occurring beyond word	yes □	no 🗆
	level?		
(2)	Are there any dissimilation processes occurring beyond word	yes □	no 🗆
	level?		
(3)	Are there any metathesis processes occurring beyond word	yes □	no 🗆
	level?		
(4)	Does reduplication occur at or beyond the word level?	yes □	no 🗆

3 Morphology and Syntax

3.1	Word	classes
J.1	WULU	Classes

(1)	Indicate the word classes that are formally distinguishable in	
	the language:	
	nouns	
	verbs	
	copula	
	auxiliaries	
	adjectives	
	adverbs	
	adpositions	
	articles	
	pronouns	
	particles	
	complementizers	
	conjunctions	
	classifiers	
	(other)	
3.2	Word order	
(1)	The canonical position of subject, object, verb is:	
	SVO	
	SOV	
	VSO	
	VOS	
	OVS	
	OSV	

Chapter 2

3.3	Case			
(1)	Is there case marking?			yes □ no □
(2)	If so, specify which cases are dis	tinguished:		
(3)	Is case visible on all nominal ele	ments?		yes □ no □
(4)	If not, specify below on which	ch nominal	elements it is	3
	visible.			
3.4	Alignment			
(1)	Give an overall characterization	of the argum	ent structure:	
	nominative-accusative align	ment		
	ergative-absolutive alignme	nt		
	active-stative alignment			
(2)	Are there splits in clause structur	e?		yes □ no □
(3)	If so, then which factor determin	es the respec	ctive splits?	
		Specif	y the exact con	dition below:
	aspect			
	person			
	clause type			
	animacy			
	others			

3.5 Voice

3.5.1	Passive		
(1)	Is there a passive/active distinction?	yes □	no 🗆
(2)	Which verbs can be passivized?		
	transitive verbs		
	unergative verbs, e.g., laugh, cry, sleep, work, lie		
	unaccusative verbs, e.g., die, fall, arrive, come		
(3)	Is it possible to apply passivization with elements besides	yes □	no 🗆
	the direct object?		
(4)	If so, specify below which elements allow passivization:		
3.5.2	Antipassive		
(1)	Is there an antipassive?	yes □	no 🗆
3.5.3	Applicative		
	(non-subject is promoted to object)		
(1)	Is it possible to form an applicative through verbal affixes	yes □	no 🗆
	(e.g., Kinyarwanda <i>a-ra-som-er-a</i> 'he-T-read-APPL-IPFV')?		
(2)	If so, which elements may be promoted to direct objects?		
	instrument		
	benefactive		
	location		
3.5.4	Causative		

(the causer becomes the subject, the agent/causee becomes

the direct object of the verb)

Chap	oter 2					21
(1)	Is causativization expressed	d through:				
	affixes					
	syntactic construction	s				
3.6	Word order flexibility					
(1)	Do subjects, objects and ve	erbs appear i	n other pos	itions than	yes □ no	
	the canonical ones (cf. sect	ion 3.2, ques	stion (1))?			
(2)	Are there any restrictions	s as to whi	ch constitu	uents may		
	occur in which position?	If so, specif	y which co	onstituents		
	are possible in each positio	n:				
		only	only	only	other	
		subject	object	locative		
	sentence initial					_
	sentence final					_
	preverbal					_
	postverbal					_
						_
3.7	Noun phrase					
(1)	Is the noun an obligatory co	onstituent of	a noun phr	ase?	yes □ no	
(2)	Which lexical categories ap	pear in NPs	?			
	nouns					
	adjectives					
	numerals					
	quantifiers					
	classifiers					
	demonstratives					
	articles					

(other)	
Is a determiner obligatorily present in the NP?	yes □ no □
Which numbers are available?	
singular	
plural	
dual	
trial	
paucal	
(other)	
Does number marking occur in all nominal elements?	yes □ no □
If not, specify below which nominal elements are marked	
for number:	
Is there a number that is not morphologically marked?	yes □ no □
If so, specify which:	
Is there a contrast between count and non-count nouns?	yes □ no □
If so, how is it marked? Via:	
restrictions on quantifiers/determiners	
restrictions on plural formation	
special classifiers	
morphological marking	
agreement	
May count nouns appear in singular without determiners?	yes □ no □

Questionnaire on Information Structure

22

Chapter 2 23

(12)	If so, specify in which positions bare NPs (i.e., NPs without		
	determiners) are possible:		
	preverbal		
	postverbal		
(13)	Are bare NPs possible when the noun is modified by some		
	other element, i.e., can a noun appear without a determiner		
	when it is modified by one of the following elements?		
	adjectives		
	relative clauses		
	PPs		
	(other)		
	(other)		
(14)	Is there a distinction between definite and indefinite NPs?	yes □	no 🗆
(15)	If so, specify how it is encoded:		
(16)	Is there a separate marker (apart from definiteness markers)	ves 🗆	no 🗆
(10)	for specificity?	J ***	
(17)	What is the unmarked order within NPs?		
(17)	DET ADJ NOUN		
	DET NOUN ADJ		
	ADJ NOUN DET]
	NOUN DET ADJ		
	NOUN ADJ DET		
	ADJ DET NOUN		7
(10)			
(18)	Is it possible to change the unmarked order specified in	у С.S L	по ⊔
	(17)?		

Questionnaire on Informat	ion Stru	ıcture
Is it possible to separate the noun from the other (rest)	yes □	no 🗆
elements within the DP ("split constructions")?		
ronoun		
Which classes of pronouns are available?		
personal]
reflexive]
demonstrative]
relative]
interrogative]
expletive]
Are there separate indefinite pronouns?	yes □	no 🗆
Is there a distinction between indefinite and interrogative	yes □	no 🗆
pronouns?		
Are indefinite and interrogative pronouns morphologically	yes □	no 🗆
related to one another (e.g., interrogative pronouns are		
formed on the basis of indefinite pronouns through		
affixation)?		
Is there a distinction between obviative and proximate?	yes □	no 🗆
Are interrogative pronouns used in situ in questions?		
sometimes]
obligatorily]

3.9 Quantifier

24

(19)

(1)

(2)

(3)

(4)

(5)

(6)

3.8 Pronoun

(1)	Which kinds of quantifiers are available?	
	adverbial: local (e.g., everywhere)	
	adverbial: temporal (e.g., always, sometimes)	
	determiners ("DET-quantifiers")	

Chapt	ter 2		25
(2)	Are nouns possible complements of DET-quantifiers?	yes □	no 🗆
(3)	If so, are singular nouns allowed in such a function?	yes □	no 🗆
(4)	Can definite NPs be used as complements of DET-quantifiers?	yes □	no 🗆
(5)	If so, what is the order between Q and DET?		
	$Q \prec DET$		
	$DET \prec Q$		
(6)	Does the presence of adverbial quantifiers have an influence	yes □	no 🗆
	on the word order of the sentence?		
(7)	If so, is there a special position for quantifiers?	yes □	no 🗆
3.10	Verb		
3.10.	1Agreement		
(1)	Is there agreement between the verb and one or more	yes □	no 🗆
	arguments in the clause?		
(2)	If so, specify which element(s) the verb may agree with		
	(e.g., agent, nominative, etc.):		
(3)	Is agreement obligatory?	yes □	no 🗆
(4)	If not, is agreement influenced by the discourse status of the	yes □	no 🗆
	corresponding element? For example, the agreement affix is		
	used only for given referents, or the agreement affix is		
	deleted for focused referents, etc.		
3.10.	2Auxiliaries		
(1)	Is there a distinction between lexical and functional verbs?	yes □	no 🗆
(2)	Are there copula verbs?	yes □	no 🗆

clauses?

3.10.3	Verbal categories		
(1)	Are aspectual distinctions overtly marked on the verb?	yes □	no 🗆
(2)	If so, specify which:		
(3)	Is there an aspectual value that is not morphologically marked?	yes 🗆	no 🗆
(4)	If so, specify which:		
(5)	Are temporal distinctions marked on the verb?	yes □	no 🗆
(6)	If so, specify which:		
(7)	Is there a temporal value that is not morphologically marked?	yes □	no 🗆
(8)	If so, specify which:		
(9)	Is it possible to mark the verb according to the perspective from which a given situation/event is presented (e.g., to	•	no 🗆
	mark where the evidence comes <i>from—to</i> employ evidentiality markers)?		
3.11 St	ıbordination		
(1)	Is there a difference between the main and the subordinate clause?	yes □	no 🗆
(2)	What is the unmarked order between main and subordinate		

27 Chapter 2 main clause ≺ subordinate clause П subordinate clause ≺ main clause

Is the order in (2) obligatory? yes \square no \square (3) 3.12 Relative clauses (1) Is the nominal head of the relative clause: external? internal? (2) If it is external, what is the unmarked order? noun ≺ relative clause relative clause ≺ noun yes \square no \square (3) Is the order specified in (2) obligatory? Is it possible to use relative clauses without the governing $yes \square no \square$ (4) noun? That is, are there so-called "free relative clauses" (e.g., I like whatever you like)? If so, is there a distinction between free relative clauses and yes \square no \square (5) interrogative sentences?

3.13 Cleft sentences

(1)	Is it possible to highlight a constituent by means of a cleft yes \square	no 🗆
	sentence?	

(2) If so, which constituents may be clefted:

subjects	
direct objects	
indirect objects	
adjectives	
adverbs	
verbs	

	VPs]
(3)	Is the use of a copula obligatory in a cleft construction?	yes □	no 🗆
(4)	Is the use of an expletive pronoun in a cleft construction:		
,	not possible]
	possible/not obligatory		
	obligatory		
(5)	Are there other similar constructions, apart from cleft	yes □	no 🗆
	sentences, such as pseudo-clefts, in which the order of the		
	highlighted constituent and the relative clause is changed?		
(6)	If so, give a short description of these constructions:		
(7)	Is the same relative pronoun used in these constructions and	yes □	no 🗆
	in cleft sentences (if any)?		
3.14 F	Pro-drop		
(1)	Must all verbal arguments be obligatorily realized?	yes □	no 🗆
(2)	If not, which arguments may be not realized?		
	subjects		
	direct objects		
	indirect objects		
(3)	Does the realization of the arguments correlate with the	yes □	no 🗆
	discourse status of the respective constituents?		
(4)	If an argument is not expressed in certain discourse statuses	yes □	no 🗆
	(e.g., as background), is the absence of it obligatory?		
3.15 (Question and answer		
(1)	Must the answer to a question always be a complete	yes □	no 🗆

28

Questionnaire on Information Structure

Chapter 2 29

	sentence?	
(2)	If not, is it possible to answer with just the questioned	yes \square no \square
	constituents?	
(3)	Do the questioned constituents in the answer bear a special	yes \square no \square
	marking (e.g., special particles)?	
(4)	Is it possible to form questions for the following	
	constituents?	
	NP	
	subject	
	direct object	
	indirect object	
	verb	
	adverb	
	adjective	
	PP	
	whole sentence	

Chapter 3. Experimental tasks

Chapter 3 contains 29 experimental tasks which are based on the manipulation of discourse conditions that have an impact on the information structure of the produced sentence. This manual contains a documentation of the goals of each experimental task as well as the procedure, and the materials used. For the performance of these tasks in the field the project provides a set of "field session manuals" in which the individual tasks are distributed and randomized in order to be performed in field sessions.

1 Changes (Given/New in Intransitives and Transitives)

type of task: description of sequences of situations

participants: 1 informants

materials: 10 picture sequences

objectives: given/new in intransitives and transitives

Outline

The goal of this experimental task is to elicit different syntactic and prosodic means of marking given and new information in events with one and two involved participants. This task is an adaptation of the cards game for the elicitation of narrow focus within NPs (cf. Swerts et al. 2002), in order to elicit effects of the given/new distinction in simple sentences with transitive and intransitive verbs. The conditions are the following:

Condition A: event with one participant

all new

Condition B: event with one participant

participant=new

Condition C: event with one participant

action/state=new

Condition D: event with an agent and a patient

all new

Condition E: event with an agent and a patient

agent=new

Condition F: event with an agent and a patient

patient=new

Condition G: event with an agent and a patient

action=new

Procedure

Events that are assumed to happen subsequently are presented in sets of four pictures. The informant looks at each picture and describes what is happening. After he finishes his description, he receives the next picture.

There are two series of pictures presenting two types of events: events with one participant (Conditions A-C) and events with two participants (Conditions D-G). The first scene in each sequence induces an all new description (Conditions A and D). In the subsequent scenes one component of the event (either the action/state or one participant) is changing, inducing new information focus on the corresponding constituent.

The following instruction is used:

"You will be shown some pictures that belong together, that is, they belong to the same story. Imagine that the first scene takes place first and the next scene some time later, e.g., after five minutes. What is interesting for us are the figures and actions in the foreground of the picture – you do not need to describe details about the pictures or the individual figures. Please give just a short description of each scene."

Materials

Events are presented in sequences of four scenes. The exact conditions and their implementation in two items are presented in the following table. Note that the third picture in each sequence is identical to the other sequences of the same item, in order to allow for comparability across conditions.

sequence	condition	new	event	part1	part2	event	part1	part2
a	A	all	sit	girl		run	woman	
	В	single	sit	boy		run	boy	
	В	single	sit	woman		run	girl	
	В	single	sit	man		run	man	
b	A	all	run	woman		lay	girl	
	C	V	fall	woman		stand	girl	
	C	V	sit	woman		run	girl	
	C	V	go	woman		sit	girl	
c	D	all	kick	man	ball	push	boy	table
	Е	A	kick	boy	ball	push	woman	table
	E	A	kick	woman	ball	push	man	table
	E	A	kick	girl	ball	push	girl	table
d	D	all	kick	woman	pot	push	man	car
	F	P	kick	woman	bottle	push	man	box
	F	P	kick	woman	ball	push	man	table
	F	P	kick	woman	lamp	push	man	couch
e	D	all	pick up	woman	ball	pull	man	table
	G	V	hold	woman	ball	kick	man	table
	G	V	kick	woman	ball	push	man	table
	G	V	throw	woman	ball	pick up	man	table

Sequence a

Item 1: Woman sitting










Item 2: Girl running









Sequence b

Item 1: Woman sitting









Item 2: Girl running









Sequence c

Item 3: Woman kicking ball









Item 4: Man pushing table









Sequence d

Item 3: Woman kicking ball









Item 4: Man pushing table










Sequence e

Item 3: Woman kicking ball









Item 4: Man pushing table









Distribution in sessions (letter=sequence; number=item)

	task 1	task 2	task 3	task 4	task 5	task 6	task 7	task 8	task 9	t. 10
session 1	c1	a2	d1	b2	e1	c2	b1	d2	a1	e2
session 2	a2	d1	b2	e1	c1	b1	d2	a1	e2	c2
session 3	d1	b2	e1	c1	a2	d2	a1	e2	c2	b1
session 4	b2	e1	c1	a2	d1	a1	e2	c2	b1	d2

2 Giving (Given/New in Ditransitives)

type of task: description of sequences of situations

participants: 1 informant materials: 4 short films

objectives: given/new in ditransitives

Outline

This experimental task is devoted to ditransitives. It consists of a series of short films that are used for the elicitation of controlled narratives. These films

present a situation in which three individuals are involved under different given/new configurations:

Condition A: all new

Condition B: given agent

Condition C: given theme

Condition D: given recipient

Procedure

The instructor shows to the informant a short film twice. At the first time, the informant just watches the film. At the second time, she narrates the story while she looks at the scenes.

The following instruction is used:

"You are going to see a short film twice. At the first time, you have to watch the scenes very carefully. At the second time, you will give a short description of what is happening. Your description has to be short: just give a summary of every scene in the story. You do not need to give any details, e.g., what the people look like, etc.; just tell us briefly what is going on in each scene."

Materials

Condition A: all new

film title: "DonationAllNew.avi"

scene 1: A man gives a stick to a woman.

scene 2: The woman hits the man with the stick.

Condition B: given agent

film title: "DonationMan.avi"

scene 1: A man moves towards a tree.

scene 2: The man gives a stick to a woman.

scene 3: The woman hits the man with the stick.

Condition C: given theme

film title: "DonationStick.avi"

scene 1: A stick falls down from a tree.

scene 2: A man gives the stick to a woman.

scene 3: The woman hits the man with the stick.

Condition D: given recipient

film title: "DonationWoman.avi"

scene 1: A woman moves towards a tree.

scene 2: A man gives a stick to the woman.

scene 3: The woman hits the man with the stick.

Distribution in sessions (letters=conditions; numbers=items)

	task 1
session 1	A
session 2	В
session 3	C
session 4	D

3 Visibility (Given/New, Animacy and Type/Token Reference)

type of task: description of sequences of situations

participants: 1 informant

materials: 64 picture sequences

objectives: given/new, animacy and type/token reference

Outline

This experimental task explores the impact of givenness and animacy on clause structure. With respect to givenness, three conditions are examined: (a) the referent is new, (b) the referent is token-given, and (c) the referent is type-given (see Gundel et al. 1993). With respect to animacy, the experimental task includes conditions in which both referents are symmetric (both animate), conditions in which the agent is animate and the patient is inanimate, and conditions in which the agent is inanimate and the patient animate (see Nice and Dietrich 2003, Prat-Sala and Branigan 2000). The eight conditions are presented in the following table.

Condition A: agent = animate, new, token-identifiable

patient = animate, given

Condition B: agent = animate, new, type-identifiable

patient = animate, given

Condition C: agent = animate, new, token-identifiable

patient = inanimate, given

Condition D: agent = animate, new, type-identifiable

patient = inanimate, given

Condition E: agent = animate, given

patient = animate, new

Condition F: agent = animate, given

patient = inanimate, new

Condition G: agent = inanimate, new

patient = animate, given

Condition H: agent = inanimate, given

patient = animate, new

The expectations on the data primarily concern the choice of word order and the choice of voice, if the language allows for voice alternations. When the agent is less given than the patient (Conditions A to D, G), patient fronting (e.g., in Georgian) or passivization (e.g., in German) is often used. Conditions E-F are the control conditions that allow to measure the impact of givenness. When the agent is only type-identifiable (Conditions B and D), some languages use impersonal constructions (e.g., Greek), other languages use passivization. The animacy variable is used to explore the animate-first and animate-subject preferences in several languages.

The discourse manipulation for the elicitation of type-identifiable referents is based on a similar experiment designed by Rainer Dietrich.

Procedure

The instructor shows the first picture to the informant. The informant may give a free, unconstrained description of it. When the description of the first picture is completed, the instructor shows the second picture which is described as a subsequent scene.

The following instruction is used:

"You will be shown two pictures that belong together, that is, they belong to the same story. Imagine that the first scene takes place first and the second scene some time later, e.g., after five minutes. What is interesting for us are the figures and actions in the foreground of the picture – you do not need to describe details about the pictures or the individual figures. Please give just a short description of each scene."

Materials

Condition A: agent = animate, new, token-identifiable

patient = animate, given

Item 1: Kicking (inam. hitting)





Item 2: Pushing 1





Item 3: Hitting






Item 4: Pulling (inan. pushing)







Item 5: Lifting



Item 6: Pushing 2



Item 7: Biting (inan. hitting)



Item 8: Holding (inan. falling on)



Condition B: agent = animate, new, type-identifiable

patient = animate, given

Item 1: Kicking (inam. hitting)





Item 2: Pushing 1





Item 3: Hitting





Item 4: Pulling (inan. pushing)







Item 5: Lifting



Item 6: Pushing 2



Item 7: Biting (inan. hitting)




Item 8: Holding (inan. falling on)



Condition C: agent = animate, new, token-identifiable

patient = inanimate, given

Item 1: Kicking (inam. hitting)





Item 2: Pushing 1





Item 3: Hitting



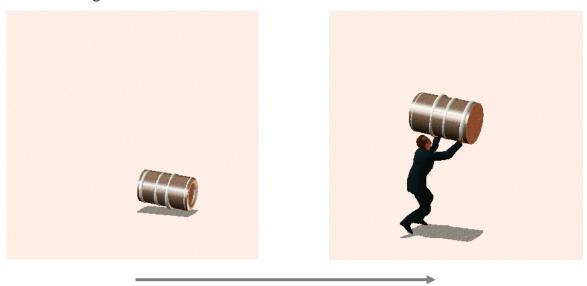


Item 4: Pulling (inan. pushing)

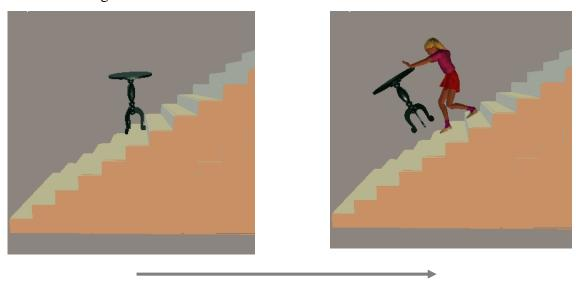





Item 5: Lifting




Item 6: Pushing 2



Item 7: Biting (inan. hitting)




Item 8: Holding (inan. falling on)



Condition D: agent = animate, new, type-identifiable patient = inanimate, given


Item 1: Kicking (inam. hitting)





Item 2: Pushing 1





Item 3: Hitting






Item 4: Pulling (inan. pushing)






Item 5: Lifting




Item 6: Pushing 2



Item 7: Biting (inan. hitting)




Item 8: Holding (inan. falling on)



Condition E: agent = animate, given

patient = animate, new

Item 1: Kicking (inam. hitting)





Item 2: Pushing 1





Item 3: Hitting






Item 4: Pulling (inan. pushing)





Item 5: Lifting





Item 6: Pushing 2






Item 7: Biting (inan. hitting)





Item 8: Holding (inan. falling on)






Condition F: agent = animate, given

patient = inanimate, new

Item 1: Kicking (inan. hitting)





Item 2: Pushing 1





Item 3: Hitting





Item 4: Pulling (inan. pushing)






Item 5: Lifting



Item 6: Pushing 2



Item 7: Biting (inan. hitting)





Item 8: Holding (inan. falling on)






Condition G: agent = inanimate, new

patient = animate, given

Item 1: Kicking (inan. hitting)





Item 2: Pushing 1





Item 3: Hitting






Item 4: Pulling (inan. pushing)






Item 5: Lifting






Item 6: Pushing 2





Item 7: Biting (inan. hitting)



Item 8: Holding (inan. falling on)



Condition H: agent = inanimate, given


patient = animate, new

Item 1: Kicking (inan. hitting)





Item 2: Pushing 1





Item 3: Hitting



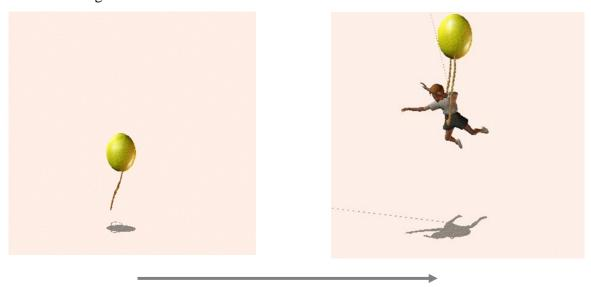


Item 4: Pulling (inan. pushing)

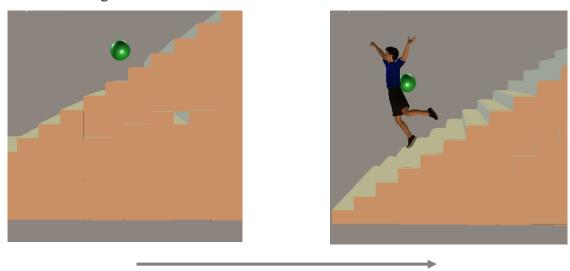





Item 5: Lifting




Item 6: Pushing 2



Item 7: Biting (inan. hitting)



Item 8: Holding (inan. falling on)



Distribution in sessions	(letter=condition	; number=item)
--------------------------	-------------------	----------------

	task 1	task 2	task 3	task 4	task 5	task 6	task 7	task 8
Session 1.1	A1	B2	C3	D4	E5	F6	G7	Н8
Session 2.1	B1	C2	D3	E4	F5	G6	H7	A8
Session 3.1	C1	D2	E3	F4	G5	H6	A7	В8
Session 4.1	D1	E2	F3	G4	H5	A6	B7	C8
Session 1.2	E1	F2	G3	H4	A5	B6	C7	D8
Session 2.2	F1	G2	H3	A4	B5	C6	D7	E8
Session 3.2	G1	H2	A3	B4	C5	D6	E7	F8
Session 4.2	H1	A2	В3	C4	D5	E6	F7	G8

4 Locations (Given/New in Locative Expressions)

type of task: description of sequences of situations

participants: 1 informant

materials: 36 picture sequences

objectives: new locatum, new relatum, new spatial relation

Outline

The aim of this experimental task is to induce means of encoding given and new information in spatial descriptions (see Klein 1991). A spatial description contains: (a) a locatum, i.e. the referent whose location in space is expressed, (b) a relatum, i.e. the referent with respect to which the locatum is located in space, and (c) a relation, i.e. the spatial relation between locatum and relatum. The conditions of this experimental task are the following:

Condition A: all new

Condition B: new locatum

Condition C: new relatum

Condition D: new relation

This experimental task has been developed in collaboration with Robin Hörnig und Thomas Weskott.

Procedure

The informant sees four pictures that present spatial relations subsequently and gives a description of each picture separately.

The following instruction is used:

"You will see a sequence of pictures in which objects are placed relative to other objects. We want you to describe each picture by indicating the placement of one of the objects relative to the other one. Every time you notice a change in the placement, please give an account of the changed arrangement."

Materials

The first picture induces an all-new description (Condition A). The subsequent three pictures induce the Conditions B-D in different orders. There are six possible orders of the four conditions.

	1 st picture	2 nd picture	3 rd picture	4 th picture
order A	all new	new locatum	new relatum	new relation
order B	all new	new locatum	new relation	new relatum
order C	all new	new relatum	new locatum	new relation
order D	all new	new relatum	new relation	new locatum
order E	all new	new relation	new locatum	new relatum
order F	all new	new relation	new relatum	new locatum

Six items are presented in the six orders above, resulting in thirty six picture sequences. In following, we give six illustrative examples:

Item 1: Stone and tree (order A)









Item 2: Well and fence (order B)









Item 3: House and tree (order C)









Item 4: Plant and stone (order D)









Item 5: Pyramid and house (order E)









Item 6: Couch and chair (order F)









D' '11 '	•	•	/1 1 1 \
Lightenhiltion	111	CACCIONC	lattare-orderer numbere-itame
Distribution	111	202210112	(letters=orders; numbers=items)
			(

	task 1	task 2	task 3	task 4	task 5	task 6
session 1	A1	B2	C3	D4	E5	F6
session 2	B1	C2	D3	E4	F5	A6
session 3	C1	D2	E3	F4	A5	B6
session 4	D1	E2	F3	A4	B5	C6
session 1.2	E1	F2	A3	B4	C5	D6
session 2.2	F1	A2	В3	C4	D5	E6

5 Sequences (Given/New/Contrast in Transitives)

type of task: description of sequences of situations

participants: 1 informant

materials: 8 picture sequences, 2 single pictures

objectives: given/new and contrast in transitive sentences

Outline

The goal of this experimental task is to elicit simple transitive expressions in different information structural conditions. Conditions A to D elicit a sequential description of two pictures which constitute a short narrative. The picture sequences in Conditions A-B provide different given/new constellations of the same event, while those of Conditions C-D are contrastive. Condition E contains simple descriptions of pictures in which everything is new.

Condition A: given agent, new patient

Condition B: new agent, given patient

Condition C: agent in contrast, given patient

Condition D: given agent, patient in contrast

Condition E: new agent, new patient

Procedure

Condition A-D:

The instructor shows the first picture to the informant. The informant may give a free, unconstrained description of it. When the description of the first picture is completed, the instructor shows the second picture which is described as a subsequent scene.

"You will be shown two pictures that belong together, that is, they belong to the same story. Imagine that the first scene takes place first and the second scene some time later, e.g., after five minutes. What is interesting for us are the figures and actions in the foreground of the picture — you do not need to describe details about the pictures or the individual figures. Please give just a short description of each scene."

Condition E:

The instructor shows a single picture to the informant and asks:

"What is going on in this scene?"

Materials

Condition A: given agent, new patient


Item 1: Man carrying chair





Item 2: Woman hitting cow





Condition B: new agent, given patient


Item 1: Man carrying chair





Item 2: Woman hitting cow






Condition C: agent in contrast, given patient


Item 1: Man carrying chair





Item 2: Woman hitting cow





Condition D: given agent, patient in contrast


Item 1: Man carrying chair





Item 2: Woman hitting cow






Condition E: new agent, new patient

Item 1: Man carrying chair



Item 2: Woman hitting cow



D: 4	.	/1-44 1:4:	
Distribution in	i sessions	(letters=conditions;	numbers=items)

	task 1	task 2	task 3	task 4	task 5
session 1	E4	A1	B2	C3	D4
session 2	E1	A2	B3	C4	D1
session 3	E2	A3	B4	C1	D2
session 4	E3	A4	B1	C2	D3

6 Dynamic Localization (Given/New in Dynamic Loc. Descriptions)

type of task: description of sequences of situations

participants: 1 informant

materials: 1 power point presentation

objectives: given/new in spatial descriptions

Outline

The aim of this task is to show the impact of given/new asymmetries on the formation of spatial descriptions (see Klein 1991). The informant describes a sequence of spatial situations that are presented through a power point presentation. The entities used in these presentations are inherently symmetrical (several animals). The following conditions are used in the sequences:

Condition A: entity e_1 and entity e_2 are new

location of entity e₁ and location of entity e₂ are new

Condition B: entity e_1 is given and entity e_2 is new

location of entity e₁ is given and location of entity e₂ is new

Condition C: entity e_1 is given and entity e_2 is previously (but not

immediately mentioned)

location of entity e_1 is given and location of entity e_2 is new

Condition D: entity e_1 and entity e_2 are given

location of entity e₁ is given and location of entity e₂ is new

The impact of the given/new asymmetry is potentially observed at several layers of linguistic structure: it determines the choice of subject and prepositional object in the spatial description, in some languages influences the word order (given first), and in some languages influences the prosodic realization of the sentence (e.g., deaccentuation of given information) (Clark & Haviland 1977, Ladd 1996). This experimental task was designed by Robin Hörnig and Caroline Féry.

Procedure

The informant sees a power point presentation in which animal cards appear in different positions. He describes what happens.

The following instruction is used:

"You will see a presentation in which different animals appear in several places in relation to other animals. The different positions appear one after the other, and your task is to describe them. Every time you see a change in the presentation, you have to give an accurate description of what changes in the picture and exactly at which place in relation to the other animals. I will not tell you if your description is accurate or not, because you have to use your own expressions. But if you are not satisfied with your descriptions, please feel free to correct yourself. It is also important that you express yourself in a natural way, so try to be spontaneous!"

Material

Item 1= file "OLdynamic.ppt"

(1)	crocodile	gorilla		
(2)	crocodile	gorilla	horse	

(12) leopard horse

Distribution in sessions (numbers=items)

	task 1
session 1	1
session 2	1
session 3	1
session 4	1

7 Birthday Party (Weight and Discourse Status)

type of task: question/answer

participants: 2 informants

materials: 24 picture pairs

objectives: weight and discourse status

Outline

The aim of this task is to determine the influence of discourse status and grammatical complexity on constituent order in Dative Alternation, using 'give' as the verb. The task is adapted from Arnold et al. (2000).

The conditions are the following:

Condition A: given agent, new light theme

Condition B: given agent, new heavy theme

Condition C: new agent, given light theme

Condition D: new agent, given heavy theme

Procedure

Informant A receives a card, which contain three objects, three animals and arrows that indicate which object is to be given to which animal. Informant B also receives a card, that contains either the corresponding objects or the

corresponding animals. He is instructed to ask his partner in order to gain the missing information (he has to ask about all three objects). For example, if informant B's card shows a picture of three monkeys, he would ask 'What about the red monkey, the yellow monkey, and the blue monkey?'. Informant A is instructed to reply to this question using the information in his card.

The following instructions are used:

(To both informants:) "A birthday party! Our three animal friends will each get a present. But who gets what?"

(To informant A): "Please answer the question of the second informant. You must tell him what to give to whom."

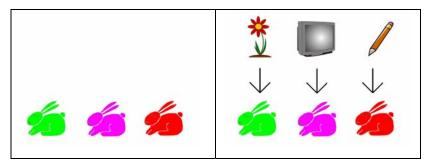
(To informant B): "It is your task to give the presents to our three animal friends. But you don't know yet who gets what. You will see a card which shows either three animals or three objects. You must ask the director for instructions. You must ask about all three animals or all three objects at the same time!"

Materials

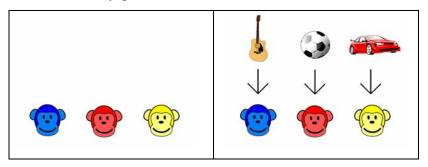
Note that the cards come in pairs: card A (on the left side) is for informant B, and card B (on the right side) for informant A.

Condition A: given agent, new light theme

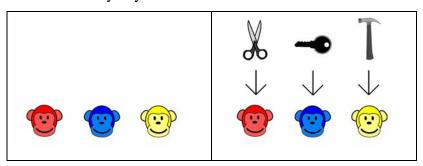




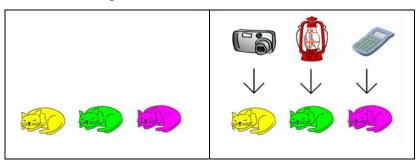
Item 2: Monkey/guitar



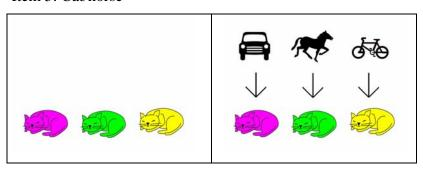
Item 3: Monkey/key



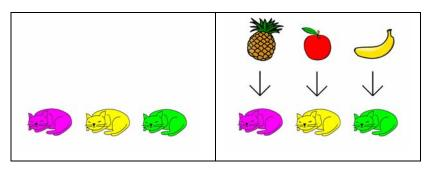
Item 4: Cat/lamp



Item 5: Cat/horse

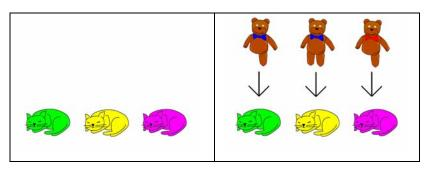


Item 6: Cat/banana

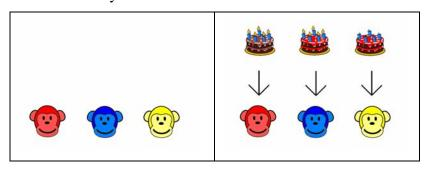


Condition B: given agent, new heavy theme

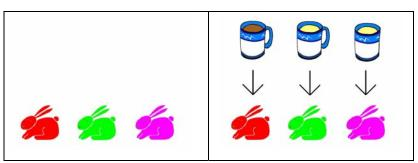
Item 7: Cat/bear



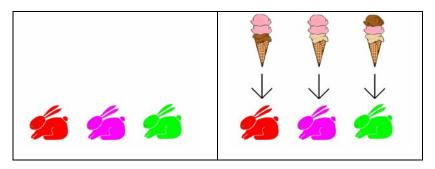
Item 8: Monkey/cake



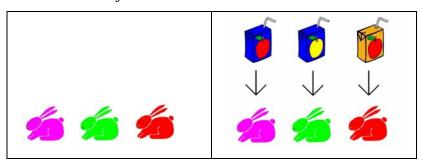
Item 9: Rabbit/coffee



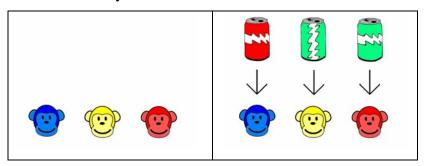
Item 10: Rabbit/ice



Item 11: Rabbit/juice

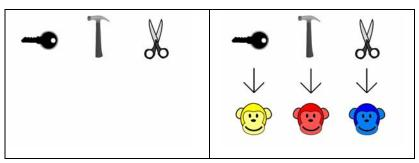


Item 12: Monkey/coke



Condition C: new agent, given light theme

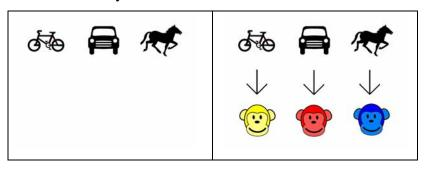
Item 13: Monkey/key




Item 14: Rabbit/lamp



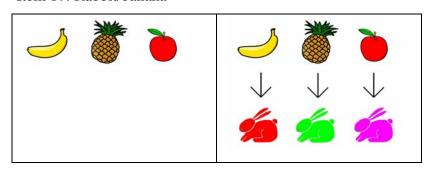
Item 15: Monkey/horse



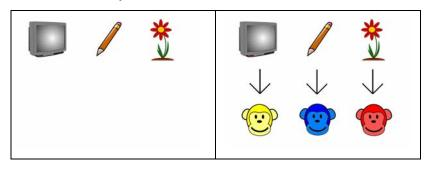
Item 16: Rabbit/guitar



Item 17: Rabbit/banana



Item 18: Monkey/flower

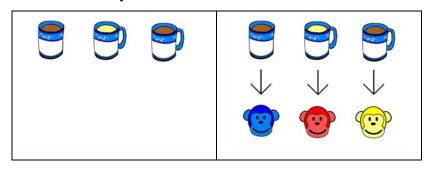


Condition D: new agent, given heavy theme

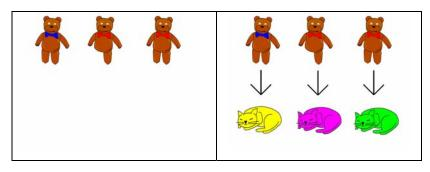
Item 19: Cat/cake



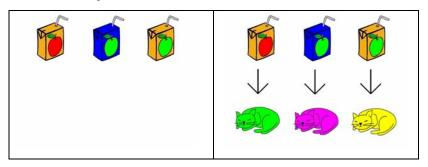
Item 20: Monkey/coffee



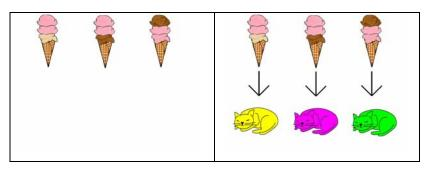
Item 21: Cat/bear



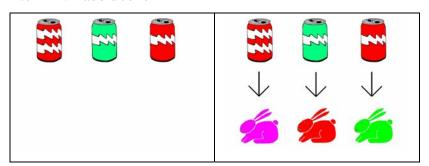
Item 22: Cat/juice



Item 23: Cat/ice



Item 24: Rabbit/coke



Distribution	in	sessions	(letter=condition; number=item)
Distribution		DUBBIOLIB	(ietter comantion, maniet item)

	task 1	task 2	task 3	task 4	task 5	task 6
session 1	B11	A3	D19	D20	A4	C17
session 2	C18	B10	A5	C16	D21	B12
session 3	A6	B8	D22	B9	C13	C14
session 4	D24	C15	B7	A2	D23	A1

8 Static Localization (Macro-Planning and Given/New in Locatives)

type of task: instructing game

participants: 2 informants

materials: 2 power point slides, 10 animal cards

objectives: macro-planning and given/new in locatives

Outline

The aim of this experimental task is to observe (a) the macro-planning of a complex task containing several spatial descriptions and (b) the impact of givenness on the form of the elicited spatial descriptions. In the task, the speaker chooses his own strategy to describe the spatial arrangement of 10 cards. This experimental task was designed by Robin Hörnig und Caroline Féry.

Procedure

Informant A sees a static power point presentation in which animal cards are arranged in space. A second informant is given the cards shown in the presentation, but he does not see the presentation. The task of informant A is to give an accurate description of the arrangement in the presentation, so that informant B can reconstruct the same arrangement with his cards on a table. After each description informant A may check what informant B has done and may correct him if necessary.

The following instruction is used:

"Informant A will see a presentation in which 10 animal cards are arranged in the space. Informant B is not allowed to see the screen, but has 10 animal cards which are identical to the ones in the computer presentation. A has to give a description of what he sees on the screen and B has to repeat this arrangement with his own cards. Questions are allowed if something is not clear. But: The performance of A will be a successful one if A manages to give such an exact description that B can arrange the cards correctly without needing any further information. At the end of the task A may check B's arrangement and see if it is identical to that on the screen. We will play this game twice, each time with a different arrangement of the same figures."

Material

Use file "OLstatic.ppt"; For informant B, please cut out the corresponding cards in the picture set.

(1)			lion		
			horse		
	gorilla	pig	zebra	bear	dog
	cow		crocodile		
	leopard				

(2)		horse		lion	
	crocodile	bear	dog	pig	
		gorilla		zebra	leopard
	·		•	cow	

Distribution in sessions (numbers=items)

	task 1	task 2
session 1	1	2
session 2	2	1
session 3	1	2
session 4	2	1

9 Guiding (Presentational Utterances)

type of task: role-playing game

participants: 1 informant

materials: 4 picture sequences

objectives: presentational sentences

Outline

This task explores the "presentational" subtype of thetic sentences by which entities or situations are introduced into a discourse world (Lambrecht 1988a, Lambrecht 1988b). The entities and situations tested here by several guidance tasks are of different semantic types and vary to elicit as many presentational formulas as possible.

Procedure

The informant imagines a particular guidance task:

Item 1: Blind grandmother

She is accompanying her blind grandmother on her walk to town. They pass by certain places which are shown to her in pictures by the instructor. She tells her grandmother what she finds important to communicate.

Item 2: Family members

She is having a friend over for a visit. She is showing her around the house introducing the family members which are displayed on pictures presented by the instructor.

Item 3: Tourist guide

She is showing her home town to some friends from out of town. She and her friends are taking a walk through town, so the friends get to see some of the sights. The instructor displays pictures which show some of these sights. The informant presents the places the pictures show to her friends.

Item 4: Work place

She is working at a hospital, and a friend is visiting her at work. The friend is interested to see her work place and to meet her colleagues. The instructor shows pictures which indicate what the friend gets to see during the visit. The informant introduces her co-workers and their duties to her friend.

The situations for each item are displayed in three pictures. The pictures are shown and taken away one after the other.

The instruction is as follows:

"Please imagine that you have to guide your blind grandmother to town / your friend through your home / your friends through your town / your friend at your work place. I will show you pictures indicating where you are passing. Please tell her/them what you find necessary and appropriate."

Materials

Item 1: Blind grandmother









Item 2: Family members








Item 3: Tourist guide








Item 4: Work place







Distribution in sessions (numbers=items)

	task 1
session 1	1
session 2	2
session 3	3
session 4	4

10 Event Cards (All New)

type of task: description of single situation

participants: 1 informant materials: 12 pictures

objectives: all new

Outline

It is known that languages vary in the expression of event sentences, that is, sentence-focus or all-new sentences (Lambrecht 1994). This simple task elicits event sentences through the description of pictures.

Procedure

The instructor shows a card to the informant and asks a question. The following instruction is used:

"You will see a picture and hear a question about this picture. Please give a spontaneous reply to this question."

Materials

Item 1: House on fire

Item 2: Man cutting tree

Item 3: Boy at computer

Item 4: Swimming cat

Item 5: Volcano erupting

Item 6: Man diving into water

Item 7: Sleeping baby

Item 8: Mother reads a book for the child

Item 9: Woman riding horse

Item 10: Man playing a trumpet

Item 11: Man and woman kiss each other

Item 12: People on strike

Distribution in sessions (numbers=questions)

	task 1	task 2	task 3
session 1	1	2	3
session 2	4	5	6
session 3	7	8	9
session 4	10	11	12

11 Anima (Focus types and Animacy)

type of task: question/answer

participants: 1 informant

materials: 4 four picture sheets.

objectives: focus types, animacy

Outline

This experimental task compares the expression of different focus types induced by different questions (following Dik 1981, 1997). Three factors are manipulated through the form of the question and the expected answer.

The first factor is the focused constituent:

Condition A: focused agent

Condition P: focused patient

The second factor covers several types of focus (according to the classification by Simon Dik):

Condition F: confirmative focus

Condition M: completive focus

Condition S: selective focus

Condition R: corrective focus

The third factor is the animacy of the patient. This factor is assumed to have an impact to the word order (animate first), and to pronominalization and ellipsis (animates are more likely to be pronominalized or elided than inanimates).

Condition N: animate patient

Condition I: inanimate patient

Procedure

The instructor gives a sheet with 4 pictures to the informant. The informant observes the pictures. After 30 seconds the instructor takes the pictures back and asks the informant four questions (one question per picture).

The following instruction is used:

"We are going to do a memory test. You may look at these pictures for 30 seconds. After this very short time, I will take the pictures back, and I will ask you about different details in them. Please try to answer my questions in full sentences, and not in short answers, e.g., "yes", "no", "the boy", etc."

Materials

Sheet 1: Woman hitting man, girl hitting boy, man kicking chair, man pushing car



Sheet 2: Man pulling woman, woman hitting tree, man pushing man, man carrying pot



Sheet 3: Man looking at girl, man carrying girl, man pulling table, man cutting melon



Sheet 4: Man looking at lamp, man kicking man, girl hitting car, man killing man



Sheet 1, questions for session 1

(1) There, where the blue sky is: Is <u>a woman</u> hitting the man?

(2) In the room: Is the man kicking <u>a table</u>?

(3) In the garden: Is the girl hitting <u>a girl or a boy</u>?

(4) In front of the well: Who is pushing the car?

Sheet 1, questions for session 2

(5) There, where the blue sky is: Is <u>a man or a woman</u> hitting the man?

(6) In the room: What is the man kicking?

(7) In the garden: Is the girl hitting <u>a girl</u>?

(8) In front of the well: Is <u>a man</u> pushing the car?

Sheet 1, questions for session 3

(9) There, where the blue sky is: Is a man hitting the man?

(10) In the room: Is the man kicking a chair?

(11) In the garden: Whom is the girl hitting?

(12) In front of the well: Is a man or a woman pushing the car?

Sheet 1, questions for session 4

(13) There, where the blue sky is: Who is hitting the man?

(14) In the room: Is the man kicking <u>a chair or a table</u>?

(15) In the garden: Is the girl hitting <u>a boy</u>?

(16) In front of the well: Is <u>a woman</u> pushing the car?

Sheet 2, questions for session 1

(17) There, where the blue sky is: What is the woman hitting?

(18) In front of the well: Is <u>a man</u> pushing the man?

(19) In front of the bridge: Is <u>a man or a woman</u> carrying the pot?

(20) In front of the blue wall: Whom is the man pulling?

Sheet 2, questions for session 2

(21) There, where the blue sky is: Is the woman hitting a tree?

(22) In front of the well: Is a man or a woman pushing the man?

(23) In front of the bridge: Is a woman carrying the pot?

(24) In front of the blue wall: Is the man pulling <u>a woman</u>?

Sheet 2, questions for session 3

(25) There, where the blue sky is: Is the woman hitting <u>a tree or a flower?</u>

(26) In front of the well: Is <u>a woman</u> pushing the man?

(27) In front of the bridge: Who is carrying the pot?

(28) In front of the blue wall: Is the man pulling <u>a woman or a man?</u>

Sheet 2, questions for session 4

(29) There, where the blue sky is: Is the woman hitting <u>a flower</u>?

(30) In front of the well: Who is pushing the man?

(31) In front of the bridge: Is <u>a man</u> carrying the pot?

(32) In front of the blue wall: Is the man pulling <u>a man</u>?

Sheet 3, questions for session 1

(33) There, where the cloudy sky is: Who is looking at the girl?

(34) In front of the bridge: Is the man carrying <u>a girl</u>?

(35) In front of the blue wall: Is the man pulling <u>a table or a chair</u>?

(36) Inside the house: Is <u>a woman</u> cutting the watermelon?

Sheet 3, questions for session 2

(37) There, where the cloudy sky is: Is <u>a man</u> looking at the girl?

(38) In front of the bridge: Is the man carrying <u>a girl or a boy</u>?

(39) In front of the blue wall: Is the man pulling <u>a chair</u>?

(40) Inside the house: Who is cutting the watermelon?

Sheet 3, questions for session 3

(41) There, where the cloudy sky is: Is a man or a woman looking at the

girl?

(42) In front of the bridge: Is the man carrying <u>a boy</u>?

(43) In front of the blue wall: What is the man pulling?

(44) Inside the house: Is <u>a man</u> cutting the watermelon?

Sheet 3, questions for session 4

(45) There, where the cloudy sky is: Is <u>a woman</u> looking at the girl?

(46) In front of the bridge: What is the man carrying?

(47) In front of the blue wall: Is the man pulling a table?

(48) Inside the house: Is <u>a man or a woman</u> cutting the

watermelon?

Sheet 4, questions for session 1

(49) There, where the cloudy sky is: Who is looking at the lamp?

(50) In the room with the green doors: Is the man kicking a man?

(51) In front of the fence: Is the girl hitting <u>a tree or a car</u>?

(52) Inside the stone house: Is <u>a woman</u> killing the man?

Sheet 4, questions for session 2

(53) There, where the cloudy sky is: Is <u>a man</u> looking at the lamp?

(54) In the room with the green doors: Is the man kicking a woman or a man?

(55) In front of the fence: Is the girl hitting <u>a tree</u>?

(56) Inside the stone house: Who is killing the man?

Sheet 4, questions for session 3

(57) There, where the cloudy sky is: Is a man or a woman looking at the

lamp?

(58) In the room with the green doors: Is the man kicking a woman?

(59) In front of the fence: What is the girl hitting?

(60) Inside the stone house: Is <u>a man</u> killing the man?

Sheet 4, questions for session

(61) There, where the cloudy sky is: Is a woman looking at the lamp?

(62) In the room with the green doors: Whom is the man kicking?

(63) In front of the fence: Is the girl hitting <u>a car</u>?

(64) Inside the stone house: Is <u>a man or a woman</u> killing the man?

Distribution in sessions (1=confirmation, 2=selection, 3=correction, 4=completion; A=symmetric.agent, B=symmetric.patient, C=asymmetric.agent, D=asymmetric.patient)

	Sheet 1 Sheet 2				Sheet 3			Sheet 4								
session 1	1A	2B	3C	4D	2A	3B	4C	1D	3A	4B	1C	2D	4A	1B	2C	3D
session 2	2B	3C	4D	1A	3B	4C	1D	2A	4B	1C	2D	3A	1B	2C	3D	4A
session 3	3C	4D	1A	2B	4C	1D	2A	3B	1C	2D	3A	4B	2C	3D	4A	1B
session 4	4D	1A	2B	3C	1D	2A	3B	4C	2D	3A	4B	1C	3D	4A	1B	2C

12 Contrast (Contrast in pairing events)

type of task: description of sequences of situations

participants: 1 informant

materials: 4 picture sequences, 2 single pictures

objectives: contrast in pair-lists

Outline

The goal of this experimental task is to elicit descriptions of pairing events in different discourse conditions established in a short narrative. The results of this experimental task may be compared to the results of experimental task 18 "Who does what?", in which the same structures are elicited through questions. The conditions are the following:

Condition A: pairing event, given agent

Condition B: pairing event, given patient

Condition C: pairing event, all new

Procedure

Conditions A-B: The instructor shows the first picture to the informant. The informant may give a free, unconstrained description of it.

When the description of the first picture is completed, the

instructor shows the second picture which is described as a subsequent scene.

"You will be shown two pictures that belong together, that is, they belong to the same story. Imagine that the first scene takes place first and the second scene some time later, e.g., after five minutes. What is interesting for us are the figures and actions in the foreground of the picture – you do not need to describe details about the pictures or the individual figures. Please give just a short description of each scene."

Condition C:

The instructor shows a single picture to the informant and asks:


"What is going on in this scene?"

Chapter 3 109

Materials

Condition A: pair-list, given agent

Item 1: Dog biting girl, cat biting boy





Item 2: Woman on bike, man on horse





Condition B: pair-list, given patient

Item 1: Dog biting girl, cat biting boy





Item 2: Woman on bike, man on horse





Condition C: pair-list, all new

Item 1: Dog biting girl, cat biting boy



Item 2: woman on bike, man on horse



Distribution in sessions (letters=conditions; numbers=items)

	task 1	task 2
session 1	C1	
session 2	B1	C2
session 3	A1	B2
session 4	A2	

13 Animal Game (Broad/Narrow Focus in NP)

type of task: description of sequences of situations

participants: 1 informant (Condition A)

2 informants (Condition B)

materials: 8 picture sets

objectives: broad and narrow focus in NP

Outline

This task examines +/- contrastive heads and modifiers within noun phrases. More specifically, the accentual patterns of the language are investigated, that is, the relation between narrow focus and accent placement within a noun phrase. The experimental task is based on the description of picture sequences (cf. Swerts et al. 2002). Each picture sequence is designed to manipulate the discourse status of a referent (an animal) and of one or two of its properties (color, size, color and number, color and size).

The description of the pictures is elicited with two different procedures that correspond to two different textual modalities (monologue/dialogue):

Condition A: monologue

Condition B: dialogue

Procedure

Condition A: The informant receives a card set consisting of twelve cards.

The cards should be in the order given below. The informant

must describe the cards one by one.

"You will see a number of different animals. Please describe

what you see on each card in a succinct way; you do not need

to use a full sentence."

Condition B: The card set is divided between the two informants. The

cards should be in the order given below. The first informant

receives cards 1, 3, 5, etc., and the second informant cards 2, 4, 6, etc. The informants take turns describing the cards.


"Each of you has a number of different animals. Please take turns and describe only one picture each time. Describe what you see on each card in a succinct way; you do not need to use a full sentence."

(Note for the instructor: Take care that the informants do not use a 'list intonation', in which every item ends in a high tone (as when listing a large number of items).

Materials


Sequence 1: Animals and colors

picture	property 1	property 2	referent
big red horse	new	new	new
big blue horse	given	new	given
big blue bird	given	given	new
big yellow fish	given	new	new
big red fish	given	new	given
big red dog	given	given	new
big blue dog	given	new	given
big yellow dog	given	new	given
big red bird	given	new	new
big yellow bird	given	new	given
big green bird	given	new	given
big green fish	given	given	new



Sequence 2: Animals and sizes


picture	property 1	property 2	referent
big red horse	new	new	new
small red horse	new	given	given
small red bird	given	given	new
big red bird	new	given	given
small red fish	new	given	new
big red dog	new	given	new
big red duck	given	given	new
small red duck	new	given	given
small red frog	given	given	new
big red frog	new	given	given
big red fish	given	given	new
small red dog	new	given	new



Chapter 3 115


Sequence 3: Animals, colors, and numbers

picture	property 1	property 2	referent
one red horse	new	new	new
two red horses	new	given	given
two green horses	given	new	given
two yellow dogs	given	new	new
four yellow dogs	new	given	given
two red dogs	new	new	given
two red birds	given	given	new
three red birds	new	given	given
three green birds	given	new	given
three green fishes	given	given	new
one green fish	new	given	given
four green fishes	new	given	given



Sequence 4: Animals, colors, and sizes

picture	property 1	property 2	referent
small green horse	new	new	new
big green horse	new	given	given
big red horse	given	new	given
big yellow fish	given	new	new
small yellow fish	new	given	given
big green fish	new	new	given
small yellow dog	new	new	new
small red dog	given	new	given
big red dog	new	given	given
big green dog	given	new	given
big green bird	given	given	new
big red bird	given	new	given



Distribution in sessions (letters=conditions; numbers=items)

	task 1
session 1	B1
session 2	A2
session 3	В3
session 4	A4

14 Properties (Focus on Property and Possessor)

type of task: question/answer

participants: 1 informant

materials: 16 pictures, 32 questions

objectives: focus within NP

Outline

The aim of this task is the elicitation of focus on parts of NP-constituents. Two types of complex NPs are considered:

- Conditions A-D: possessive complex NPs containing a possessor and a possessum.
- Conditions E-H: property assigning NPs containing an exponent of property (e.g., an adjective) and the nominal head.

The conditions include two focus types (confirmation focus – corrective focus) that occur either on the head or on the dependent of the complex NP. The resulting conditions are the following (the focused constituent of the question is underlined):

Condition A: possessum: confirmation focus

Is the dog biting the boy's [trousers]_{FOC}?

Yes, it's biting the boy's [trousers]_{FOC}.

Condition B: possessum: corrective focus

Is the dog biting the boy's [hand]_{FOC}?

No, it's biting the boy's [trousers]_{FOC}.

Condition C: possessor: confirmation focus

Is the dog biting the [boy's]_{FOC} trousers?

Yes, it's biting the [boy's]_{FOC} trousers.

Condition D: possessor: corrective focus

Is the dog biting the [girl's]_{FOC} trousers?

No, it's biting the [boy's]_{FOC} trousers.

Condition E: referent: confirmation focus

Is the boy taking the black [spade]_{FOC}?

Yes, the boy's taking the black [spade]_{FOC}.

Condition F: referent: corrective focus

Is the boy taking the black [bucket]_{FOC}?

No, the boy's taking the black [spade]_{FOC}.

Condition G: property: confirmation focus

Is the boy taking the [black]_{FOC} spade?

Yes, the boy's taking the [black]_{FOC} spade.

Condition H: property: corrective focus

Is the boy taking the [white]_{FOC} spade?

No, the boy's taking the [black]_{FOC} spade.

Procedure


The instructor shows the picture to the informant and asks a question which focuses either on the possessor/property exponent or on the possessum/referent that is identified by the property.

The following instruction is used:

"You will see a picture and hear a question about this picture. Please give a spontaneous reply to this question."

Materials

Item 1: Fat boy's shoulders



Item 3: Woman's hand



Item 5: Fat and thin



Item 2: Boy's trousers



Item 4: Girl's head



Item 6: Black and white



Item 7: Big and small



Item 8: Old and young



(Cond	1 t 10	n A	:]	po	sse	SSU	ım	, c	ont	1rr	na	t 10	n	10	oct	IS
		_	_						_	•	_			_				_

(1)	Is the girl	sitting on	the fat b	oy's <u>s</u> l	houlders?	(Item 1)
-----	-------------	------------	-----------	-----------------	-----------	----------

(2) Is the dog biting the boy's <u>trousers</u>? (Item 2)

(3) Is the child holding the woman's <u>hand</u>? (Item 3)

(4) Is the bird sitting on the girl's <u>head</u>? (Item 4)

Condition B: possessum, corrective focus

(5)	Is the girl sitting on the fat boy's <u>head</u> ?	(Item 1)
-----	----------------------------------------------------	----------

(6) Is the dog biting the boy's <u>hand</u>? (Item 2)

(7) Is the child holding the woman's \underline{leg} ? (Item 3)

(8) Is the bird sitting on the girl's <u>shoulder</u>? (Item 4)

Condition C: possessor, confirmation focus

(9)	Is the girl sitting on the <u>fa</u>	<u>it boy's</u> shoulders?	(Item 1)
-----	--------------------------------------	----------------------------	----------

(10) Is the dog biting the <u>boy's</u> trousers? (Item 2)

(11) Is the child holding the <u>woman's</u> hand? (Item 3)

(12) Is the bird sitting on the girl's head? (Item 4)

Condi	tion D: possessor, corrective focus	
(13)	Is the girl sitting on the <u>thin boy's</u> shoulders?	(Item 1)
(14)	Is the dog biting the woman's trousers?	(Item 2)
(15)	Is the child holding the man's hand?	(Item 3)
(16)	Is the bird sitting on the <u>man's</u> head?	(Item 4)
Condi	tion E: referent, confirmation focus	
(17)	Is the cat sitting in front of the fat <u>man</u> ?	(Item 5)
(18)	Is the boy taking the black <u>spade</u> ?	(Item 6)
(19)	Is the girl taking the big glass?	(Item 7)
(20)	Is the bird sitting on the young man?	(Item 8)
Condi	tion F: referent, corrective focus	
(21)	Is the cat sitting in front of the fat woman?	(Item 5)
(22)	Is the boy taking the black <u>bucket</u> ?	(Item 6)
(23)	Is the girl taking the big bottle?	(Item 7)
(24)	Is the bird sitting on the young woman?	(Item 8)
Condi	tion G: property, confirmation focus	
(25)	Is the cat sitting in front of the <u>fat</u> man?	(Item 5)
(26)	Is the boy taking the <u>black</u> spade?	(Item 6)
(27)	Is the girl taking the <u>big</u> glass?	(Item 7)
(28)	Is the bird sitting on the <u>young</u> man?	(Item 8)
Condi	tion H: property, corrective focus	
(29)	Is the cat sitting in front of the thin man?	(Item 5)
(30)	Is the boy taking the white spade?	(Item 6)
(31)	Is the girl taking the <u>little</u> glass?	(Item 7)

(32) Is the bird sitting on the <u>old</u> man?

(Item 8)

Distribution in sessions (letter=condition; number=item)

	task 1	task 2	task 3	task 4	task 5	task 6	task 7	task 8
session 1	A1	B2	C3	D4	E5	F6	G7	Н8
session 2	D1	A2	В3	C4	H5	E6	F7	G8
session 3	C1	D2	A3	B4	G5	H6	E7	F8
session 4	B1	C2	D3	A4	F5	G6	H7	E8

15 Eventives (Thetic and Categorical Utterances)

type of task: role-playing game (Condition A)

question/answer (Conditions A, B, D)

narration (Conditions C)

participants: 2 informants (Conditions A, B)

1 informant (Conditions C, D)

materials: 4 picture series

objectives: thetic versus categorical utterances

Outline

In most languages, canonical sentences reflect a topic-comment structure, i.e. categorical utterances (in subject-prominent languages, typically containing an unmarked topic, cf. Li & Thompson 1976). Responsible for grammatical deviation from the canonical sentence can be the lack of a topic (thetic utterance) as it often happens in all-new sentences (for the thetic / categorical distinction compare Sasse 1987, 1995). This experiment is meant to elicit thetic sentences (Condition A) and comparative material by categorical utterances (B, C & D).

Condition A: thetic sentence

What happened?

Condition B: categorical sentence in answer

Chapter 3 123

What happened to X?

Condition C: categorical sentence in narration

Tell me the story the pictures show!

Condition D: categorical sentence in potential

What do you think could happen to X?

Procedure

Condition A: thetic sentence

The picture series is shown to informant A. Informant B has only the last picture of the set and asks, "What happened?". Informant A replies.

The instruction addressing informant A is as follows:

"Please look at the pictures which tell a short story. Your partner has only the last picture and will ask you a question.

Please answer in a natural way and in one sentence only."

The instruction addressing informant B is as follows:

"Please look at this picture. Imagine that you are travelling and passing by this scene at the road side. Your partner is already standing here among the people and knows what has happened. Please ask her what has happened."

Condition B: categorical sentence in answer

The picture series is shown to informants A and B. Informant B's task is to ask "What happened to X?" (X = boy (Item 1), cars (Item 2), house (Item 3), crates of bottles (Item 4)). Informant A replies.

The instruction addressing informant A is as follows:

"Please look at the pictures which tell a short story. Your partner will ask you a question. Please answer in a natural way and in one sentence only."

The instruction addressing informant B is as follows:

"Please look at picture 2. Please ask your partner what has happened to the object I am pointing to."

Condition C:

categorical sentence in narration

The picture series is shown to the informant, who is instructed to briefly narrate the story illustrated.

Condition D:


categorical sentence in potential


The first picture of each series is shown to the informant, who is asked to indicate what could happen to X (X = boy (Item 1), cars (Item 2), house (Item 3), crates of bottles (Item 4)).

Chapter 3 125

Materials

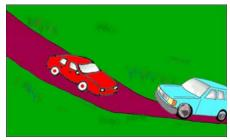
Item 1: Tree climber

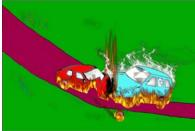






Item 2: Car crash







Item 3: Burning house







Item 4: Lost crates of bottles







Distribution in sessions (letters=conditions; numbers=items)

	task 1	task 2	task 3	task 4
session 1	C3	D4	A1	B2
session 2	D3	C2	B1	A4
session 3	C1	D2	A3	B4
session 4	D1	C4	B3	A2

16 Tell a Story (Contrast in Text)

type of task: narration (Conditions A, B)

stimuli-matching game (Condition C)

question/answer (Condition D)

participants: 1 informant (Conditions A, B)

2 informants (Conditions C, D)

materials: 4 pairs of short films, 4 pairs of picture sets, 40 questions

objectives: contrastive focus

Outline

Contrast may refer to pragmatic categories like focus and topic and is sometimes linguistically heavily marked (Molnar 2002). The aim of this experimental task

is to induce expressions of contrast by comparison in monologue and dialogue (Conditions A and C respectively). Parallel non-contrastive material (Conditions B and D) is elicited for comparison.

Condition A: monologue, contrastive narration

Condition B: monologue, non-contrastive narration

Condition C: dialogue, contrastive answers induced by yes/no-questions

Condition D: dialogue, non-contrastive answers induced by questions

Procedure

The visual material consists of film and picture series pairs which provoke contrastive expressions (Condition A and C). For the non-contrastive comparison, only the second part of the pair is presented to the informant (Condition B and D).

Condition A: monologue, contrastive narration

The first short film or picture series is presented to the informant. She is asked to narrate it.

After the narration, the second short film/picture series is presented to her. This time, she is again asked to narrate it, paying special attention to the deviations from the similar first story.

Condition B: monologue, non-contrastive narration

The second short film or picture series is presented to the informant. She is asked to narrate it.

Condition C: dialogue, contrastive answers induced by yes/no-questions

Each informant gets one of the two versions (either two short films or two picture series). They are instructed to play a game in order to find the differences between the two versions. The instruction is as follows: "I will present you two pictures / two short films that are similar but not identical. Please watch / look at them carefully. At the end we will play a game. Each of you should ask the other questions requiring a yes- or no-answer in order to identify the differences. When the answer is "no", please do not reply just NO, but tell the other player what exactly is different. The player who can find more differences with these questions is the winner. After you have seen the short films / picture series, I will give you a first question after which you should continue asking each other on your own."

Condition D:

dialogue, non-contrastive answers induced by questions

One informant gets the second version of the short film or picture series, the other one gets questions to ask. These are answered on the basis of the short film/picture series.

Materials

The different types of contrastive expressions are induced with two kinds of visual stimuli, short films and pictures. All stimuli are available in pairs with small differences which induce the contrastive expressions.

Item 1: Film pair 'The Stolen Watch'

'The Stolen Watch 1'	'The Stolen Watch 2'
Film description: The man is the thief	Film description: The woman is the thief
There is a meeting at the office. Two women are already sitting at a table. One person comes in late. When he enters the room and sits down, his colleagues look at their watches. The late-comer has no watch and looks at the watch of the woman at his side. Now, they can start their working session.	There is a meeting at the office. Two women are already sitting at a table. One person comes in late. When he enters the room and sits down, his colleagues look at their watches. The late-comer has no watch and looks at the watch of the woman at his side. Now, they can start their working session.

When the meeting is finished, two of the people get up and go to their desks. One of the women takes the empty glasses in order to wash them. She puts her watch on the table and leaves the room. When she is washing the glasses in a neighboring room, the phone rings and she starts talking. The other two are working at their places not far from the meeting table with the watch.

Meanwhile, the man comes from his desk to the meeting table and looks through the papers lying there. Some time later, the woman also comes from her desk to the meeting table and takes a cookie. The woman leaves the room and her colleague is left alone for a short while.

When alone, the man realizes that the watch is still lying on the meeting table. He puts it into his bag, looks towards the door and continues his work as if nothing had happened.

After some time, the woman who has been washing the glasses and talking on the phone comes back to the main office. She puts the glasses on the table and realizes that her watch is missing. Incredulously, she looks at the empty spot on the table and asks her colleagues whether they have seen her watch. Both don't seem to know where it is and only shake their heads.

When the meeting is finished, two of the people get up and go to their desks. One of the women takes the empty glasses in order to wash them. She puts her watch on the table and leaves the room. When she is washing the glasses in a neighboring room, the phone rings and she starts talking. The other two are working at their places not far from the meeting table with the watch.

Meanwhile the man comes from his desk to the meeting table and looks through the papers lying there. Some time later, the woman also comes from her desk to the meeting table and takes a cookie.

At the same time, she quickly takes the watch lying there and puts it into the pocket of her shirt, before returning to the desk near her busy working colleague.

The woman leaves the room and her colleague is left alone for a short while.

After some time, the woman who has been washing the glasses and talking on the phone comes back to the main office. She puts the glasses on the table and realizes that her watch is missing. Incredulously, she looks at the empty spot on the table and asks her colleagues whether they have seen her watch. Both don't seem to know where it is and only shake their heads.

Condition C:

(1) Were there people gathering for a meeting?

Condition D:

Questions without contrast:

- (2) How many people took part in the meeting?
- (3) Who was late for the meeting?
- (4) Who ate a cookie?

Question with contrast:

(5) Who stole the watch?

Item 2: Film pair 'Journal'

'Journal 1'	'Journal 2'
Two men are reading. One of them wants to borrow a newspaper from the other one, who then gives it to him.	Two men are reading. One of them wants to borrow a newspaper from the other one. But this proposal is not well received: the man refuses to give it to him.

Condition C:

(6) Were there some people sitting in the waiting room?

Condition D:

Questions without contrast:

- (7) How many people were sitting in the waiting room at the beginning?
- (8) Who was called into the office?
- (9) What were the men doing in the waiting room?

Question with contrast:

(10) Did the man give his newspaper to the other person?

131

Item 3: Film	pair	'Seat'
--------------	------	--------

'Seat 1'	'Seat 2'
A waiting room. Two men and a woman are waiting. The woman is called in. The men stay where they are.	A waiting room. Two men and a woman are waiting. The woman is called in. One of the men moves to another seat.

Condition C:

(11) Were there some people sitting in the waiting room?

Condition D:

Questions without contrast

- (12) Did someone call the waiting woman in?
- (13) At which side were the men sitting at the beginning of the film?
- (14) Were the people in the waiting room talking to each other?

Question with contrast

(15) Did anyone in the room move to a different seat?

Item 4: Film pair 'Whose Cell Phone'

'Whose Cell Phone 1'	'Whose Cell Phone 2'
A man and a woman are each sitting on a chair. The man is reading a newspaper, while the woman is reading a book and at the same time listening to some loud music on a walkman. Then a telephone rings. The man tries to find his cell phone, while the woman continues listening to the music. The man looks in his bag, and then finally finds the cell phone in the pocket of his jacket. But the sound of the telephone continues. It appears that it is another cell phone that is ringing. The man gently taps the woman on the shoulder. The woman takes off her	A man and a woman are each sitting on a chair. The woman is reading a book and the man is listening to some loud music on a walkman. Then a telephone rings. The woman tries to find her cell phone, while the man continues listening to the music. The woman looks in her pockets, and then finally finds the cell phone in her bag. But the sound of the telephone continues. It appears that it is another cell phone that is ringing. The woman gently taps the man on the knee. The man looks at the woman (but does not take off his headphones). At that moment the sound of the telephone
headphones, but at that moment the sound	stops. The woman waves her hand, and
of the telephone stops. The man waves his	continues reading. The man shrugs his
hand, and continues reading. The woman	shoulders and continues listening to the

shrugs her shoulders and continues listening to the music.

Then the telephone rings again. The man taps the woman on the shoulder somewhat more roughly. The woman takes off her headphones and looks angrily at the man. The telephone continues to ring. The woman looks at the man for some time, then puts on her headphones again. Embarrassed, the man tries to find his cell phone again. Just when he finds it again, it stops ringing. The man swears loudly, while the woman continues listening to music.

music.

Then the telephone rings again. The woman gives the man a poke in the ribs. The man takes off his headphones and looks surprised at the woman. The telephone continues to ring. The man looks at the woman for some time, then his headphones puts on again. Embarrassed, the woman tries to find her cell phone again. Just when she finds it again, it stops ringing. The woman swears loudly. The man looks in amusement at the woman.

Condition C:

(16) Were there two people sitting in the waiting room?

Condition D:

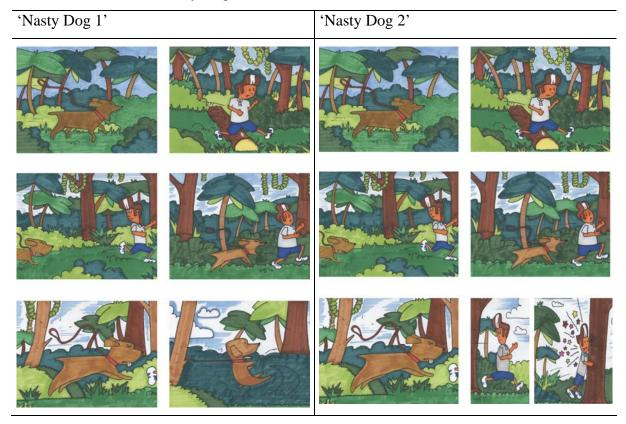
Questions without contrast

- (17) Who is reading a book?
- (18) What is suddenly ringing?
- (19) How often is the phone ringing?

Question with contrast

(20) Who is listening to music, the man or the woman?

Item 5: Picture series 'Nasty Dog'



Condition C:

(21) Is the man running through a forest?

Condition D:


Questions without contrast:

- (22) Why is the man running through the forest?
- (23) Is he jumping or climbing over the tree trunk?
- (24) What does the dog have around his neck?

Question with contrast:

(25) Who is stopped by a tree?

Item 6: Picture series 'Coconut'



Condition C:

(26) Are there two people looking at the coast from a ship?

Condition D:

Questions without contrast:


- (27) Where is the row boat heading for?
- (28) How many people have gotten out?
- (29) What is the captain doing on the beach?

Question with contrast:

(30) What is falling from the tree?

Chapter 3 135

Item 7: Picture series 'Beach'



Condition C:

(31) Are there two people looking at the coast from a ship?

Condition D:

Questions without contrast:

- (32) Where is the row boat heading for?
- (33) How many people have gotten out?
- (34) What animal is disturbing the sailors?

Question with contrast:

(35) What is hurting the sailors' feet?

Item 8: Picture series 'Elephant'

'Elephant 1'







'Elephant 2'







Condition C:

(36) Is there a man and his dog entering a forest?

Condition D:

Questions without contrast:

- (37) Is there a man and his dog entering a forest?
- (38) Whom do they meet?
- (39) Is the elephant vicious?

Question with contrast:

(40) What is the elephant doing with the man?

	task 1	task 2	task 3	task 4	task 5	task 6	task 7	task 8
session 1	A1	B2	A5	B6	C3	D4	C7	D8
session 2	A2	B3	A6	B7	C4	D1	C8	D7
session 3	A3	B4	A7	B8	C1	D2	C5	D5
session 4	A4	B1	A8	B5	C2	D3	C6	D6

17 Focus Cards (Selective, Restrictive, Additive, Rejective Focus)

type of task: question/answer

participants: 1 informant

materials: 15 cards with objects, 2 person sheets

objectives: different focus types

Outline

The goal of this experiment is to elicit a variety of focus structures (Dik 1981). The instructor assigns cards showing different figures to a person and asks a question. The questions used are chosen to induce several types of answer: confirmation, rejection, addition and restriction.

Procedure


The instructor assigns one or two focus cards to one or two people, and asks a question. The informant answers then the question with a full sentence.

The following instruction is used:

"Answer all questions with a full sentence, not just a single word. Use only one sentence in your answer."

Materials

15 cards with images of objects (full color):



2 person sheets, each with three images of people and their names in the object language:



If the given names are not suitable in the object language, then change the names and print out the two sheets of paper. For intonational analysis, the names should not be too short and should not contain voiceless consonants.

Assign a parrot to Samuel

(1) Who has a parrot, Samuel or William? (selection)

Assign a red pepper to Amanda and a yellow pepper to Maria

(2) Describe what you see! (contrast)

Assign three melons to William

(3) Does William have four melons? (rejection)

Assign a rabbit to Maria

(4) Does Maria have a rabbit and a parrot? (restriction)

Assign a rabbit and a cat to Thomas

(5)	Does Thomas have a cat?	(addition)			
Assi	gn a red pepper to Amanda and a green pepper to Helena				
(6)	Who has the green pepper, Amanda or Helena?	(selection)			
Assi	gn cheese to Helena				
(7)	Does Helena have soup?	(rejection)			
Assi	gn a rabbit to Amanda and a parrot to Maria				
(8)	Does Amanda have a rabbit?	(affirmation)			
Assi	gn cheese and soup to William				
(9)	Does William have cheese?	(addition)			
Assi	gn bananas and oranges to Samuel and apples to William				
(10)	Describe what you see!	(contrast)			
Assi	gn a red pepper to Helena				
(11)	Does Helena have a red pepper?	(affirmation)			
Assi	Assign cheese to Samuel				
(12)	What about the cheese?	(aboutness)			
Assi	gn a yellow pepper to Maria				
(13)	Does Maria have a red pepper?	(rejection)			
Assi	gn a green pepper to Samuel				
(14)	Does Samuel have a green pepper and a red pepper?	(restriction)			
Assi	gn four melons to William				
(15)	Does William have four melons?	(affirmation)			
Assi	gn a rabbit to Helena				
(16)	What about the rabbit?	(aboutness)			
Assi	Assign a red pepper and a yellow pepper to Maria				
(17)	Does Maria have a red pepper?	(addition)			
Assign four melons to Thomas and three melons to William					
(18)	Describe what you see!	(contrast)			
Assi	gn a rabbit to Maria				

(19) What does Maria have, a rabbit or a cat?	(selection)				
Assign chocolate to Amanda					
(20) Does Amanda have chocolate and cheese?	(restriction)				
Assign oranges to William					
(21) What about William?	(aboutness)				
Assign oranges to Samuel and apples to Thomas					
(22) Does Samuel have oranges?	(affirmation)				
Assign bananas and apples to Helena					
(23) Does Helena have apples?	(addition)				
Assign soup to Thomas					
(24) What does Thomas have, cheese or soup?	(selection)				
Assign bananas to Amanda					
(25) What about Amanda?	(aboutness)				
Assign apples to William					
(26) Does William have bananas and apples?	(restriction)				
Assign cheese to Helena and chocolate to Maria					
(27) Describe what you see!	(contrast)				
Assign a rabbit to Thomas					
(28) Does Thomas have a cat?	(rejection)				

Distribution in sessions (numbers=questions)

	tasks 1-7
session 1	(1)-(7)
session 2	(8)-(14)
session 3	(15)-(21)
session 4	(22)-(28)

18 Who does What (Answers to Multiple Constituent Questions)

type of task: question/answer

participants: 1 informant

materials: 16 pictures, 64 questions

objectives: answers to multiple constituent questions

Outline

This task is bearing on elicitation of double foci (see Büring 2003, Roberts 1996). The aim of this task is to inspect the grammatical devices used to express double foci cross-linguistically (see Féry and Samek-Lodovici 2006), as compared to the devices used in situation where only one focus is needed. The conditions are the following:

Condition A: Multiple constituent question, parallel events

Condition B: Coordinated questions with agent focus, parallel events

Condition C: Coordinated questions with patient focus, parallel events

Condition D: All new question, parallel events

Condition E: Multiple constituent question question, single event

Condition F: Single question with agent focus, parallel events

Condition G: Single question with patient focus, parallel events

Condition H: All new question, single event

Procedure

The instructor shows the picture to the informant and asks a question.

The following instruction is used:

You will see a picture and hear a question about this picture. Please give a spontaneous reply to this question."

Materials

Each item contains (a) a parallel event picture (for Conditions A, B, C, D, F and G) and (b) a single event picture (for Conditions E and H).

Item 1: Drinking



Item 2: Eating



Item 1s: Drinking



Item 2s: Eating



Item 3: Holding



Item 4: Throwing



Item 5: Carrying



Item 3s: Holding



Item 4s: Throwing



Item 5s: Carrying



Item 6: Hitting



Item 7: Pushing



Item 8: Looking



Item 6s: Hitting



Item 7s: Pushing



Item 8s: Looking



Condition A: Multiple constituent question, parallel events

(1) Who is drinking what? (Item 1)

(2) Who is eating what? (Item 2)

(3) Who is holding what? (Item 3)

146	Questionnaire on Informati	ion Structure
(4)	Who is throwing what?	(Item 4)
(5)	Who is carrying what?	(Item 5)
(6)	Who is hitting what?	(Item 6)
(7)	Who is pushing what?	(Item 7)
(8)	Who is looking at what?	(Item 8)
Cond	lition B: Coordinated questions with agent focus, parallel events	
(9)	Who is drinking the coke and who is drinking the wine?	(Item 1)
(10)	Who is eating the apple and who is eating the banana?	(Item 2)
(11)	Who is holding the spoon and who is holding the knife?	(Item 3)
(12)	Who is throwing the ball and who is throwing the umbrella?	(Item 4)
(13)	Who is carrying the table and who is carrying the chair?	(Item 5)
(14)	Who is hitting the box and who is hitting the ball?	(Item 6)
(15)	Who is pushing the couch and who is pushing the table?	(Item 7)
(16)	Who is looking at the hammer and who is looking at the plant?	(Item 8)
Cond	lition C: Coordinated questions with patient focus, parallel events	S
(17)	What is the man drinking and what is the woman drinking?	(Item 1)
(18)	What is the man eating and what is the woman eating?	(Item 2)
(19)	What is the woman holding and what is the man holding?	(Item 3)
(20)	What is the boy throwing and what is the girl throwing?	(Item 4)
(21)	What is the boy carrying and what is the girl carrying?	(Item 5)
(22)	What is the man hitting and what is the woman hitting?	(Item 6)
(23)	What is the man pushing and what is the woman pushing?	(Item 7)
(24)	What is the man looking at and what is the woman looking at?	(Item 8)
Cond	lition D: All new question, parallel events	
(25)	What is happening?	(Item 1)

(26)	What is happening?	(Item 2)
(27)	What is happening?	(Item 3)
(28)	What is happening?	(Item 4)
(29)	What is happening?	(Item 5)
(30)	What is happening?	(Item 6)
(31)	What is happening?	(Item 7)
(32)	What is happening?	(Item 8)
Cond	lition E: Multiple constituent question question, single event	
(33)	Who is drinking what?	(Item 1s)
(34)	Who is eating what?	(Item 2s)
(35)	Who is holding what?	(Item 3s)
(36)	Who is throwing what?	(Item 4s)
(37)	Who is carrying what?	(Item 5s)
(38)	Who is hitting what?	(Item 6s)
(39)	Who is pushing what?	(Item 7s)
(40)	Who is looking at what?	(Item 8s)
Cond	lition F: Single question with patient focus, parallel events	
(41)	Who is drinking the coke?	(Item 1)
(42)	Who is eating the banana?	(Item 2)
(43)	Who is holding the spoon?	(Item 3)
(44)	Who is throwing the ball?	(Item 4)
(45)	Who is carrying the chair?	(Item 5)
(46)	Who is hitting the ball?	(Item 6)
(47)	Who is pushing the table?	(Item 7)
(48)	Who is looking at the hammer?	(Item 8)

Condition G: Single question with patient focus, parallel events				
(49)	What is the man drinking?	(Item 1)		
(50)	What is the man eating?	(Item 2)		
(51)	What is the man holding?	(Item 3)		
(52)	What is the boy throwing?	(Item 4)		
(53)	What is the girl carrying?	(Item 5)		
(54)	What is the man hitting?	(Item 6)		
(55)	What is the man pushing?	(Item 7)		
(56)	What is the man looking at?	(Item 8)		
Cond	ition H: All new question, single event			
(57)	What is happening?	(Item 1s)		
(58)	What is happening?	(Item 2s)		
(59)	What is happening?	(Item 3s)		
(60)	What is happening?	(Item 4s)		
(61)	What is happening?	(Item 5s)		
(62)	What is happening?	(Item 6s)		
(63)	What is happening?	(Item 7s)		
(64)	What is happening?	(Item 8s)		

Distribution in sessions (letter=condition; number=item; s=single event picture)

	task 1	task 2	task 3	task 4	task 5	task 6	task 7	task 8
session 1	A1	B2	C3	D4	E5s	F6	G7	H8s
session 2	B1	C2	D3	E4s	F5	G6	H7s	A8
session 3	C1	D2	E3s	F4	G5	H6s	A7	B8
session 4	D1	E2s	F3	G4	H5s	A6	B7	C8

19 Fairy Tale (Topic and Focus in Coherent Discourse)

type of task: narration (Conditions A, D)

role-playing game (Conditions B, C)

question/answer (Conditions A, B, C)

participants: 1 informant

materials: 2 picture series, 32 questions

objectives: topic and focus in coherent discourse

Outline

Information structural means and their degree of markedness are unlikely to be independent of text type. A text type that is found universally is the 'fairy tale' narrative type, which usually has special stylistic characteristics (Givón 1983). This task (Item 1: 'Tomato Story', Item 2: 'Giant Tree Story') explores typical means of encoding focus (verb focus and others) and topic (new, shifting, contrastive topic) in texts of the 'fairy tale' narrative type. The story is told from different narrator-perspectives (off voice in Conditions A and D; participant in Conditions B and C) and includes real and irreal sequential events (real: Condition A, irreal: Condition D).

Condition A: fairy tale (realis) and question/answer pairs

narrator = off voice

Condition B: personal report and question/answer pairs

narrator = 1SG (youngest child)

Condition C: personal report and question/answer pairs

narrator = 1SG (mother or father)

Condition D: completing the story (irrealis)

narrator = off voice

Procedure

Condition A: fairy tale (realis) and question/answer pairs

narrator = off voice

The informant is asked to look at a picture series which tells a story. After the instructor has given a short description of the pictures, the informant is asked to narrate them.

After the narration, the instructor asks questions to the informant.

Condition B: personal report and question/answer pairs

narrator = 1SG (youngest child)

The informant is asked to look at a picture series which tells a story. After the instructor has given a short description of the pictures, the informant is asked to narrate them as if she were the youngest child.

After the narration, the instructor asks questions to the informant.

Condition C: personal report and question/answer pairs

narrator = 1SG (mother or father)

The informant is asked to look at a picture series which tells a story. After the instructor has given a short description of the pictures, the informant is asked to narrate them as if she were the mother/father of the children.

After the narration, the instructor asks questions to the informant.

Condition D:


completing the story (irrealis)

narrator = off voice

The informant is asked to look at a picture series which tells the beginning of a story. After the instructor has briefly described the pictures, the informant is asked to complete the story in the way she expects it to continue.

Materials


Item 1: Tomato Story



Once upon a time, a mother had three children. One market day, she sent her eldest child to the market to buy tomatoes, because she wanted to cook tomato soup. The child took a basket and set off to the market. But it couldn't find the right road and came back without the tomatoes. Then the mother sent the second child (end of story in Condition D). This child,

too, set off, lost its way and came back without tomatoes. So the mother sent her youngest child to the market. This child found the right way. It arrived at a market stall, bought tomatoes and came back to its mother. They were very happy and the mother cooked the tomato soup.

Item 2: Giant Tree Story



Once upon a time, a father lives with his three children in a house with a big garden, where they grow fruit trees. One year, a giant old tree which no longer bears fruit has become so big that it is disturbing the growth of the other trees. The father decides to cut it down and tells his eldest son to do it. The eldest child tries, but since the axe is dull, he doesn't manage. The father tells his second child to cut down the tree (end of story in Condition D), but this child also tries without success. Finally the father tells his youngest child to cut down the tree. This child sharpens the axe first so it can cut the wood. The youngest child cuts down the tree. He and his father are happy and the other plants can grow well now.

Condition A

Item 1: Tomato Story

- (1) Who was asked by his mother to go and buy tomatoes first?
- (2) Why did the mother ask another child to go and buy tomatoes?
- (3) What did the second child bring home?
- (4) Which child brought the tomatoes home?
- (5) At the end of the story, are the mother and the youngest child happy or sad?

Item 2: Giant Tree Story

- (6) Who was asked by his father to cut down the big tree first?
- (7) Why did the father ask another child to cut down the tree?
- (8) Was the second child more successful than his elder brother?
- (9) Which child cut down the tree?
- (10) At the end of the story, were the father and the youngest child happy or sad?

Condition B

Item 1: Tomato Story

- (11) Who was asked first by your mother to go and buy tomatoes?
- (12) Why did your mother ask her second child to go and buy tomatoes?
- (13) What did the second child bring home?
- (14) Who brought home tomatoes?
- (15) Are you and your mother now happy or sad?

Item 2: Giant Tree Story

- (16) Who was asked first by your father to cut down the tree?
- (17) Why did your father ask the second child to cut down the tree?

- (18) Was the second child more successful than his eldest?
- (19) Who cut down the tree?
- (20) Are you and your father now happy or sad?

Condition C

Item 1: Tomato Story

- (21) Who did you ask first to go and buy tomatoes?
- (22) Why did you ask another child to go and buy tomatoes?
- (23) What did the second child bring home?
- (24) Which child brought home tomatoes?
- (25) Are you and the youngest child now happy or sad?

Item 2: Giant Tree Story

- (26) Who did you ask first to cut down the tree?
- (27) Why did you ask another child to cut down the tree?
- (28) Was the second child more successful than your eldest?
- (29) Which child cut down the tree?
- (30) Are you and the youngest child now happy or sad?

Condition D

(four first pictures of Item 1 and of Item 2)

Item 1: Tomato Story

(31) What will the mother do after the eldest child has come back unsuccessful?

Item 2: Giant Tree Story

(32) What will the father do after the eldest child hasn't been successful?

Distribution in sessions	(letters=conditions	· numbers=items)
Distribution in sessions	(letters—containions	, mumbers—mems)

	task 1	task 2
session 1	A1	B2
session 2	B1	C2
session 3	C1	D2
session 4	D1	A2

20 Map Task (Contrastive and Selective Focus in Spontaneous Dialogue)

type of task: stimuli-matching game

participants: 2 informants materials: 2 map pairs

objectives: spontaneously produced contrastive/selective focus

Outline

This task is a game played by two informants who receive two slightly different maps (cf. Anderson et al. 1991). Informant A describes a route on his map and informant B is instructed to follow the route on his own map. The mismatch means that when B encounters differences between A's description and the figures on his own map, B will usually interrupt and ask questions in order to find out the exact route. Map tasks are especially useful for the elicitation of selective and corrective focus in a near-spontaneous discourse setting.

Procedure

The two subjects are seated opposite of each other, and each receives a map. They should not be able to see each other's maps.

Informant A must convey to informant B the route that is marked by pink dots on his map without mentioning the direction in which to go, i.e., without using words such as 'left' or 'right'. Informant B should be able to follow this route.

Informant A should mention each object or animal that he encounters on his way. Informant B must ask for clarification as soon as something is unclear.

The following instructions are used:

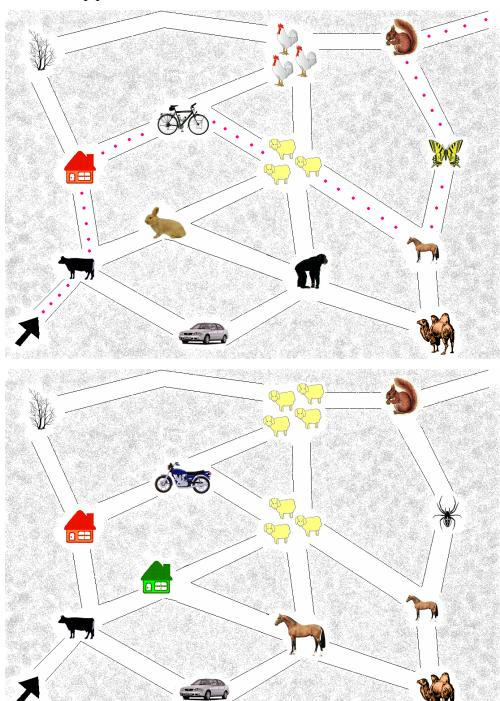
(Addressing informant A) "You must convey to your partner the route that is marked by pink dots on your map without mentioning the direction in which to go, i.e., without using words such as 'left' or 'right'. You should mention each object or animal that you encounter on your way."

(Addressing informant B) "You should follow the route that your partner is describing with your finger on the map. If anything is unclear you should immediately ask him for clarification."

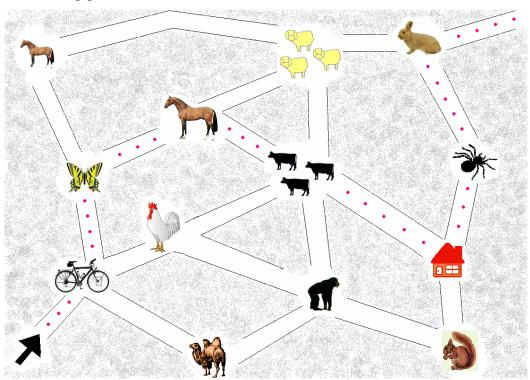
(Addressing both informants) "The roads on both maps are the same, but there may be some small differences between the objects or animals."

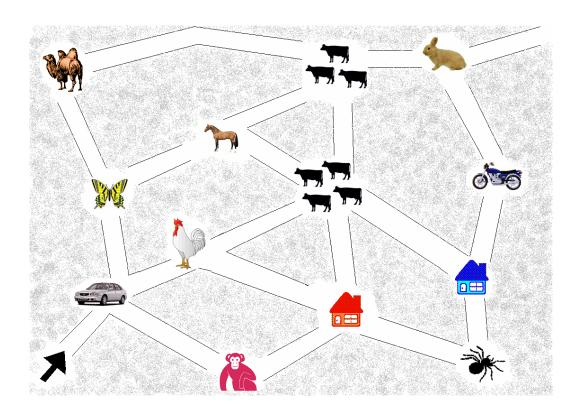
Materials

Item 1: Map pair 1



Item 2: Map pair 2





Distribution in sessions (numbers=items)

	task 1
session 1	1
session 2	2
session 3	1
session 4	2

21 Drama (Contrastive Focus in Argumentation)

type of task: role-playing game

participants: 2 informants materials: 2 short films

objectives: contrastive focus in argumentation

Outline

This task is designed to elicit data indicating how exhaustive/contrastive focus on the agent is expressed in the object language (cf. Kiss 1998). The agents are represented either by discourse participants, that is, in 1st and 2nd person (Condition A), or by referents (Condition B). The task creates a problem solving situation, to be implemented through guided conversation, which ensures a natural output.

Condition A: dialogue as suspects (Item 1: male and female colleague;

Item 2: boyfriend and waiter)

Condition B: dialogue as lawyers of suspects

Procedure

Two interlocutors watch a short film twice and then take over the roles of the two suspects (Condition A) or of their lawyers (Condition B). Making use of hints and arguments provided by the film, they argue with each other about who must be the thief resp. who must have broken the vase.

The instruction is as follows:

"Please watch the film carefully. Afterwards, I want you to take over the roles of the two persons who are suspected to have stolen the watch / broken the vase (condition A) / of the lawyers (condition B) and to converse with each other. In order to defend yourself (condition A) / your client (condition B), each of you should accuse the other one (condition A) / the other's client (condition B). Argue with each other and supply some arguments for your (client's) innocence and the other's (client) guilt."

Materials

Item 1: Short film 'The Stolen Watch 0'

(* Either the man or the woman could be the thief *)

There is a meeting at the office. Two women are already sitting at a table. One person comes in late. When he enters the room and sits down, his colleagues look at their watches. The late-comer has no watch and looks at the watch of the woman at his side. Now, they can start their working session.

When the meeting is finished two of the people get up and go to their desks. One of the women takes the empty glasses in order to wash them. She puts her watch on the table and leaves the room. When she is washing the glasses in a neighboring room, the phone rings and she starts talking. The other two are working at their places not far from the meeting table with the watch.

Meanwhile, the man comes from his desk to the meeting table and looks through the papers lying there. Some time later, the woman also comes from her desk to the meeting table and takes a cookie. The woman leaves the room and her colleague is left alone for a short while.

After some time, the woman who has been washing the glasses and talking on the phone comes back to the main office. She puts the glasses on the table and realizes that her watch is missing. Incredulously, she looks at the empty spot on the table and asks her colleagues whether they have seen her watch. Both don't seem to know where it is and only shake their heads.

The film ends with the question: "Who is the thief?"

Item 2: Short film 'The Broken Vase'

(* Either the girl's boyfriend or the waiter could have broken the vase *)

A guy is waiting in a cafe for his girlfriend. When she arrives with a bunch of flowers he immediately suspects she has a secret lover. He gets angry and accuses her of playing around. They both have a row.

The bar tender puts the flowers in a vase at the end of the bar. The moment the girl goes to the lavatory her jealous boyfriend tries to push the vase over the edge of the bar but the waiter catches the vase before it falls.

The waiter is utterly clumsy and gets moaned and shouted at by the bar tender who is building a house out of cards because of his spilling drinks or stumbling over his own feet all the time. On his way in and out of the kitchen he passes the vase and more than once he almost knocks it over.

The house of cards is almost finished when all of a sudden a noise as of breaking glass is heard. The house of cards collapses and the vase has fallen off the bar. Everyone is surprised but the question is: "Who broke the vase?"

Distribution in sessions (letters=condition; numbers=items)

	task 1	task 2
session 1	A1	B2
session 2	B1	A2
session 3	A1	B2
session 4	B1	A2

22 Events in Places (Spatial, Temporal and Complex Topics)

type of task: question/answer (Conditions A, B)

description of single situations (Condition C)

participants: 1 informant

materials: 10 picture sheets

objectives: spatial, temporal and complex topics

Outline

Aim of this task is to induce sentences with spatial, temporal and complex topics (see Jacobs 2001). The conditions cover the following cases:

Condition A: Simple spatial or temporal topics

Under the tree, there is a man standing.

Condition B: Multiple topics (spatial and temporal)

In the night, under the tree, there is a man sitting.

Condition C: Exhaustive topics

Only in front of the well, there is a girl sitting.

Procedure

Condition A:

The instructor shows the stimulus to the informant and reads the instruction, which contains the spatial or temporal entities that are assumed to be appropriate topics.

"You see X, Y, Z (locations or times). Give me a short description of what is going on in this scene".

Condition B:

The instructor shows the stimulus to the informant and reads the instruction, which contains the spatial or temporal entities that are assumed to be appropriate topics.

"In these scenes, you see what is going on during the day and at night. Give me a short description of what is going on."

Condition C:

The instructor shows a sheet containing four situations taking place at four different locations. The informant has to find out the scene in which something special is happening.

"You see four locations in the scenes. If you look carefully, you will notice that only in one of them is something unique happening. Tell me about it."

Materials

Condition A: Simple spatial or temporal topics

Item 1: Fence, tree, well



(1) You see a fence, a tree, and a well. Give me a short description of what is going on in this scene.

Item 2: Rock, tree, well



(2) You see a rock, a tree, and a well. Give me a short description of what is going on in this scene.

Item 3: Holding, day and night



(3) Here you see what is going on during the day and at night. Give me a short description of what is going on.

Item 4: Children, day and night






(4) Here you see what is going on during the day and at night. Give me a short description of what is going on.

Condition B: Multiple topics (spatial and temporal)

Item 5: Three locations, day and night





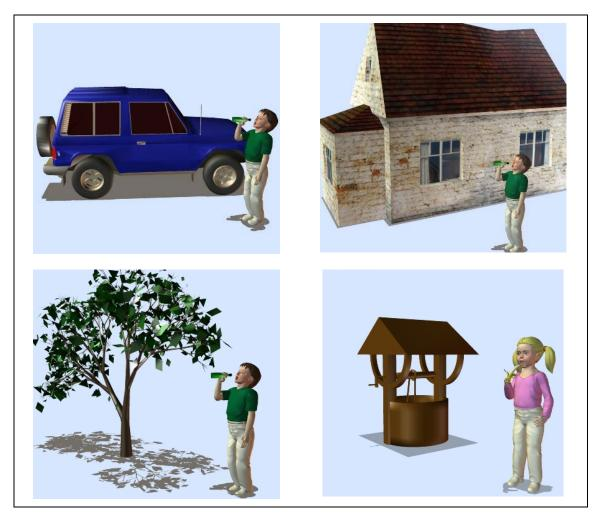
Item 6: Persons, day and night






Condition C: Exhaustive topics

Item 7: Car, house, tree, well



Item 8: Rooms



Item 9: Places



Item 10: Colored rooms



Distribution in sessions (letters=conditions; numbers=items)

	task 1	task 2	task 3
session 1	A1	B2	C3
session 2	A2	B1	C4
session 3	A3	B2	C1
session 4	A4	B1	C2

23 Path Descriptions (Topic Change in Narrative)

type of task: description of sequences of situations

participants: 1 informant
materials: 4 short films
objectives: topic change

Outline

The aim of this task is to elicit longer narratives that contain similar manipulations of the discourse status of referents to the controlled tasks that output one-two sentences. The elicitation is based on short films designed to

provide comparable data. The scenarios are based in four situations: with one entity involved (X sits), with two entities involved (X waters Y, X hits Y), with two entities involved (X gives Y to Z). These situations are presented in the following discourse conditions:

Condition A: all new, discourse initially

Condition B: all new, discourse internally

Condition C: given agent

Condition D: given patient

Procedure

The instructor shows the film to the informant twice. When the informant sees the film for the second time, she recounts what is happening in the film during the film breaks.

The following instruction is used:

"I am going to show you a film that presents a short story. You will see the film two times. The second time, we will take short breaks at certain points in the film (namely at the points when the screen goes blank). During these breaks, I would like you to recount what has happened in the film. You should retell exactly what is going on. Be as precise as possible as to the things you have seen in the film."

Materials

Scenario 1 (at the tree) girl sits on a hat;

boy enters; girl hits the boy;

(inside the house) man waters flower;

(at the lake) man gives fish to woman

Scenario 2 (at the house) man waters flower;

woman enters; man gives a fish to woman;

(inside the house) girl hits boy;

(at the tree) girl sits on hat

Scenario 3 (at the rock) girl hits boy;

boy enters & brings hat; girl sits on hat;

(inside the house) man gives fish to woman;

(at the house) man waters flower

Scenario 4 (at the lake) man gives fish to woman;

woman enters & brings flower; man waters flower;

(inside the house) girl sits on hat;

(at the stone) girl hits boy

Distribution in sessions (letters=conditions; numbers=items)

	task 1
session 1	1
session 2	2
session 3	3
session 4	4

24 Groups (Partial Topic)

type of task: question/answer (Condition A),

description of sequences of situations (Conditions B, C)

participants: 1 informant

materials: 4 picture sequences, 4 single pictures, 4 questions

objectives: partial topic

Outline

Aim of this task is to elicit expressions of partial topic (see Büring 1997). The stimuli present individuals that may be grouped in subsets sharing some salient

inherent property (e.g., men vs. women). Moreover, the subsets of individuals differ as to the events in which they are involved.

Condition A: Question induced partial topics

Condition B: Partial topics induced in narrative, given agent

Condition C: Partial topics induced in narrative, given patient

Procedure

Condition A: The instructor shows the picture and asks the corresponding

question.

"You will see a picture and hear a question about this picture.

Please give a spontaneous reply to this question."

Conditions B-C: The instructor shows the first picture to the informant. The

informant may give a free, unconstrained description of it.

When the description of the first picture is completed, the

instructor shows the second picture which is described as a


subsequent scene.

"You will be shown two pictures that belong together, that is, they belong to the same story. Imagine that the first scene takes place first and the second scene some time later, e.g., after five minutes. What is interesting for us are the figures and actions in the foreground of the picture – you do not need to describe details about the pictures or the individual figures. Please give just a short description of each scene."

Materials


Condition A: Question induced partial topics

Item 1: Only men wearing hats



(1) Are these people wearing hats?

Item 2: Only women wearing hats



(2) Are these people wearing hats?

Item 3: Only children holding frogs



(3) What animals are the people holding?

Item 4: Children/men holding frogs/fishes



(4) What animals are the people holding?

Condition B: Partial topics induced in narrative, given agent

Item 5: Women and boys






Item 6: Men and girls





Condition C: Partial topics induced in narrative, given patient

Item 5: Women and boys





Item 6: Men and girls





Distribution in sessions (letters=conditions; numbers=items)

	task 1	task 2
session 1	A1	C6
session 2	A2	B5
session 3	A3	B6
session 4	A4	C5

25 Connections (Bridging Topic)

type of task: description of sequences of situations

participants: 1 informant

materials: 30 picture sequences

objectives: bridging topic

Outline

The aim of this experimental task is to investigate the impact of referential bridging on the expression (see Prince 1981, Clark and Haviland 1977). Referents that are referentially linked to the common ground are encoded as definite (if definiteness is encoded); in word order, inferred referents show a preference to be encoded early in the utterance.

Condition A: the referent is new/inferable from the context

Condition B: the referent is new/not inferable from the context

Condition C: the referent is given

Procedure

The instructor shows the first picture to the informant. The informant may give a free, unconstrained description of it. When the description of the first picture is completed, the instructor shows the second picture which is described as a subsequent scene.

The following instruction is used:

"You will be shown two pictures that belong together, that is, they belong to the same story. Imagine that the first scene takes place first and the second scene some time later, e.g., after five minutes. What is interesting for us are the figures and actions in the foreground of the picture – you do not need to describe details about the pictures or the individual figures. Please give just a short description of each scene."

Materials

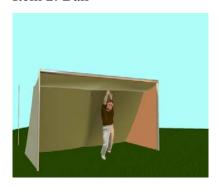
Condition A: the referent is new/inferable from the context


Item 1: Cook







Item 2: Ball





Item 3: Fork





Item 4: Light bulb






Item 5: Baby



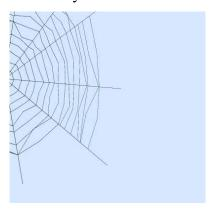



Item 6: Keys





Item 7: Fly swatter






Item 8: Paddle





Item 9: Cigarette





Item 10: Tire





Condition B: the referent is new/not inferable from the context

Item 1: Cook






Item 2: Ball





Item 3: Fork





Item 4: Light bulb





Item 5: Baby






Item 6: Keys





Item 7: Fly swatter






Item 8: Paddle





Chapter 3

Item 9: Cigarette





Item 10: Tire





Condition C: the referent is given


Item 1: Cook





Item 2: Ball





Item 3: Fork





Item 4: Light bulb





Item 5: Baby






Item 6: Keys





Item 7: Fly swatter






Item 8: Paddle





Item 9: Cigarette





Item 10: Tire





Distribution in	n sessions	(letters=conditions;	numbers=items)
Distribution	1 303310113	(icticis—conditions,	numbers—nems)

	task 1	task 2	task 3	task 4	task 5	task 6	task 7	task 8
session 1	A1	В3	C4	A5	В7	C8	A9	
session 2	B2	C3	A4	B6	C7	A8	B10	
session 3	B1	C2	A3	B5	C6	A7	B9	C10
session 4	C1	A2	B4	C5	A6	B8	C9	A10

26 Indirect (Implicational Topic)

type of task: question/answer (Condition A)

picture discrimination game (Conditions B-D)

participants: 1 informant (condition A)

2 informants (condition B-D)

materials: 3 single pictures, 9 double picture sheets

objectives: implicational topic

Outline

The experimental task on implicational topic seeks to show if a language can mark topics implicationally (see Büring 1997) and, if so, how (particles, intonation). The realization of implicational topic is tested only for the main arguments (agent/patient).

One means of encoding implicational topic, known from European languages, is the "elliptical contrastive topic construction". Assuming a situation, in which a man and a woman are involved, the sentence *The woman/is not\smoking* may imply with the appropriate intonation that the man is smoking. So, contrastive intonation for a single constituent implies a contrasted counterpart that is implicit. In order to verify this, the tasks on implicational topic are combined with comparable tasks that induce simple contrastive topic expressions.

In this experimental task, two types of implication are induced: (a) negative implication (it is only x that p) and (b) positive implication (it is also x that p). The conditions are the following:

Condition A: implicational topic (without contrasted situation)

schematically: Only the man does not have a hat on.

Condition B: implicational topic (negative)

schematically: *Only the man does not have a hat on.*

Condition C: implicational topic (positive)

schematically: (Also) the man does not have a hat on.

Condition D: non-implicational

schematically: The man does not have a hat on.

Conditions A-B are alternative implementations of the same discourse condition.

Procedure

Condition A: The instructor shows the stimulus to the informant. Then he

poses a question concerning one of the individuals in the

stimulus.

Condition B-D: The instructor gives: (a) a sheet with two pictures, one of

which is marked by a circle, to informant A; (b) a sheet with

two pictures without any marking to informant B. Informant

A has to answer the question of the instructor in such a way

that informant B will understand which picture is

highlighted.

The instructions for this elicitation are item specific, so they are given below. Inducing implications is a very difficult task and many informants will not fulfill the task as specified in the instruction. If the informants are not able to understand the instructions and to produce an implicational topic in a natural

Chapter 3

way, please try to find out through discussion with the informant if the language under investigation can express "implicational topic" in the situations shown in the pictures (a) by means of intonation, (b) by other means.

Materials

Condition A: implicational topic (without contrasted situation)

Item 1: Woman (not man) with hat



(1) "Please reply to the following question without mentioning the woman. Just mention the man and say it in a way so that I can understand what is going on with the woman: Who has a hat on?"

Item 2: Boy (not girl) on the boat



(2) "Please reply to the following question without mentioning the boy. Just mention the girl and say it in a way so that I can understand what is going on with the boy: Who is on the boat?"

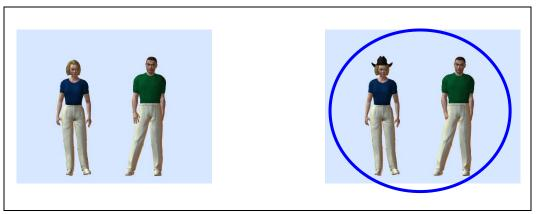
Item 3: Woman (not man) reading



(3) "Please reply to the following question without mentioning the woman. Just mention the man and say it in a way so that I can understand what is going on with the woman. Who is reading a book?"


Condition B: implicational topic (negative)

Item 1: Woman (not man) with hat (sheet for informant A)



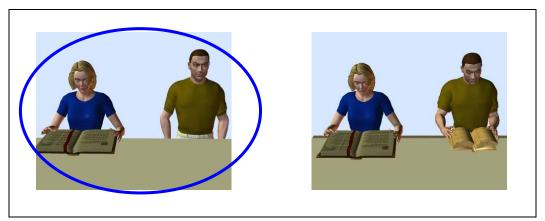
(4) (Addressing informant A) "Your partner has the same pictures as you. In your pair one picture is circled. Your partner has to find out which picture is circled and in order to do that he will ask you if the man in the circled picture has a hat. You will reply that he doesn't, which is clear in both pictures. Your task is to pronounce your reply in such a way that your partner will understand whether the other person in the picture has a hat or not and correspondingly he will understand which is the circled picture." (Addressing informant B) "Please ask your partner if the man has a hat."

Item 2: Boy (not girl) on the boat (sheet for informant A)



(5) (Addressing informant A) "Your partner has the same pictures as you. In your pair one picture is circled. Your partner has to find out which picture is circled and in order to do that he will ask you if the boy in the circled picture is on the boat. You will reply that he is, which is clear in both pictures. Your task is to pronounce your reply in such a way that your partner will understand whether the other person in the picture is on the boat or not and correspondingly he will understand which is the circled picture." (Addressing informant B) "Please ask your partner if the boy is on the boat."

Item 3: Woman (not man) reading (sheet for informant A)

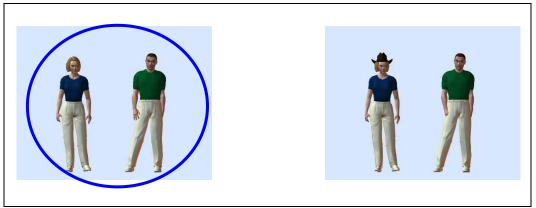


(6) (Addressing informant A) "Your partner has the same pictures as you. In your pair one picture is circled. Your partner has to find out which picture is circled and in order to do that he will ask you if the woman in the circled picture is reading a book. You will reply that she is, which is clear in both pictures.

Your task is to pronounce your reply in such a way that your partner will understand whether the other person in the picture is also reading or not and correspondingly he will understand which is the circled picture." (Addressing informant B) "Please ask your partner if the woman is reading a book."

Condition C: implicational topic (positive)


Item 1: Woman (also man) without hat (sheet for informant A)



(7) (Addressing informant A) "Your partner has the same pictures as you. In your pair, one picture is circled. Your partner has to find out which picture is circled and in order to do that he will ask you if the man in the circled picture has a hat. You will reply that he doesn't, which is clear in both pictures. Your task is to pronounce your reply in such a way that your partner will understand whether the other person in the picture has a hat or not and correspondingly he will understand which is the circled picture." (Addressing informant B) "Please ask your partner if the man has a hat."

Chapter 3

Item 2: Boy (also girl) on the boat (sheet for informant A)



(8) (Addressing informant A) "Your partner has the same pictures as you. In your pair, one picture is circled. Your partner has to find out which picture is circled and in order to do that he will ask you if the boy in the circled picture is on the boat. You will reply that he is, which is clear in both pictures. Your task is to pronounce your reply in such a way that your partner will understand whether the other person in the picture is on the boat or not and correspondingly he will understand which is the circled picture." (Addressing informant B) "Please ask your partner if the boy is on the boat."

Item 3: Woman (also man) reading (sheet for informant A)

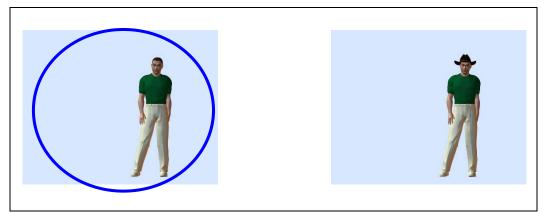


(9) (Addressing informant A) "Your partner has the same pictures as you. In your pair one picture is circled. Your partner has to find out which picture is circled and in order to do that he will ask you if the woman in the circled picture is reading a book. You will reply that she is, which is clear in both pictures.

Your task is to pronounce your reply in such a way that your partner will understand whether the other person in the picture is also reading a book or not and correspondingly he will understand which is the circled picture." (Addressing informant B) "Please ask your partner if the woman is reading a book."

Condition D: non-implicational

Item 1: Man without hat (sheet for informant A)



(10) (Addressing informant A) "Your partner has the same pictures as you. In your pair one picture is circled. Your partner has to find out which picture is circled and in order to do that he will ask you if the man in the circled picture has a hat. You will reply with a complete sentence so that your partner will understand which is the circled picture." (Addressing informant B) "Please ask your partner if the man has a hat."

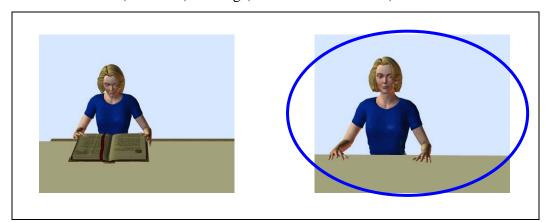
Chapter 3

Item 2: Boy (also girl) on the boat (sheet for informant A)



(11) (Addressing informant A) "Your partner has the same pictures as you. In your pair one picture is circled. Your partner has to find out which picture is circled and in order to do that he will ask you if the boy in the circled picture is on the boat. You will reply with a complete sentence so that your partner will understand which is the circled picture." (Addressing informant B) "Please ask your partner if the boy is on the boat."

Item 3: Woman (also man) reading (sheet for informant A)



(12) (Addressing informant A) "Your partner has the same pictures as you. In your pair one picture is circled. Your partner has to find out which picture is circled and in order to do that he will ask you if the woman in the circled picture is reading a book. You will reply with a complete sentence so that your partner will understand which is the circled picture." (Addressing informant B) "Please ask your partner if the woman is reading a book."

D' ('1 (' ' '	' /1 // 1'/'	1 '. \
Distribution in sessi	ions (letters=conditions	: niimbers=ifems)

	task 1	task 2	task 3
session 1	A1	B2	C3
session 2	A2	B3	D1
session 3	A3	C1	D2
session 4	B1	C2	D3

27 Surprises (Subject-Topic Interrelation)

type of task: question/answer (Conditions A, B, C, D)

participants: 1 informant

materials: 2 short films, 4 questions

objectives: subject as marked topic / unmarked topic / no topic / new

information

Outline

Subjects typically represent unmarked topics in subject-prominent languages (Li & Thompson 1976). This task investigates the subject under different topic properties (Conditions A and B) and compares it with non-topical subjects (Conditions C and D).

Condition A: contrastive subject (marked topic)

Condition B: subject as unmarked topic

Condition C: non-topical subject in all-new sentence (broad focus)

Condition D: non-topical subject as new information (narrow focus)

Procedure

Condition A: contrastive subject (marked topic)

The informant is asked to watch a short film (Item 1 or 2) in which something happens that does not happen in normal

Chapter 3

life. After she has watched it, she is asked to tell what kind of living being she expects to do what she has seen.

Condition B: subject as unmarked topic

The informant is asked to watch a short film (Item 1 or 2) in which the actor is doing something strange; she is then asked to tell in one sentence what the actor is doing.

Condition C: non-topical subject in all-new sentence (broad focus)

The informant is asked to watch a short film (Item 1 or 2). After she has seen it, she is asked to tell in one sentence what is happening.

Condition D: subject as new information (narrow focus)

The informant is asked to watch a short film (Item 1 or 2). After she has seen it, she is asked to tell in one sentence what is happening.

Materials

Item 1: Short film: 'Ball'

Description: A cow is playing with a ball.

Item 2: Short film: 'Fish'

Description: A fish in a bowl. A cat arrives. It appears that he wants to eat the fish. The fish barks and the cat runs away.

Condition A

(1) What kind of living being do you expect to do the action you have seen in the film? (Please form the sentence in the same style as this one: 'Birds fly, snakes don't.')

Condition B

(2) What is the cow (Item 1) / fish (Item 2) doing?

Condition C

(3) What is going on in the film?

Condition D

(4) Who is playing ball? (Item 1) / Who is barking? (Item 2)

Distribution in sessions (letter=condition; number=item)

	task 1	task 2
session 1	A1	B2
session 2	B1	C2
session 3	C1	D2
session 4	D1	A2

28 Doing (Action Given, Action Topic)

type of task: question/answer

participants: 1 informant

materials: 6 picture sheets, 8 questions

objectives: action given, action topic, action in contrast

Outline

The following questions may be used in a memory task. The items contain as representative cases two intransitives and two transitives (without overt object). The underlying assumption is that they are not differentiated in this construction. In languages that mark object elision, transitives will be marked as antipassives.

Chapter 3

Condition A: Action topic

This condition is expected to elicit expressions with verbtopic (schematically: "swimming, the child does it") or deaccentuated verbs, depending on language.

Condition B: Action given

A question with an experiential predicate is used in this condition. It is expected to induce expressions with verb-topic (schematically: "swimming, the child likes it"), verb-nominalization, or deaccentuated verbs, depending on language.

Procedure

The instructor gives the informant a sheet with two or three pictures and she reads a question. The following instruction is used:

"You will see some pictures and hear a question. Please give a natural answer."

Materials

Condition A: Action topic

Item 1: Swimming, walking/running







(1) I will name an activity and you will tell me which person is doing it. What about swimming?

Item 2: Drinking, smoking/eating







(2) I will name an activity and you will tell me which person is doing it. What about drinking?

Item 3: Walking, swimming/running







(3) I will name an activity and you will tell me which person is doing it. What about walking?

Item 4: Eating, drinking/smoking







(4) I will name an activity and you will tell me which person is doing it. What about eating?

Condition B: Action given

Item 5: Woman enjoying running





(5) In these scenes you see people running. Can you tell me who is enjoying it?

Item 6: Man enjoying running





(6) In these scenes you see people running. Can you tell me who is enjoying it?


Item 7: Man enjoying walking





(7) In these scenes you see people walking. Can you tell me who is enjoying it?

Item 8: Boy enjoying walking





(8) In these scenes you see people walking. Can you tell me who is enjoying it?

Distribution in sessions (letters=conditions; numbers=items)

	task 1	task 2
session 1	A1	B2
session 2	A2	В3
session 3	A3	B4
session 4	A4	B1

29 Influences (Question Priming)

type of task: question/answer

participants: 1 informant

materials: 4 pictures, 16 questions

objectives: impact of question's structure on the answer

Outline

The aim is to examine the impact of the structure of the question on the resulting answer. This experimental task will test the syntactic priming of the question by using questions of different types:

Condition A: simple active interrogative sentence

Condition B: simple passive interrogative sentence

Condition C: clefted active interrogative sentence

Condition D: clefted passive interrogative sentence

Procedure

The instructor shows the picture to the informant and asks a question.

The following instruction is used:

"You will see a picture and hear a question about this picture. Please give a spontaneous reply to this question."

Materials

Item 1: Hitting



Item 2: Kicking



Item 3: Pulling



Item 4: Pushing



Condition A: simple active interrogative sentence

(1)	Who is the woman hitting?	(Item 1)
(2)	Who is the girl kicking?	(Item 2)
(3)	Who is the boy pulling?	(Item 3)
(4)	Who is the woman pushing?	(Item 4)

Condition B: simple passive interrogative sentence

Conc	ittion b . simple passive interrogative sentence	
(5)	Who is being hit by the woman?	(Item 1)
(6)	Who is being kicked by the girl?	(Item 2)

(7)	Who is being pulled by the boy?	(Item 3)
(8)	Who is being pushed by the woman?	(Item 4)
Cond	lition C: clefted active interrogative sentence	
(9)	Who is it that the woman is hitting?	(Item 1)
(10)	Who is it that the girl is kicking?	(Item 2)
(11)	Who is it that the boy is pulling?	(Item 3)
(12)	Who is it that the woman is pushing?	(Item 4)
Cond	lition D: clefted passive interrogative sentence	
(13)	Who is it that is being hit by the woman?	(Item 1)
(14)	Who is it that is being kicked by the girl?	(Item 2)

Distribution in sessions (letter=condition; number=item)

(15) Who is it that is being pulled by the boy?

(16) Who is it that is being pushed by the woman?

	task 1	task 2	task 3	task 4
session 1	A1	B2	C3	D4
session 2	D1	A2	В3	C4
session 3	C1	D2	A3	B4
session 4	B1	C2	D3	A4

(Item 3)

(Item 4)

Chapter 4. Translation tasks

This Chapter contains four questionnaires for the elicitation of single sentences, question/answer pairs, and statement/reaction pairs through translation. The sentences should be translated into the object language by a native speaker and be recorded. The first section contains a number of elementary sentences for the identification of the basic intonational properties of the language. The second and third sections are devoted to focus and topic respectively. The last section is a questionnaire on quantifiers.

1 Basic Intonational Properties

This questionnaire was developed by the Split Noun Phrase Project (University of Potsdam). The words and sentences used in the following tasks are designed to reveal the basic intonational properties of the language, such as stress and phrasing, and at least some of the basic information structural properties, such as focus and topic. They should be pronounced with clearly realized accents and phrase boundaries, in a slow rhythm, but without being unnatural. Feel free to change the word order, or to add particles if this renders the sentences better.

1.1 Word

Pronounce a few monosyllabic, disyllabic, trisyllabic and longer words alone. If the language has lexical stress or tones, please give all possibilities for the location of lexical stress, as well as all tones.

1.2 Intransitive sentence

(1) The child is laughing (or, The woman slept, or, The man dances...). Provide different intonational patterns as answers to different questions:

Focus-eliciting:

- (2) Who is laughing?
- (3) What is the child doing?
- (4) What is happening?

Topic-eliciting:

(5) There is a child and a woman in the context. What are they doing?(Answer with a contrastive topic: the child is laughing but the woman is crying)

1.3 Transitive sentence

(6) A woman is drinking water (or, The lion killed the antelope, or, The dog chases the cat...).

Focus-eliciting:

- (7) Who is drinking water?
- (8) What is the woman doing?
- (9) What is the woman drinking?
- (10) What is happening?

Topic-eliciting:

(11) There is a woman and a man in the context. What are they doing?(Answer with a contrastive topic: the woman is drinking water but the man is sleeping)

1.4 Ditransitive sentence

(12) A woman is giving a book to her mother (or, A man is taking fruit from a tree, Mary is introducing her husband to her friend...).

Focus-eliciting:

- (13) Who is giving a book to her mother?
- (14) What is the woman doing?

Chapter 4 207

- (15) What is the woman giving to her mother?
- (16) To whom is the woman giving a book?
- (17) Who is giving what to her mother?
- (18) Who is giving what and to whom?
- (19) What is happening?

Topic-eliciting:

(20) There is a book and an umbrella in the context. What is happening?

(Answer with a contrastive topic: it is a book that the woman is giving to her mother but it is an umbrella that the man is giving to his)

1.5 Sentence with adjuncts and modifiers

(21) A tall man is smoking by the river.

Focus-eliciting:

- (22) Who is smoking by the river?
- (23) What is the man doing?
- (24) Where is the man smoking?
- (25) Who is smoking and where?
- (26) What is happening?

Topic-eliciting:

(27) There is a tall man and a short man in the context. What are they doing?

(Answer with a contrastive topic: the tall man is smoking by the river but the short man has already gone)

1.6 Only as a focus operator

- (28) Only John has eaten a banana.
- (29) John has only bought the book (he did not write it).
- (30) John has only watered the plants (he watered only the plants and not the trees).

1.7 Also as a focus operator

- (31) John also has eaten a banana.
- (32) John has also bought the book (on top of reading it).
- (33) John has also watered the plants (John fed the animals earlier).
- (34) John has also watered the plants (he watered the trees earlier).

1.8 Even as a focus operator

- (35) Even John has eaten a banana (Mary and Bill also ate a banana).
- (36) John has even bought the book (after having written it).
- (37) John has even watered the plants (he did a lot in the house earlier).
- (38) John has even watered the plants (he watered the trees, the vegetables, the flowers...)

1.9 Negation

- (39) The child is not sleeping
- (40) Neither the woman nor the man is giving a book to their mother
- (41) There is no man smoking by the river
- (42) John did not also buy the book

1.10 Subordinate clause

- (43) When Peter was a child, he used to meet his friends after school and play with them for hours.
- (44) Mary has heard the rumor that John will become the president

1.11 Questions

- (45) Who came?
- (46) What did Mary drink?
- (47) Who gave what to whom?

Chapter 4 209

- (48) Where did the man smoke?
- (49) Did Mary come?
- (50) Is it raining?
- (51) Do you want coffee or tea?

2 Focus Translation

This translation task is meant as a tool to get an idea about the basics of focus expressions in the object language. Furthermore, it provides comparative material for the data collection gathered through the experimental tasks.

The focus translation is structured mainly according to information structural categories. In the short first part (I.), which is constructed as a monologue, context information that is needed for the appropriate packaging of the sentence is given in brackets. It is not necessary to translate it. In the major second part (II.), which is constructed as a dialogue between two speakers, the linguistic context (i.e. the first sentence) always has to be translated. It is provided either by a question (II.I) or by a statement (II.II). In order to avoid interference from the English structure, the salient part of the reply is given as keyword and only sometimes provided with an example. It is important that it does not suffice to translate just the keyword, rather the interviewer should pay attention to get always natural expressions in the target language. If elliptic reactions are considered as most appropriate (like "What did you eat?" "Rice with beans."), they should be elicited, but a more complete reply should be added, too (like "What did you eat?" "I ate rice with beans."). The data should be recorded.

The focus translation cannot consider every relevant question concerning information structure and it cannot foresee the specific properties of the object languages. Therefore, it has to be developed further according to these

properties and specific research interests. For example, the following criteria can be tested more systematically, because in some languages they affect focus expressions (Dik 1997, Drubig and Schaffar 2001):

- tense / aspect / mood / polarity (the focus translation contains utterances mainly in the perfective / past)
- discourse roles (participants, referents) (the focus translation part contains mainly referents / 3rd person sg.)
- animacy hierarchy
- referentiality

2.1 Monologue

2.1.1 All new/presentation

- (1) Once upon a time, there was an old man. (He lived alone in his house.

 One day, somebody knocked at his door.)
- (2) (You are talking about the profession of your family members: parents, grandparents, sister)And now for my brother, he is a teacher in [major town].
- (3) Once upon a time, there was a man with five wives.
- (4) (You are working at a radio station reading the news) There was major flooding in Germany. Many people have lost their houses.
- (5) (Your car has broken down and you see your friend at the other side of the road) Hey [name], please come here and help me. My car has broken down.
- (6) There is a book on the table.

2.1.2 Parallel Contrast

- (7) An African farmer met a European farmer.
- (8) The dancing competition will be held between a group of male students and a group of female students.

2.2 Dialogue

2.2.1 Question-answer

New information

- (9) What happened?
 - My car broke down.
- (10) What happened?
 - A child was born.
- (11) What is happening?
 - [children are eating fruit, the girls bananas, the boys oranges]
- (12) What is happening?
 - [boys are carving wood]
- (13) What is happening?
 - [a dog is chasing a boy]
- (14) What happened?
 - [a man played with a ball]
- (15) What happened?
 - [a cow played with a ball]
- (16) What happened?
 - [the woman bought oranges for her child]
- (17) What is happening?
 - [a dog is biting a man]

(18) What is happening?[a fat boy is carrying a girl]

(19) What is happening?[two boys are carrying a log]

(20) What happened? [somebody jumped into water]

(21) What happened?[a glass has fallen down and broken]

(22) What happened?[the old house collapsed]

(23) What happened? [my child fell sick]

(24) What happened?[they stole the computer]

(25) What will happen?[the boy will fall off the tree]

(26) What could happen?[the dog might catch the boy]

(27) What happened?[a woman ate the beans]

(28) What happened?[the woman ate unripe beans and got sick]

(29) What happened?[The woman called someone]

(30) What happened yesterday?

[They beat my friend's child]

(31) What happened yesterday? [They cut down the tree]

(32)	What happened yesterday?
	[they killed a dog]
(33)	What happened?
	[a woman hit Peter]
(34)	What happened?
	[Mary hit Peter]
(35)	What happened to Peter?
	[Mary slapped him on his cheek]
(36)	What happened during the last rainy season?
	[many houses collapsed]
(37)	What happened?
	[I turned off the computer]
(38)	What's that?
	[a book]
(39)	What's that over there?
	[a house]
(40)	Who ate the beans?
	[a woman]
(41)	Who ate the beans?
	[the woman]
(42)	Who ate the beans?
	[that woman (over there)]
(43)	Who ate the beans?
	[the tall woman]
(44)	Who ate the beans?
	[two women]
(45)	Who ate the beans?
	[all women]

(46)	Who ate the beans?	
	[the woman's goat]	
(47)	Who ate the beans?	

[Mary]

(48) What did the woman eat? [beans]

(49) What did the woman eat? [unripe beans]

(50) What did the woman eat? [George's beans]

(51) Whose trousers have been torn? [the boy's (trousers)]

(52) Whom did the woman call? [George]

(53) Who called George? [a woman]

(54) Where did the woman go to? [to Europe]

(55) Who are you washing the car for? [for my father]

(56) What do you need the bricks for? [for the house we are going to build]

(57) What do you need the bricks for? [for the new house]

(58) How many brothers do you want to buy school uniforms for? [for four brothers]

(59) Whose child is the ticket for? [for my friend's (child)]

Chapter 4		
(60)	Who's the letter for?	
	[for Mary]	
(61)	Whose child has been beaten?	
	[my friend's (child)]	
(62)	When did the woman eat the last time?	
	[yesterday]	
(63)	When did the woman eat?	
	[before her husband came home]	
(64)	When did the woman eat?	
	[after her husband came home]	
(65)	What did the woman eat with?	
	[with a spoon]	
(66)	Where did the woman eat yesterday?	
	[on the road]	
(67)	Where did the woman have dinner?	
	[in that restaurant (over there)]	
(68)	Where did the woman eat?	
	[in a cheap restaurant]	
(69)	How did the woman eat?	
	[greedily]	
(70)	Why did the woman eat the beans?	
	[because she was hungry]	
(71)	What did the woman do?	
	[ate beans]	
(72)	Has she eaten yet or will she eat?	
	[will (eat)]	
(73)	Is he bringing the table or sending it?	
	[is sending]	

New information: multiple

- (74) Who hit whom? [Mary hit Peter.]
- (75) Who hit whom?[Mary hit Jenny's brother.]
- (76) Who hit Peter where?[Mary hit him on his cheek.]
- (77) Who hit Peter where?[Mary hit him in the kitchen.]
- (78) Who did what?
 [Mary hit Peter.]
- (79) Whom did Mary hit where? [She hit Peter in his face.]
- (80) What did Mary do to whom? [She hit Peter.]
- (81) What did Mary do when? [She hit Peter yesterday.]

New information: embedded sentence

- (82) What did she say?[they cut down a tree (Ex. She said they cut down a tree.)]
- (83) Who, she said, cut down a tree? [they]
- (84) What, she said, did they do to a tree? [cut down]
- (85) What, she said, did they cut down? [a tree]

(86) The woman said they hit John.[No, she said she is going to leave.]

Parallel contrast

(87) I know that Sue and Agnes bought a Toyota and a Benz. But who bought what?

[Sue bought the Toyota, Agnes bought the Benz.]

(88) What about your children, what subjects do they like? [The older one likes math, the younger one likes literature.]

Selection

- (89) (A new-born child): What is it, a boy or a girl? [a boy]
- (90) Who broke the pot, you or your brother? [my brother]
- (91) Which house collapsed, the new one or the old one? [the old (one)]
- (92) How many houses collapsed during the last rainy season? [many (houses)]
- (93) Which tire burst, the tire of your bike or of your car? [(the tire) of my car]
- (94) Who fell sick, your child or your wife? [(my) child]
- (95) Who hit Peter, Mary or Susan?[Mary]
- (96) Who hit Peter, Mary or Susan?[Mary didn't hit (Peter), Susan didn't hit (him) either. /Neither (of them hit him).]

(97) Do you want tea or coffee? [tea]

- (98) Who do you like better, me or him? [him]
- (99) Do you want this one here or that one over there? [that one over there]
- (100) Do you want the white or the black clothes? [the white (clothes)]
- (101) Do you want two or three pieces of sugar? [two]
- (102) Do you prefer his or my car? [his (car)]
- (103) Do you prefer his shirt or his trousers? [(his) shirt]
- (104) Did you hit Peter or John? [John]
- (105) When did she buy the beans, on Monday or on Tuesday? [on Monday]
- (106) Where do you buy dresses at a good price, in a shop or at the market? [at the market]
- (107) Are the boys and girls eating fruit in the early or in the late morning? [in the early (morning)]
- (108) Did the football player score two or three times? [two times]
- (109) Are the boys and girls eating the fruit slowly or quickly? [slowly]
- (110) Why are you carrying the bricks into town for building or selling? [for selling]

```
(111) Are the boys carrying or pushing the log?
      [are carrying]
(112) Did he win or lose the game?
      [won]
(113) Are they killing the dog or have they killed it?
      [are killing]
(114) Did you switch the computer on or off?
      [off]
(115) Is the book on or under the table?
      [under (the table)]
(116) Did you put the eggs on or inside the bag?
      [on (the bag)]
Truth value: confirmation/contradiction
(117) This woman ate the beans.
      [not this (woman)]
(118) The woman hit her husband.
      [not her husband]
(119) He limped (, didn't he)?
      a) [yes (Ex: He did limp.)]
      b) [no (Ex: No, he didn't limp.)]
(120) They stole it (, didn't they)?
      a) [yes (Ex: They did (steal it).)]
      b) [no (Ex: No, they didn't (steal it).)]
(121) They didn't steal it (, did they)?
      a) [yes (Ex: They didn't (steal it).)]
      b) [no (Ex: No, they did (steal it).)]
```

(122)	The woman ate the beans (, didn't she)?
	a) [yes]
	b) [no]
(123)	The woman ate the beans (, didn't she)?
	[not ate, but cooked]
(124)	Did you turn the computer on?
	a) [yes]
	b) [no]
(125)	Did the woman eat the beans?
	a) [yes]
	b) [no]
(126)	Did they steal the computer?
	a) [yes]
	b) [no]
2.2.2	Statement-Reaction
Rejec	tion/correction
(127)	The woman ate the beans.
	[her sister (Ex: No, her sister ate them.)]
(128)	She ate the beans.
	[I]
(129)	This woman ate the beans.
	[not this woman, but I (Ex: No, this woman didn't eat the beans, I did.)]
(130)	This woman ate the beans.
	[not this (woman)]
(131)	The short woman ate the beans.
	[not the short (woman), but the tall (one)]

- (132) Two women ate the beans.
 - a) [not two (women)]
 - b) [three (women)]
- (133) Mary ate the beans. [not Mary, but John.]
- (134) The woman ate the beans. [the rice]
- (135) The woman ate these beans. [those (beans over there)]
- (136) The woman ate the black beans.

 [not the black (beans), but the red (ones)]
- (137) The woman ate few beans. [many]
- (138) The woman cooked the beans for her child. [not for him/her child, but for Mary]
- (139) The woman cooked the beans for her child. [not for her child, but for her husband]
- (140) The woman cooked the beans for him. [not for him, but for us]
- (141) The woman cooked the beans for that child. [not for that (child), but for this (child)]
- (142) The woman cooked the beans for him. [for herself]
- (143) The woman cooked the beans for the small child. [for the tall (child)]
- (144) The woman cooked the beans for the small child. [for the small dog]

(145) The woman cooked the beans for her sister's child. [for her friend's child]

(146) The woman cooked the beans for her sister's child. [for her sister's husband]

(147) The woman ate the beans yesterday. [the day before yesterday]

(148) The woman bought the beans in this store. [in that (store) over there]

(149) The woman bought the beans in the new store. [not in the new (store), but in the old (store)]

(150) The woman found the beans easily. [with difficulty]

(151) The woman ate the beans when it was dark. [before it got dark]

(152) They ate the beans.

[not ate (the beans), but drank the water]

(153) The boy fell off a roof. [no, off a tree]

(154) The boy's trousers have been torn. [no (his/the boy's) shirt]

(155) The black horse is leading now. [the white (horse)]

(156) Two girls are reading a book.

[a boy and a girl]

(157) Two girls are reading a book. [three (girls)]

(158) My father's house is big.

[not your his/father's house, but his car]

(159) My father's house is bigger than your father's house. [not your father's house, but your uncle's (house)]

(160) The man took the girl's book.

[the boy's (book)]

(161) The man took the girl's book.

[the (girl's) bag]

(162) The woman hit Peter.

[John (Ex. The woman hit John.)]

(163) The woman hit Peter.

[called]

(164) The woman has hit Peter.

[not yet]

(165) The woman has hit Peter.

[will hit]

(166) Did you switch the computer on?

[not on, but off]

Restriction

(167) The girl and the woman bought the beans.

[only the girl]

(168) The woman bought the oranges and the beans.

[only the beans]

(169) The woman bought the oranges and the beans for her child.

[only oranges]

(170) The woman bought the beans for the children and the elders.

[only for the elders]

(171) The woman bought the beans yesterday and today.

[only today]

(172) The woman bought the beans at the market and at the supermarket. [only at the supermarket]

(173) The woman pushed and hit Peter.

[only pushed]

(174) The woman switched the computer on and off.

[only off]

(175) The woman washed the beans three times.

[only two times]

Expansion

(176) The woman ate the beans.

[the girl too]

(177) The woman ate the oranges.

[the beans too]

(178) The woman cooked rice for her child.

[beans too]

(179) The woman cooked the beans for her child.

[for the elders too]

(180) The woman cooked the beans yesterday.

[today too]

(181) The woman bought the beans at the market.

[at the supermarket too]

(182) The woman cooked the beans for four children.

[for more than four children]

(183) The woman hit Peter.

[she also pushed]

Truth value: confirmation/contradiction

- (184) They didn't steal it.
 - a) [yes (Ex: Yes, they did not steal it.)]
 - b) [no (Ex: No, they did steal it.)]
- (185) They didn't eat the beans.
 - a) [yes (Ex: Yes, they didn't eat them.)]
 - b) [no (Ex: No, they did eat them.)]
- (186) The woman ate the beans.
 - a) [yes (Ex: Yes, she did eat them.)]
 - b) [no (Ex: No, she didn't eat them.)]
- (187) My father's house is big.
 - a) [no]
 - b) [yes]
- (188) My father's house is bigger than your father's house.
 - a) [yes]
 - b) [no]
- (189) The woman hit Peter.
 - a) [yes]
 - b) [no]

3 Topic Translation

Please translate the following sentences. Take care that the unit that is marked 'topic' is indeed interpreted as a topic, that is, what one considers the sentence to be about (Reinhart 1981).

3.1 Hypernymic topic

(1) What did your grandmother do? [The lady] $_{TOP}$ made lamb curry.

- (2) What about the lamb curry? [That dish]_{TOP} was cooked by my grandmother.
- (3) What happened to your son? [The boy]_{TOP} stumbled on a rock.

3.2 Repeated topic

- (4) What did the lady do? [The lady]_{TOP} made lamb curry.
- (5) What about that dish? [That dish]_{TOP} was cooked by my grandmother.
- (6) What happened to the boy? [The boy]_{TOP} stumbled on a rock.

3.3 Pronoun topic

- (7) What did your grandmother do? [She]_{TOP} made lamb curry.
- (8) What about the lamb curry? [It]_{TOP} was cooked by my grandmother.
- (9) What happened to your son? $[He]_{TOP}$ stumbled on a rock.

3.4 Topic change in narration

- (10) We had a really delicious dinner. [The lady]_{TOP} made lamb curry.
- (11) Small wonder you had an upset stomach. [That dish]_{TOP} was cooked by my grandmother.
- (12) That playground is not safe. [The boy]_{TOP} stumbled on a rock.

3.5 Parallel and partial topic

- (13) The Joneses know how to make a delicious meal. [The lady]_{TOP} made lamb curry, and [her husband]_{TOP} prepared a fruit salad.
- (14) These dishes are both delicious. [That dish]_{TOP} was cooked by my grandmother, and [this dish]_{TOP} was prepared by Maria.
- (15) Our kids got hurt. [The boy] $_{TOP}$ stumbled on a rock, and [the girl] $_{TOP}$ was stung by a bee.

3.6 Partial and implicational topic

(16) Did those people all cook something? [The lady]_{TOP} made lamb curry. {implying that the other people did not cook anything}

- (17) Who cooked all the dishes? [That dish]_{TOP} was cooked by my grandmother. {implying that she did not cook the other dishes}
- (18) I heard that the kids got hurt. [The boy]_{TOP} stumbled on a rock. {implying that the other kids did not get hurt}

3.7 Topic in embedded clauses

- (19) I went to visit my grandmother. I was delighted that [the lady]_{TOP} made lamb curry.
- (20) I thought that the lamb curry was made by a professional cook. I was astonished that [that dish]_{TOP} was cooked by my grandmother.
- (21) He told me that his son was very athletic. I was surprised that [the boy]_{TOP} stumbled on a rock.

3.8 Bridging topic

- (22) She was brought to the hospital. [The doctor]_{TOP} told her it was nothing serious. {A hospital implies the existence of a doctor.}
- (23) He doesn't like his job anymore. [His boss]_{TOP} told him he doesn't work hard enough. {A job implies the existence of a boss.}
- (24) She studied math at the university. [The professor]_{TOP} told her she was brilliant. {A university implies the existence of a professor.}

3.9 Double topic

(25) Why is the boy angry at the rock? [The rock]_{TOP}, [the boy]_{TOP} stumbled on (it).

3.10 Some further constructions

- (26) [Elephants]_{TOP}, their trunks are big.
- (27) [That child] $_{TOP}$, he bought tomatoes.
- (28) [That child]_{TOP}, his mother bought tomatoes.
- (29) [Music]_{TOP}, my brother prefers Bach.
- (30) [Tea]_{TOP}, my brother prefers ice tea.
- (31) [Yesterday]_{TOP}, I bought tomatoes.
- (32) [When you called]_{TOP}, I was taking a bath.
- (33) [In the city] $_{TOP}$, you can buy medicine.
- (34) [In my dream]_{TOP}, my father was a tiger.
- (35) [At school]_{TOP}, I like to study mathematics.
- (36) [School]_{TOP}, I like to study mathematics.
- (37) [Physically]_{TOP}, he appears to be fine.

4 Quantifiers

This test only works for languages that mark topics morphologically (or unambiguously syntactically) or by a specific topic construction (e.g., left dislocation in German, see below). The target sentences below have to be translated into the respective language to be tested. The subject is then asked to mark whether the sentences are grammatical or not. The target structures are the following:

- (weak) wide scope quantifier sg: a cat TOP sleeps.
- (weak) wide scope quantifier pl: 3 cats TOP sleep.
- strong (collective) wide scope quantifier: all TOP cats sleep.
- weak non-ws quantifier mon. increasing: more than 3 cats TOP sleep.
- weak non-ws quantifier mon. decreasing: less than 3 cats TOP sleep.
- weak non-ws quantifier non-monotonic: exactly 3 cats TOP sleep.

• strong non-ws quantifier: almost all cats TOP sleep.

This task was developed by Cornelia Endriss and Stefan Hinterwimmer.

4.1 Task A

Translate the following sentences into the object language using topic constructions.

There are some cats in the garden...

- (1) A cat sleeps.
- (2) 3 cats sleep.
- (3) All cats sleep.
- (4) More than 3 cats sleep.
- (5) Less than 3 cats sleep.
- (6) Exactly 3 cats sleep.
- (7) Almost all cats sleep.

Are these sentences grammatical?

Illustrative translation in German	Grammaticality
Eine Katze, die schläft.	ok
Drei Katzen, die schlafen.	ok
Alle Katzen, die schlafen.	?
Mehr als drei Katzen, die schlafen.	*
Weniger als drei Katzen, die schlafen.	*
Genau drei Katzen, die schlafen.	*
Ungefähr alle Katzen, die schlafen.	*

4.2 Task B

Adverbial quantification is tested. How do these languages realize different scope readings, which in English are encoded by information structure? Translate the following sentences (+ interpretative questions, see below).

- (1) A dog usually has green EYES.
- Is (1) a possible answer to the following question: "What property does a dog usually have?"
- Can (1) also answer the following question: "Which animal usually has green eyes?"
- (2) A DOG usually has green eyes.
- Is (2) a possible answer to the following question: "Which animal usually has green eyes?"
- Can (2) also answer the following question: "What property does a dog usually have?"
- (3) Politicians are usually corRUPT.

Is the following interpretation possible for (3)? "Most politicians are corrupt."

Can (3) also be interpreted as: "Most corrupt people are politicians."

(4) PoliTIcians are usually corrupt.

Is the following interpretation possible for (4): "Most corrupt people are politicians."

Can (4) also be interpreted as: "Most politicians are corrupt."

Chapter 5. Information structure summary survey

The aim of this short information structure survey is to facilitate interpretation of syntactic, morphological and prosodic aspects of the data collected using the main questionnaire (the experimental and translation tasks).

1 Preliminaries

The summary survey provides an overview of the range of possible reflexes of information structure that have been observed in the world's languages and invites the researcher to reflect on possible uses of these reflexes in their language.

The survey points out possible typologically relevant categories into which a language may fall (such as a language with or without 'fixed word order') and directs the researcher to which parts of the questionnaire should provide evidence to help decide into which typological category their language falls in each case. The possible reflexes treated are syntactic, morphological and prosodic. To conclude, a set of information structure categories is provided (such as different nuances of focus or topic), so that the researcher can draw up a consolidated list of which information structure strategies (syntactic, morphological and prosodic) are used in their language to express each information structure category.

The summary survey thus aims to provide an initial indication of the mapping between form and function in the expression of information structure in a particular language, as observed in the data collected using QUIS.

2 Syntax

2.1 Constituent order

Languages can be classified as those that have rigid constituent order and those that have flexible constituent order (Van Valin 1999). If a language allows for different orders, there are different possible ways in which these orders may be influenced by information structure that have to be distinguished on the basis of the empirical evidence:

- Some positions in the clause are used to express particular pragmatic functions, e.g., topic positions or focus positions.
- Information structure may influence word order not by means of designated positions, but by imposing certain constraints on the ordering of information, such as 'given information precedes new information', or, 'focused arguments appear adjacent to the verb'.
- Some word orders may not be induced by a single pragmatic feature on one constituent (e.g., focus on the agent), but by a combination of features on more than one constituent (e.g., focus on the agent and given patient).

A change of constituent order may not be obligatory in order to encode a particular information structural function, since some functions can be also (or only) encoded in situ (see examples on focus in Drubig 2003).

The following types of deviation from canonical constituent order should be distinguished (for discussion and illustrative examples see Ward & Birner 2004):

- preposing/postposing: some constituent appears to the left or to the right of its canonical position.
- dislocation: some constituent appears outside the clause boundaries
 (either to the left or to the right); the criteria for identifying clause
 boundaries are language specific, but a common criterion for dislocation

is the occurrence of a coreferential pronoun in the canonical position of the constituent. An interesting question with respect to dislocation is the degree of syntactic integration of the dislocated constituent to the clause; the test for syntactic integration is case marking: does the dislocated constituent bear the same case that it would have within the clause?

reversal: mutual change of position between two constituents, i.e. the one constituent takes the position of the other.

Questions:

How do you characterize the object language with respect to the above typology? Which deviations from the canonical word order are attested in the corpus and in which discourse conditions do they occur?

The following experiments of the QUIS can help you to identify the word order properties of your language:

Givenness and word order

- Visibility. Does givenness influence constituent order?
- Eventives; Surprises; Event Cards; Guiding. Do 'all new' sentences differ from canonical constituent order? (a phenomenon observed in some nonverb-initial languages is a preference for verb initial constructions in this context, for example.)
- Giving; Birthday party. Is the constituent order of ditransitives influenced by givenness?
- Locations; Static localization; Dynamic localization. Is the constituent order of locative expressions influenced by givenness?

Focus and word order

Anima; Contrast; Drama; Focus Cards; Fairy Tale; Map task; Tell a Story.
 What is the impact of focus on constituent order? Are there differences between contrastive and new information focus? Is there evidence of

exhaustivity as a factor (exhaustive answers may be triggered through alternative questions)?

Topic types and word order

Do the following types of topic have different constituent order properties than the familiarity topics?

- Fairy Tale; Path descriptions; Surprises. Do unmarked and marked topics occupy the same position in the sentence?
- Fairy Tale; Surprises; Who does what? Are contrastive topics encoded in a salient position in the sentence?
- *Groups*. Are partial topics encoded in a salient position in the sentence?
- Indirect. Are implicational topics encoded in a salient position in the sentence?
- Connections. Are bridging topics encoded in a salient position in the sentence?
- Events in places. What is the position of topical adjuncts?

For each observation, please give one or more examples from the database (Data Number).

2.2 Voice

Voice is a means to change the subcategorization frame of the verb. Voice is relevant for the study of information structure to the degree that the choice of voice is determined by pragmatic factors. In this respect, two voice oppositions are here at issue: the passive/active opposition (see Keenan 1987, Siewierska 1984) and the inverse/direct voice opposition (see Aissen 1997, 1999).

It has been observed that choice of subject and consequently of voice is determined by the discourse status of the involved participants (due to the

preference for given subjects, see Chafe 1976). The choice of subject interferes with the choice of order, i.e. – at least for some languages – the choice of voice is determined by the "given first" preference without needing to establish an independent "given subject" principle. Hence, it is an interesting empirical issue for languages in which subjects are not (or not always) sentence initial to identify the principles that determine the choice of voice.

Questions:

After giving a structural description of the voice opposition in the object language, please answer the following questions:

Passive voice:

- Visibility. Do the conditions "given patient", "inanimate agent", and "unidentifiable agent" induce passive sentences?

Pragmatic inverse voice:

- Visibility. Do the conditions "given patient", "inanimate agent", and "unidentifiable agent" induce inverse sentences?
- Anima; Focus Cards. Is inverse voice produced whenever the agent is less given than the patient?

What is the interaction between choice of voice and choice of word order? Does choice of voice also imply choice of word order in your data?

Please give one or more examples of this phenomenon from the database (Data Number).

2.3 Cleft constructions

In cleft sentences, the focused information is placed in the matrix clause and the background information is expressed through the relative clause. Cleft

constructions may have different structural properties (e.g. it-clefts vs. pseudoclefts) and information structural functions (see Drubig 2003, Lambrecht 2001).

Questions:

After giving a structural description of the types of cleft constructions that are available in the object language, please identify their information structural properties by observing their occurrence in the data set.

Do the constructions at issue equally occur with all arguments or are there subject-object asymmetries?

Please give one or more examples of this phenomenon from the database (Data Number).

2.4 Further phenomena

A number of related phenomena are not accounted for in this survey:

- noun incorporation,
- definiteness,
- pronominalization,
- ellipsis.

Question:

Are there any further phenomena in your data set that show the influence of information structure?

Please give one or more examples of this phenomenon from the database (Data Number).

3 Morphology

Several morphological phenomena interact with information structure, e.g. case (see case drop and case spreading in East Asian languages etc.), agreement (drop of agreement markers in Mayan languages, pragmatic conditioning of agreement in some Daghestanian languages, in Bantu languages, etc.), obligatory topic marking in East Asian languages, nominal templates in polysynthetic languages, etc. General morphological marking of focal information (sometimes also / rather of background information) is especially known from African languages (Wolof, Somali, Gur, Kwa, etc.) and displays a high diversity with regard to position of focus marking, occurrences and restrictions and possible semantic components. Furthermore, focus sensitive particles (like restrictive "only") can be found in all languages of the world.

Questions:

After giving a structural description of the morphological marking of information structure, please consider the following parts of the experimental data in order to identify its function:

Morphological marking of information status:

– Changes; Giving; Visibility; Locations; Sequences; Dynamic Localization.
Does the status of givenness influence the morphological shape of information (definite or background marker, etc.)?

Morphological marking of focus:

- Anima; Drama; Fairy Tale; Focus Cards; Map Task; Tell a Story. Do contexts triggering contrastive and new information focus equally generate the occurrence of the focus marker? Do you have evidence for exhaustivity (see answers to alternative questions)?

Morphological marking of topic:

- Visibility; Changes; Anima; Focus Cards. Does givenness induce topic marking?
- Fairy Tale; Who does what? Does the topic marker apply with contrastive topics?
- Groups; Indirect; Connections. Does the topic marker apply with not afore mentioned but inferred information (partial topics, implicational topics, bridging topics)?

Does the morphological marking apply to other parts of the sentences than the topic or focus element? Which kind of restrictions operate on the morphological marking (check different moods, polarity, etc.)?

For the morphological markers you identified so far, are there any correlations with particular word order phenomena (see Section 2.1)? (e.g., topic suffixes may delimit only sentence initial constituents).

For each observation, please give one or more examples from the database (Data Number).

4 Prosody

The prosodic reflexes of information structure can be identified from the perceptual intuitions and interpretations of native speakers and from systematic inspection of speech data in the form of an F0 contour and spectrogram extracted from sound files. There are at least four ways in which languages have been observed to use intonational prosody to express information structure categories:

- (a) Presence vs. absence of intonational pitch accents
- (b) Different types of intonational pitch accent

- (c) Variation in the pitch range of pitch accents/lexical tones
- (d) Changes in prosodic phrasing

Although variation in a) (presence vs. absence of pitch accents) is mostly only seen in intonation languages, variation in b), c) and d) (use of 'special' pitch accents or tones, and changes in pitch range or phrasing) are observed in languages of *all prosodic types*, including tone languages and lexical pitch accent languages.

An intonational pitch accent is a pitch movement in an intonation language which is associated with the stressed syllable of an accented word. Prosodic phrasing is commonly marked by tonal cues such as special 'phrase tones' at the beginning and/or end of a phrase, lengthening of the stressed syllable of phrase-final words and perhaps 'final lowering' of the final pitch accent in a phrase (Pierrehumbert and Beckman 1988). In addition in many languages the segmental phonology displays sensitivity to prosodic phrasing, such as failure of a phonological process to apply across a phrase boundary (Nespor and Vogel 1986).

Prosodic reflexes of information structure have been observed for the expression of different types of *focus* and *topic*, to distinguish *categorical* utterances (topic-comment) from *thetic* utterances where the information is presented as a single information structural unit, as well as to indicate the distinction between *given/new*. Any of the above reflexes (or all of them, or indeed none of them) may be observed in the target language on any information structure category.

4.1 Presence vs. absence of pitch accents

In many intonation languages the presence of a pitch accent is an indication of phrase-level prominence or 'phrasal stress'. The main prominence in a phrase, sometimes called the *nucleus*, may have a fixed position or may be allowed to

occur anywhere in the phrase. Usually, if the nuclear prominence moves, it moves to indicate focus on a particular word (or on a constituent phrase which that word is part of). Alternatively, in some languages information structure can be expressed by *failing* to put a pitch accent on a word which ordinarily you would expect to bear an accent. For example if usually the last word in a phrase always bears an accent, 'de-accenting' of that word can be used to indicate its information status. Variation in the distribution of pitch accents has also been shown to vary cross-linguistically in thetic vs. categorical sentences. (See Ladd 1996 for an overview).

Ouestion:

Can you think of information structure relevant instances where the distribution of pitch accents is altered, by adding, moving or deleting accents? In which contexts do these alterations occur?

For movement of nuclear prominence and/or de-accenting:

- Animal Game; Birthday Party; Properties. Look for movement of the main prominence of a phrase from its usual position onto a focussed word. Look at words which are given (repeated from a previous picture in a sequence), is there any evidence (f0 contour, auditory impression) that words in this position are de-accented or are less prominent?
- Visibility; Changes; Anima; Focus Cards. Is there any evidence (f0 contour, auditory impression) of movement of the main prominence on to a focussed word, or of de-accenting following a focused word? Are there differences between contrastive focus and information focus? Is the prosodic strategy used only with canonical word order (when there is no syntactic movement) or is there a shift in the position of main prominence as well as a change in word order to express focus? Does any prosodic strategy apply in addition to morphological information structural marking?

- *Eventives; Event Cards; Surprises*. Is there any evidence (f0 contour, auditory impression) of variation in the positioning of pitch accents or of the main prominence between thetic and categorical sentences?

Near-naturalistic discourse

– Drama; Fairy Tale; Guiding; Map Task; Path Descriptions; Tell a Story. Do you see any of the generalizations from the controlled tasks above in the data gained in more naturalistic tasks?

For each observation, please give one or more examples from the database (Data Number).

4.2 Different types of intonational pitch accent

Another way to express information status using intonational pitch accents, which has been observed particularly in Romance languages, is a choice of different types of pitch accent to express different types of focus. The phonetic difference between the two pitch accents is often a difference in the *alignment* of the peak of the pitch movement relative to the stressed syllable of the accented word. For example in European Portuguese contrastively focussed nuclear falls have an earlier peak than information focus nuclear falls (Frota 2000), and in Spanish, contrastively focussed pre-nuclear rising accents have an earlier peak than their information focus counterparts (Face 2002).

Note also that many languages, both intonation and tone languages, use special tonal morphemes to mark information structural categories. For example Basque has a focal H* accent inserted on a focused word (Gussenhoven 2004).

Finally, in some languages a special intonation contour is associated with certain types of topic (for example, a special fall-rise accent is used in English on a contrastive topic; see Jackendoff 1972, Büring 1997).

Question:

Are you aware of any information structural distinctions expressed by what seems to be 'a pitch accent with a different shape', or a 'special' pitch accent of some kind? In what ways are the 'special' accents different from 'normal' accents? In which contexts do they occur?

For different pitch accent types to express narrow and/or contrastive focus:

- Animal Game; Birthday Party; Properties. Look for use of a different pitch accent on contrastively focussed words.
- evidence of use of a different pitch accent on focussed words? Are there differences between contrastive focus and information focus? Is the special pitch accent used only with canonical word order (when there is no syntactic movement) or is the special pitch accent used *as well as* a change in word order to express focus? Does any prosodic strategy apply in addition to morphological information structural marking?

For different pitch accent types to mark a topic:

Is there any evidence of a different pitch accent type used on some or all types of topic?

- Visibility; Changes; Anima; Focus Cards. Does a 'topic' pitch accent occur with given information and/or information introduced via a context question?
- Surprises; Who does what? Does a 'topic' pitch accent occur on contrastive topics?
- Groups; Indirect; Connections. Does a 'topic' pitch accent occur on not afore mentioned but inferred information (partial topics, implicational topics, bridging topics)?

Near-naturalistic discourse

— Drama; Fairy Tale; Guiding; Map Task; Path Descriptions; Tell a Story. Do you see any of the generalizations from the controlled tasks above in the data gained in more naturalistic tasks?

For each observation, please give one or more examples from the database (Data Number).

4.3 Variation in the pitch range of pitch accents/lexical tones

All pitch movements are produced within a certain pitch range (the F0 excursion from the lowest point of the pitch movement to its highest point). This is true in languages of all prosodic types, so some of these generalizations may apply in tone or lexical pitch accent languages as well as intonation languages. In many languages focus can be expressed by increasing the pitch range of a particular pitch accent, so that it starts at a lower pitch or reaches a higher pitch or both (pitch range expansion).

Decreased pitch range (pitch range compression) has been observed as a way of expressing information structure also. This is often hard to distinguish from 'de-accenting' since it is not easy to decide whether a very small pitch movement should be interpreted as a compressed pitch accent or as just residual F0 variation associated with the lexical stress of a word. Linguistic use of F0 compression is likely to be localized in particular parts of the sentence, rather than extending across a whole utterance. F0 expansion and compression may be used in combination to express different information structure in different parts of a sentence. For a summary of discussion about use of pitch range see Ladd (1996).

Question:

Are you aware of the use of F0 expansion or F0 compression in information structure contexts? What sorts of contexts are marked in this way? Are expansion and compression used in combination or alone?

For expansion/compression of pitch range on/after a focus:

- Animal Game; Birthday Party; Eventives; Properties. Look for expansion of pitch range on a focussed word, and compression of pitch range on words which follow the focus or which are themselves given (repeated from a previous picture in the sequence).
- of a different pitch accent on focussed words? Are there differences between contrastive focus and information focus? Are changes in pitch range used only with canonical word order (when there is no syntactic movement) or are pitch range changes used *as well as* a change in word order to express focus? Does any prosodic strategy apply in addition to morphological information structural marking?

Near-naturalistic discourse

— Drama; Fairy Tale; Guiding; Map task; Path descriptions; Tell a Story. Do you see any of the generalizations from the controlled tasks above in the data gained in naturalistic tasks?

For each observation, please give one or more examples from the database (Data Number).

4.4 Changes in prosodic phrasing

Changes to prosodic phrasing have been observed in many languages as a reflex of information structure, in tone and lexical pitch accent languages as well as in

intonation languages (Yip 2002). Both insertion and deletion of phrase boundaries are observed as a reflex of focus: for example, in Chichewa a phrase boundary is inserted directly after a focused word (Kanerva 1990) whereas in Japanese a phrase boundary following a focused word is deleted (Pierrehumbert and Beckman 1988). In a similar way, topicalisation is often obligatorily accompanied by insertion of a higher level boundary (usually thought to be at the Intonational Phrase level).

Insertion of a boundary in intonation languages will often be marked by a 'phrase tone' (such as a H- rising tone), or by a reset of global pitch range so that the declination line of the peaks of successive pitch accents is re-set up to a higher level than the last pitch peak in the preceding phrase. Other cues to a phrase boundary include lengthening of the stressed syllable of the phrase-final word and 'final lowering' of the final pitch accent in a phrase (so that the last pitch peak in the phrase is at a much lower height than would be expected from the effects of declination alone). Phrase boundaries are sometimes accompanied by an audible pause between phrases, but not always, and pauses are rarely the most reliable cue to phrasing, and may also occur due to speaker hesitation or disfluency.

Question:

Are you aware of changes in phrasing in information structure contexts? What sorts of contexts are marked in this way? Are phrase boundaries inserted or deleted? What sorts of cues occur at the edge(s) of a prosodic phrase in the target language?

For changes in prosodic phrasing express narrow and/or contrastive focus:

- Animal Game; Birthday Party; Properties. Look for insertion (or deletion) of a phrase boundary before or after focussed words.

- Anima, Changes; Eventives; Focus Cards; Visibility. Do you see or hear evidence of a change in phrasing before or after focussed words? Are there differences between contrastive focus and information focus? Are phrasing changes used only with canonical word order (when there is no syntactic movement) or are phrasing changes used as well as a change in word order to express focus? Does any prosodic strategy apply in addition to morphological information structural marking?

For changes in prosodic phrasing to mark a topic:

Is there any evidence of a change in phrasing (perhaps marked with a special boundary tone) after some or all types of topic?

- Visibility; Changes; Anima; Focus Cards. Does a change in phrasing occur with given information and/or information introduced via a context question?
- Surprises; Who does what? Does a change in phrasing occur after contrastive topics?
- Groups; Indirect; Connections. Does a change in phrasing occur after notafore-mentioned but inferred information (partial topics, implicational topics, bridging topics)?

Near-naturalistic discourse:

— Drama; Fairy Tale; Guiding; Map Task; Path Descriptions; Tell a Story. Do you see any of the generalizations from the controlled tasks above in the data gained in naturalistic tasks?

For each observation, please give one or more examples from the database (Data Number).

Chapter 5 247

5 Summary: Information structure

For each information structural concept below:

Information status

Given information

New information

Focus

New information focus

Contrastive focus

Topic

Aboutness/Familiarity topic

Contrastive topic

Inferrable topic (implicational topic, partial topic, bridging topic)

- (a) make a list of the strategies available to encode each concept in the object language;
- (b) describe any interaction between the available strategies (e.g. do certain word orders occur with certain pitch accents, or does choice of voice imply choice of word order?);
- (c) identify the information structural difference between the available strategies.

This survey is restricted to observations that have already been gathered from previously studied languages. Are there any *other* factors (such as degree of activation, or salience/predictability of a referent, etc.) that appear to play a role in the choice of information structure in your data?

Chapter 6. Performance of Experimental Tasks in the Field

This Chapter contains practical information concerning the performance of the experimental tasks of Chapter 4 in field sessions. Section 1 outlines the general principles that have been used for the design of the field sessions, section 2 provides a form for the documentation of the field sessions, and section 3 a form for the informant's agreement. The exact structure of the field sessions is provided by the project in separate manuals, the "Field session manuals".

1 Field sessions

The experimental tasks presented in Chapter 4 are performed in four field sessions, distributed according to the tables "distribution in field sessions" that accompany each experimental task. The exact structure of the field sessions is described in special documents, the "Field session manuals" that contain the procedure and the instructions for each task in the order they have to be performed in the field.

The following general principles have been taken into account for the design of the field sessions:

• ACQUAINTANCE WITH THE TASKS: In general, tasks are given in an order from simple to complex. At the beginning of the session, consultants are involved in solving simple tasks and they are introduced step-by-step to the most complex ones. The highest level of complexity may be reached at the end of the first quarter of the session. From this point on, easier and difficult parts of the elicitation program are used interchangeably.

- REPLICATION EFFECTS: The gained data may contain strong replication
 effects, if the informant repeatedly receives tasks of the same kind. In the
 prosodic realization, this can result in the elicitation of list intonation. In
 order to accommodate this counter-effect in the field session, the type of
 tasks is constantly changed. In the field sessions, the tasks of the different
 experimental tasks are used as fillers to each other.
- ACROSS-TASK-REFERENCE EFFECTS: Informants may build a discourse background across different tasks and refer to that within tasks that are not related for the purpose of the investigator. For example, a picture introducing a man that was used in another task could be described as "again another man...". These effects are avoided through the appropriate ordering of the tasks.

It is better to translate and record the questions before the session. The informants can hear the questions from a recorder or a personal computer. The spontaneous translation of the questions during the session will introduce additional variance to the elicited data.

Chapter 6 251

2 Field Session Metadata

Recording session

Researcher	
Language	
Session no.	
Date	
Address	
Country	
Instructor	
Informant 1	
Informant 2	
Description (what did	
you record exactly	
during this session?)	
Technical problems	
Comments	

Instructor	
Name	
Anonymized	yes / no
Ethnic group	
Date of birth	
Age	
Sex	male / female
Education	
Occupation	
Address	
Born/raised in	
Also lived in	
Mother tongue	
Primary language	
(if not mother tongue)	
Other languages	
spoken	
Language of mother	
Language of father	
Language of spouse	

Chapter 6 253

Informant 1 Name Anonymized yes / no Ethnic group Date of birth Age male / female Sex Education Occupation Address Born/raised in Also lived in Mother tongue Primary language (if not mother tongue) Other languages spoken Language of mother Language of father Language of spouse

Informant 2	
Name	
Anonymized	yes / no
Ethnic group	
Date of birth	
Age	
Sex	male / female
Education	
Occupation	
Address	
Born/raised in	
Also lived in	
Mother tongue	
Primary language	
(if not mother tongue)	
Other languages	
spoken	
Language of mother	
Language of father	
Language of spouse	

Chapter 6 255

3 Informants' Agreement

Informants that have participated in the experimental tasks are requested to fill

out the attached form:
Interview agreement
Name:
Surname:
I agree that the data resulting from the interview will be used for scientific research and made public via internet.
research and made paone via memet.
Signature

- Aissen, J. 1997. On the syntax of obviation. Language 73(4): 705-750.
- Aissen, J. 1999. Markedness and subject choice in optimality theory. *Natural Language and Linguistic Theory* 17(4): 673-711.
- Anderson, Anne H., Bader, Miles, Bard, Ellen G., Boyle, Elizabeth, Doherty, Gwyneth, Carrod, Simon, Isard, Stephen, Kowtko, Jacqlene, MeAllister, Jan, Miller, Jim, Sotillo, Catherine, Thompson, Henry, and Weinert, Regina. 1991. The HCRC Map Task Corpus. Language and Speech 34:351-366.
- Arnold, Jennifer, Thomas Wasow, Anthony Losongco, and Ryan Ginstrom. 2000. Heaviness vs. newness: the effects of structural complexity and discourse status on constituent ordering. *Language* 76. 28-55.
- Bickel, Bickel, Bernard Comrie, and Martin Haspelmath. 2004. *Leipzig Glossing Rules*. Ms., University of Leipzig.
- Bickel, Bickel and Joanna Nichols. 2002. Autotypologizing databases and their use in field work. *Proc. Int. LREC Workshop on Resources and Tools in Field Linguistics*.
- Bouquiaux, Luc, and Thomas, Jacqueline M. C. 1987. Enquete et description des langues à tradition oral: L'enquete de terrain et l'analyse grammaticale. vol. 1. Paris : SELAF.
- Brown, Dunstan, Greville Corbett, Carole Tiberius, and Julia Barron. 2006. *The Surrey Database of Agreement*. Online database, Univ. of Surrey.
- Büring, Daniel. 1997. *The Meaning of Topic and Focus The 59th Street Bridge Accent*. London: Routledge.

- Büring, Daniel. 2003. On D-trees, beans, and B-accents. *Linguistics and Philosophy* 26: 511–545.
- Chafe, Wallace. 1976. Givenness, contrastiveness, definiteness, subjects, topics, and point of view. In *Subject and Topic*, ed. Charles N. Li, 25-55. New York: Academic Press.
- Chafe, Wallace. 1980 (ed.). *The Pear Stories: Cognitive, Cultural, and Linguistic Aspects of Narrative Production*. Norwood, New Jersey: Ablex.
- Clark, Herbert H. and Susan E. Haviland. 1977. Comprehension and the givennew contrast". In *Discourse Production and Comprehension*, ed. R.O. Freedle, 1-40. Hillsdale, NJ: Erlbaum.
- Comrie, Bernard, and Norval Smith. 1977. Lingua Descriptive Studies: Questionnaire. *Lingua* 42, 1-72.
- Corbett, Greville, Matthew Baerman, Dunstan Brown, Andrew Hippisley. 2006. Extended Deponency: The Right Morphology in the Wrong Place. Online database, Univ. of Surrey.
- Dahl, Östen 2000 (ed.). *Tense and Aspect in the Languages of Europe*. Berlin New York: Mouton de Gruyter.
- Dik, Simon. 1981. On the typology of focus phenomena. In *Perspectives on Functional Grammar*., eds. Teun Hoekstra, Harry van der Hulst and Michael Moortgat. Dordrecht: Foris.
- Dik, Simon. 1997. *The theory of Functional Grammar I. The structure of the clause*. Vol. 1: Functional grammar Series 20. Berlin: Mouton De Gruyter.
- Dipper, Stefanie, Michael Götze, Manfred Stede, and Tillmann Wegst. 2004. ANNIS. A linguistic database For exploring information structure. In *Interdisciplinary Studies on Information Structure (ISIS), Working Papers of the SFB 632*. Universitätsverlag Potsdam, Potsdam, 245-279
- Drubig, Bernhard H. 2003. Toward a typology of focus and focus constructions. *Linguistics* 41.1 1-50.

Drubig, H.B., and Schaffar, Wolfram. 2001. Focus constructions. In *Language typology and language universals: an international handbook.*, eds. M. Haspelmath, E. König, H. E. Wiegand and H. Steger, 1079-1104. Berlin: Mouton de Gruyter.

- Face, Tim. 2002. *Intonational marking of contrastive focus in Madrid Spanish*: Lincom Europa.
- Féry, Caroline, and Vieri Samek-Lodovici. 2006. Focus projection and prosodic prominence in nested foci. *Language* 82 (1): 131–150.
- Frota, Sonia. 2000. *Prosody and focus in European Portuguese: phonological phrasing and intonation*. New York: Garland.
- Frey, Werner 2000. Über die syntaktische Position der Satztopiks im Deutschen. In *Issues on Topics. ZAS Papers in Linguistics* 20, ed. K. Schwabe et al., 137-172.
- Givón, Talmy. 1983. *Topic continuity in discourse*. *A quantitative cross-language study*. Vol. 3: Typological studies in language. Amsterdam /Philadelphia: Benjamins.
- Gundel, Jeanette K. 1988. Universals of topic-comment structure. In *Studies in Syntactic Typology*, eds. M. Hammond, E. A. Moravcsik and J. R. Wirth, 209-239. Amsterdam: Benjamins.
- Gussenhoven, C. 2004. *The Phonology of Tone and Intonation: Research Surveys in Linguistics*. Cambridge: CUP.
- Hawkins, John A. 1994. *A Performance Theory of Order and Constituency*. Cambridge: Cambridge University Press.
- Jackendoff, Ray. 1972. Semantic Interpretation in Generative Grammar. Cambridge, MA: MIT Press.
- Jacobs, Joachim. 2001. The dimensions of topic-comment. *Linguistics* 39-4. 641–681.

- Kanerva, Jonni M. 1990. Focusing on phonological phrases in Chichewa. In *The Phonology-Syntax Connection*, eds. Sharon Inkelas and D. Zec. Chicago: UCP.
- Keenan, Edward (1985), "Passive in the World's Languages". In: Shopen, Timothy (ed.), Language Typology and Syntactic Description: Clause Structure. Cambridge: Cambridge University Press
- Keller, Frank, and Theodora Alexopoulou 2001. Phonology competes with syntax: Experimental evidence for the interaction of word order and accent placement in the realization of information structure. *Cognition* 79:3, 301-372.
- Kiss, Katalin. 1998. Identificational focus versus informational focus. *Language* 74:245.
- Klein, Wolfgang. 1991. Raumausdrücke. Linguistische Berichte, 132:77-114.
- König, Ekkehard, Volker Gast, Daniel Hole, Peter Siemund, and Stephan Töpper. 2006. *Typological Database of Intensifiers and Reflexives*. Online Database, Freie Universität Berlin.
- König, Ekkehard (with Dik Bakker, Östen Dahl, Martin Haspelmath, Maria Koptjevskaja-Tamm, Christian Lehmann, Anna Siewierska). 1993. *EUROTYP Guidelines*. European Science Foundation Programme in Language Typology.
- Krifka, Manfred 1999. Additive particles under stress. *Proceedings of SALT* 8. Cornell, CLC Publications 1999, 111-128.
- Kuno, Susumu 1972. Functional sentence perspective: A case study from Japanese and English. *Linguistic Inquiry* 3, 269-336.
- Ladd, D. Robert. 1996. *Intonational Phonology*. Cambridge: Cambridge University Press.
- Lambrecht, Knud. 1988a. There was a farmer had a dog: Syntactic amalgams revisited. / 14:319-339. *Berkeley Linguistics Studies* 14:319-339.

Lambrecht, Knud. 1988b. Presentational cleft constructions in spoken French. In *Clause combining in grammar and discourse.*, eds. John Haiman and Sandra A. Thompson, 135-179. Amsterdam, Philadelphia: John Benjamins.

- Lambrecht, Knud. 1994. Information Structure and Sentence Form: Topic, Focus, and the Mental Representations of Discourse Referents. Cambridge: Cambridge Univ. Press.
- Lambrecht, Knud. 2001. A framework for the analysis of cleft constructions. *Linguistics* 39–3, 463–516.
- Li, Charles N., and Thompson, Sandra A. 1976. Subject and topic: A new typology of language. In *Subject and topic*, ed. Charles N. Li, 457-489. New York/San Francisco/London: Academic Press.
- Nespor, M., and Vogel, Irene. 1986. *Prosodic Phonology*. Dordrecht: Foris.
- Newman, Paul, and Martha Ratcliff. 2001. *Linguistic Fieldwork*. Cambridge: Cambridge University Press.
- Nice, Kathy van, and Rainer Dietrich 2003. Task sensitivity of animacy effects: Evidence from German picture descriptions. *Linguistics* 5:825-849.
- Molnar, Valeria. 2002. Contrast from a contrastive perspective. In *Information structure in a cross-linguistic perspective.*, eds. Hilde Hasselgard, Stig Johansson, Bergljot Behrens and Catherine Fabricius-Hansen, 147-161. Amsterdam/New York: Rodopi.
- Pierrehumbert, Janet. 1980. *The Phonology and Phonetics of English Intonation*. Cambridge, MA: MIT Press.
- Pierrehumbert, Janet, and Beckman, Mary. 1988. *Japanese Tone Structure*. Cambridge, MA: MIT Press.
- Prat-Sala, Mercè; and Branigan, Holly P. (2000). Discourse constraints on syntactic processing in language production: A cross-linguistic study in English and Spanish. *Journal of Memory and Language* 42(2), 168-182.

- Prince, Ellen F. 1981. Toward a taxonomy of given-new information. In *Radical Pragmatics*, ed. P. Cole, 223-256. New York: Academic Press.
- Reinhart, Tanya. 1981. Pragmatics and Linguistics: An Analysis of Sentence Topics. *Philosophica* 27:53-94.
- Rizzi, Luigi. 1997. The fine structure of the left periphery. In *Elements of Grammar: Handbook in Generative Syntax*, ed. L. Haegeman, 281-337. Dordrecht: Kluwer.
- Roberts, Craige. 1996. Information structure in discourse: Towards an integrated formal theory of pragmatics. In *OSU Working Papers in Linguistics 49:*Papers in Semantics, J.H. Yoon and Andreas Kathol (eds.), 91–136.
- Rooth, Mats. 1985. Association with Focus. Ph.D. dissertation, University of Massachusetts.
- Rooth, Mats. 1992. A theory of focus interpretation. *Natural Language Semantics* 1, 75-116.
- Sasse, Hans Jurgen. 1987. The Thetic/Categorical distinction revisited. *Journal of Linguistics* 25:511-580.
- Sasse, Hans Jurgen. 1995. 'Theticity' and VS order: a case study. In *Verb-subject order and theticity in European languages* (Sprachtypologie und Universalienforschung 48), eds. Yaron Matras and Hans-Jurgen Sasse, 3-31.
- Schmidt, Thomas. 2004. Transcribing and annotating spoken language with EXMARaLDA. In *Proceedings of the LREC-Workshop on XML Based Richly Annotated Corpora, Lisbon 2004*. ELRA, Paris.
- Schwarzschild, Roger. 1999. Givenness, AvoidF and other constraints on the placement of accent. *Natural Language Semantics* 7, 141-177.
- Selkirk, Elisabeth O. 1995. Sentence prosody: Intonation, stress and phrasing. In *Handbook of Phonological Theory*, ed. John Goldsmith, 550–569. Cambridge, MA: Blackwell.

Siewierska, Anna (1984), *The Passive: A Comparative Linguistic Analysis*. London: Croom Helm.

- Steedman, Mark. 2000. Information structure and the syntax-phonology interface. *Linguistic Inquiry* 31, 649–689.
- Swerts, Marc, Krahmer, Emiel, and Avesani, Cinzia. 2002. Prosodic marking of information status in Dutch and Italian: a comparative analysis. Journal of Phonetics 30:629.
- Tomlin, Russell S. 1997. Focal attention, voice and word order: an experimental, cross-linguistic study. In *Word Order in Discourse*, ed. P. Downing & M. Noonan, 517-554. Amsterdam: Benjamins.
- Van Valin, Robert D. Jr. 1999. A typology of the interaction of focus structure and syntax. *Typology and the Theory of Language: From Description to Explanation*. eds. E. Raxilina and J. Testelec. Moscow.
- Ward, Gregory, and Betty Birner. 2004. Information structure and non-canonical syntax. In *The Handbook of Pragmatics*, ed. L. Horn & G. Ward, 153-174. Malden, Mass.: Blackwell.

Gisbert Fanselow Institut für Linguistik Universität Potsdam Postfach 601553 14415 Potsdam Germany gisbert.fanselow@gmail.com

Caroline Féry
Institut für Linguistik
Universität Potsdam
Postfach 601553
14415 Potsdam
Germany
caroline.fery@gmail.com

Ines Fiedler
SFB 632 "Informationsstruktur"
Humboldt-Universität zu Berlin
Unter den Linden 6
Sitz: Mohrenstr. 40-41
D-10099 Berlin
Germany
Ines.Fiedler@staff.hu-berlin.de

Sam Hellmuth
Universität Potsdam
SFB 632 "Informationsstruktur"
Postfach 601553
14415 Potsdam
Germany
sam.hellmuth@rz.uni-potsdam.de

Manfred Krifka
Institut für deutsche Sprache und
Linguistik
Humboldt-Universität zu Berlin
D-10099 Berlin
Germany
krifka@rz.hu-berlin.de

Anne Schwarz
SFB 632 "Informationsstruktur"
Humboldt-Universität zu Berlin
Unter den Linden 6
Sitz: Mohrenstr. 40-41
D-10099 Berlin
Germany
anne.schwarz@rz.hu-berlin.de

Stavros Skopeteas Universität Potsdam SFB 632 "Informationsstruktur" Postfach 601553 14415 Potsdam Germany stavros.skopeteas@rz.uni-potsdam.de

Ruben Stoel
Fataluku language project
Universiteit Leiden
PO Box 9515
2300 RA Leiden
The Netherlands
r.b.stoel@let.leidenuniv.nl